# CALIFORNIA REGIONAL WATER QUALITY CONTROL BOARD SAN DIEGO REGION

2375 Northside Drive. Suite 100, San Diego, CA 92108 (619) 516-1990 • Fax (619) 516-1994 http://www.waterboards.ca.gov/sandiego/

> ORDER NO. R9-2019-0167 NPDES NO. CA0109347

# WASTE DISCHARGE REQUIREMENTS FOR THE MARINE CORPS BASE, CAMP PENDLETON SOUTHERN REGIONAL TERTIARY TREATMENT PLANT AND ADVANCED WATER TREATMENT PLANT AT HAYBARN CANYON DISCHARGE TO THE PACIFIC OCEAN THROUGH THE OCEANSIDE OCEAN OUTFALL

The following Discharger is subject to waste discharge requirements (WDRs) set forth in this Order:

# **Table 1. Discharger Information**

Discharger	Marine Corps Base, Camp Pendleton	
Name of Facility	Southern Regional Tertiary Treatment Plant and Advanced Water Treatment Plant at Haybarn Canyon	
Encility Address	Southern Regional Tertiary Treatment Plant (SRTTP)	Building 200831 Camp Pendleton, CA 92055 San Diego County
Facility Address	Advanced Water Treatment Plant at Haybarn Canyon (AWT)	Building 2470B1 Camp Pendleton, CA 92055 San Diego County

# **Table 2. Discharge Location**

Discharge	Effluent Description	Discharge Point	Discharge Point	Receiving
Point		Latitude (North)	Longitude (West)	Water
001	Secondary-treated wastewater and waste brine	33° 09' 46" N	117º 23' 29" W	Pacific Ocean

### **Table 3. Administrative Information**

This Order was adopted on:	February 12, 2020
This Order shall become effective on:	April 1, 2020
This Order shall expire on:	March 31, 2025
The Discharger shall file a Report of Waste Discharge (ROWD) as an application for reissuance of WDRs in accordance with title 23, California Code of Regulations (CCR), and an application for reissuance of a National Pollutant Discharge Elimination System (NPDES) permit no later than:	180 days prior to the Order expiration date
The U.S. Environmental Protection Agency (USEPA) and the California Regional Water Quality Control Board, San Diego Region have classified this discharge as follows:	Major

I, David W. Gibson, Executive Officer, do hereby certify that this Order with all attachments is a full, true, and correct copy of the Order adopted by the California Regional Water Quality Control Board, San Diego Region, on the date indicated above.

David W. Gibson, Executive Officer

### **CONTENTS**

I.	Facility Information	3
II.	Findings	
III.	Discharge Prohibitions	
IV.	Effluent Limitations and Discharge Specifications	4
	A. Effluent Limitations and Performance Goals – Discharge Point No. 001	4
	Effluent Limitations – Discharge Point No. 001	4
	2. Performance Goals	6
	B. Land Discharge Specifications – Not Applicable	
	C. Recycling Specifications – Not Applicable	
V.	Receiving Water Limitations	
	A. Surface Water Limitation	
	B. Groundwater Limitations – Not Applicable	
VI.	Provisions	
	A. Standard Provisions	
	B. Monitoring and Reporting Program (MRP) Requirements	
	C. Special Provisions	
	1. Reopener Provisions	
	2. Special Studies, Technical Reports and Additional Monitoring Requirements	
	Best Management Practices and Pollution Prevention	
	4. Construction, Operation and Maintenance Specifications	
	Special Provisions for Wastewater Facilities	
	6. Other Special Provisions – Not Applicable	
\ /II	7. Compliance Schedules – Not Applicable	
VII.	Compliance Determination	24
	TABLES	
Tab	le 1. Discharger Information	1
	le 2. Discharge Location	
	le 3. Administrative Information	
	le 4. Effluent Limitations at Monitoring Location EFF-001 <sup>1</sup>	
Tab	le 5. SRTTP Effluent Limitations at Monitoring Location EFF-002 <sup>1</sup>	6
	le 6. AWT Effluent Limitations at Monitoring Location EFF-003 <sup>1</sup>	
	le 7. Performance Goals at Monitoring Location EFF-001 <sup>1</sup>	
	ATTACHMENTS	
Atta	chment A – Abreviations and Definitions	A-1
Atta	ichment B – Maps	B-1
	chment C – Flow Schematics	
	schment D – Standard Provisions	
	schment E – Monitoring and Reporting Program	
	schment F – Fact Sheet	
	schment G – Discharge Prohibitions contained in the Ocean Plan and Basin Plan	
Atta	chment H – Sanitary Sewer System Requirements	H-1

### I. FACILITY INFORMATION

Information describing the Southern Regional Tertiary Treatment Plant (SRTTP); the Advanced Water Treatment Plant at Haybarn Canyon (AWT); and the associated sanitary sewer system, pump stations, and land outfalls (collectively referred to as the Facilities) is summarized in Table 1 and in sections I and II of the Fact Sheet (Attachment F). Section I of the Fact Sheet also includes information regarding the Marine Corps Base, Camp Pendleton (Discharger) permit application.

### II. FINDINGS

The California Regional Water Quality Control Board, San Diego Region (San Diego Water Board), finds:

- A. Legal Authorities. This Order serves as WDRs pursuant to article 4, chapter 4, division 7 of the California Water Code (Water Code) (commencing with section 13260). This Order is also issued pursuant to section 402 of the federal Clean Water Act (CWA) and implementing regulations adopted by the USEPA and chapter 5.5, division 7 of the Water Code (commencing with section 13370). This Order shall serve as an NPDES permit authorizing the Discharger to discharge into waters of the United States at the discharge location described in Table 2 subject to the WDRs in this Order.
- B. Background and Rationale for Requirements. The San Diego Water Board developed the requirements in this Order based on information submitted as part of the application, through monitoring and reporting programs, and other available information. The Fact Sheet (Attachment F), which contains background information and rationale for the requirements in this Order, is hereby incorporated into and constitutes Findings for this Order. Attachments A through E, G, and H are also incorporated into this Order.
- C. Provisions and Requirements Implementing State Law. The provisions/requirements in subsections IV.B, IV.C, and V.B are included to implement State law only. These provisions/requirements are not required or authorized under the federal CWA; consequently, violations of these provisions/requirements are not subject to the enforcement remedies that are available for NPDES violations.
- D. Executive Officer Delegation of Authority. The San Diego Water Board by prior resolution has delegated all matters that may legally be delegated to its Executive Officer to act on its behalf pursuant to Water Code section 13223. Therefore, the Executive Officer is authorized to act on the San Diego Water Board's behalf on any matter within this Order, unless such delegation is unlawful under Water Code section 13223 or this Order explicitly states otherwise.
- **E. Notification of Interested Parties.** The San Diego Water Board has notified the Discharger and interested agencies and persons of its intent to prescribe WDRs for the discharge and has provided them with an opportunity to submit their written comments and recommendations. The San Diego Water Board has also provided an opportunity for the Discharger and interested agencies and persons to submit oral comments and recommendations at a public hearing. Details of the notification are provided in the Fact Sheet (Attachment F).
- **F.** Consideration of Public Comment. The San Diego Water Board, in a public meeting, heard and considered all comments pertaining to the discharge. Details of the Public Hearing are provided in the Fact Sheet.

THEREFORE, IT IS HEREBY ORDERED, that this Order supersedes Order No. R9-2013-0112 except for enforcement purposes, and, in order to meet the provisions contained in division 7 of the Water Code (commencing with section 13000) and regulations adopted thereunder, and the provisions of the CWA and regulations and guidelines adopted thereunder, the Discharger shall comply with the requirements in this Order. The Discharger is hereby authorized to discharge subject to WDRs in this Order at the discharge location described in Table 2 to the Pacific Ocean off the coast of San Diego County. This action in no way prevents the San Diego Water Board from taking enforcement action for past violations of Order No. R9-2013-0112.

### **III. DISCHARGE PROHIBITIONS**

- A. The discharge of waste from the SRTTP not treated by a secondary treatment process and/or not in compliance with the effluent limitations specified in section IV.A of this Order, and/or to a location other than Discharge Point No. 001, unless specifically regulated by this Order or separate WDRs, is prohibited.
- **B.** The discharge of waste from the AWT not in compliance with the effluent limitations specified in section IV.A of this Order, and/or to a location other than Discharge Point No. 001, unless specifically regulated by this Order or separate WDRs, is prohibited.
- **C.** The Discharger must comply with any applicable Discharge Prohibitions contained in the *Water Quality Control Plan for Ocean Waters of California, California Ocean Plan* (Ocean Plan), incorporated into this Order as if fully set forth herein and summarized in Attachment G, as a condition of this Order.
- **D.** The Discharger must comply with any applicable Discharge Prohibitions contained in chapter 4 of the *Water Quality Control Plan for the San Diego Basin* (Basin Plan), incorporated into this Order as if fully set forth herein and summarized in Attachment G, as a condition of this Order.

### IV. EFFLUENT LIMITATIONS AND DISCHARGE SPECIFICATIONS

### A. Effluent Limitations and Performance Goals

### 1. Effluent Limitations

a. The Discharger shall maintain compliance with the following effluent limitations for the combined effluent from the SRTTP and the AWT at Discharge Point No. 001, with compliance measured at Monitoring Location EFF-001, as described in the Monitoring and Reporting Program (MRP, Attachment E):

Table 4. Effluent Limitations at Monitoring Location EFF-001<sup>1</sup>

		Water Quality-Based Effluent Limitations <sup>2,3</sup>			
Parameter	Unit	Six-Month Average Median Monthly		Maximum Daily	Instantaneous Maximum
Flow	million gallons per day (MGD)		3.6		
Effluent Limitations Based on Objectives for Protection of Marine Aquatic Life					.ife
Chronic Toxicity (Test of Significant Toxicity) <sup>4,5</sup>	"Pass"/"Fail"			"Pass"	

		Water	Quality-Base	d Effluent Lim	itations <sup>2,3</sup>
Parameter	Unit	Six-Month Median	Average Monthly	Maximum Daily	Instantaneous Maximum
Total Chlorine Residual	microgram per liter (µg/L)	1.76E+02		7.04E+02	5.28E+03
Total Chionne Nesidual	pounds per day (lbs/day)	5.28E+00		2.11E+01	1.59E+02
Effluent Limitations B	ased on Objective	es for Protecti	ion of Human	Health - Carc	inogens
Aldrin	μg/L		1.94E-03		
Aldrin	lbs/day		5.81E-05		
Damillium Tatal Danayanahla	μg/L		2.90E+00		
Beryllium, Total Recoverable	lbs/day		8.72E-02		
Dialdrin	μg/L		3.52E-03		
Dieldrin	lbs/day		1.06E-04		
I I A I- I	μg/L		4.40E-03		
Heptachlor	lbs/day		1.32E-04		
Hantacklan English	μg/L		1.76E-03		
Heptachlor Epoxide	lbs/day		5.28E-05		
Have blanch and a	μg/L		1.85E-02		
Hexachlorobenzene	lbs/day		5.55E-04		
Polynuclear Aromatic	μg/L		7.74E-01		
Hydrocarbons (PAHs)	lbs/day		2.33E-02		
Polychlorinated Biphenyls	μg/L		1.67E-03		
(PCBs)	lbs/day		5.02E-05		
TCDD equivalents	μg/L		3.43E-07		
TCDD equivalents	lbs/day		1.03E-08		
Tayanhana	μg/L		1.85E-02		
Toxaphene	lbs/day		5.55E-04		

<sup>&</sup>lt;sup>1</sup> See Attachment A for definitions of abbreviations and a glossary of common terms used in this Order.

 The Discharger shall maintain compliance with the following effluent limitations for the SRTTP, with compliance measured at Monitoring Location EFF-002, as described in the MRP (Attachment E):

<sup>&</sup>lt;sup>2</sup> Scientific "E" notation is used to express certain values. In scientific "E" notation, the number following the "E" indicates that position of the decimal point in the value. Negative numbers after the "E" indicate that the value is less than 1, and positive numbers after the "E" indicate that the value is greater than 1. In this notation a value of 6.1 E-02 represents 6.1 x 10<sup>-2</sup> or 0.061, 6.1E+02 represents 6.1 x 10<sup>2</sup> or 610, and 6.1E+00 represents 6.1 x 10<sup>0</sup> or 6.1.

<sup>&</sup>lt;sup>3</sup> The mass emission rate (MER) limitation, in lbs/day, was calculated based on the following equation: MER (lbs/day) = 8.34 x Q x C, where Q is the permitted flow for the Facilities (3.6 MGD) and C is the concentration (mg/L).

<sup>&</sup>lt;sup>4</sup> As specified in section VII.L of this Order and section III.C of the MRP (Attachment E).

The chronic toxicity effluent limitation is protective of both the numeric acute and chronic toxicity Ocean Plan water quality objectives. The effluent limitation will be implemented using Short-term Methods for Estimating the Chronic Toxicity of Effluents and Receiving Waters to West Coast Marine and Estuarine Organisms (EPA/600/R-95/136, 1995); current USEPA guidance in the National Pollutant Discharge Elimination System Test of Significant Toxicity Implementation Document (EPA 833-R-10-003, June 2010) (https://www3.epa.gov/npdes/pubs/wet\_final\_tst\_implementation2010.pdf); and USEPA Regions 8, 9, and 10, Toxicity Training Tool (January 2010).

Table 5. SRTTP Effluent Limitations at Monitoring Location EFF-002<sup>1</sup>

			Efflue	ent Limitations <sup>2</sup>	
Parameter	Unit	Average Monthly	Average Weekly	Instantaneous Minimum	Instantaneous Maximum
Biochemical Oxygen Demand	milligram per liter (mg/L)	30	45		
(5-day @ 20 °C) (BOD₅)	lbs/day	901	1,351		
	% Removal	≥85			
T-1-1 0 1-1 0-1	mg/L	30	45		
Total Suspended Solids (TSS)	lbs/day	901	1,351		
(100)	% Removal	≥85			
Oil and Grease	mg/L	25	40		75
Oil and Grease	lbs/day	751	1,201		2,252
Settleable Solids	milliliter per liter (ml/L)	1.0	1.5		3.0
Turbidity	nephelometric turbidity unit (NTU)	75	100		225
рН	standard unit			6.0	9.0

See Attachment A for definitions of abbreviations and a glossary of common terms used in this Order.

c. The Discharger shall maintain compliance with the following effluent limitations for the AWT, with compliance measured at Monitoring Location EFF-003, as described in the MRP (Attachment E):

Table 6. AWT Effluent Limitations at Monitoring Location EFF-003<sup>1</sup>

		Effluent Limitations <sup>2</sup>					
Parameter	Unit	Average Monthly	Average Weekly	Instantaneous Maximum	Instantaneous Maximum		
TSS	mg/L	60					
133	lbs/day	866					
Oil and Grease	mg/L	25	40		75		
Oil and Grease	lbs/day	361	557		1,082		
Settleable Solids	ml/L	1.0	1.5		3.0		
Turbidity	NTU	75	100		225		
рН	standards unit			6.0	9.0		

See Attachment A for definitions of abbreviations and a glossary of common terms used in this Order.

### 2. Performance Goals

Parameters that do not have reasonable potential to cause or contribute to an exceedance of water quality objectives, or for which reasonable potential to cause or contribute to an exceedance of water quality objectives cannot be determined, are referred to as performance goal parameters and are assigned the performance goals listed in Table 7 below. Performance goal parameters shall be monitored at Monitoring Location EFF-001, as described in the MRP (Attachment E). The San Diego Water

The MER limitation, in lbs/day, was calculated based on the following equation: MER (lbs/day) = 8.34 x Q x C, where Q is the permitted flow for the SRTTP (3.6 MGD, assuming no flow from the AWT) and C is the concentration (mg/L).

The MER limitation, in lbs/day, was calculated based on the following equation: MER (lbs/day) = 8.34 x Q x C, where Q is the flow for the AWT (1.73 MGD) and C is the concentration (mg/L).

Board will use the results for informational purposes only, not compliance determinations. The performance goals in Table 7 are not water quality-based effluent limitations (WQBELs) and are not enforceable, as such.

Table 7. Performance Goals at Monitoring Location EFF-001<sup>1</sup>

			Perform	ance Goal <sup>2</sup>	
Parameter	Units	Six-Month Median	Average Monthly	Maximum Daily	Instantaneous Maximum
Performance Goals	Based on Obje	ctives for Pro	tection of Ma	rine Aquatic I	Life
Arsenic, Total Recoverable	μg/L	4.43E+02		2.56E+03	6.78E+03
Cadmium, Total Recoverable	μg/L	8.80E+01		3.52E+02	8.80E+02
Chromium (VI), Total Recoverable <sup>e</sup>	μg/L	1.76E+02		7.04E+02	1.76E+03
Copper, Total Recoverable	μg/L	9.00E+01		8.82E+02	2.47E+03
Lead, Total Recoverable	μg/L	1.76E+02		7.04E+02	1.76E+03
Mercury, Total Recoverable	μg/L	3.48E+00		1.40E+01	3.52E+01
Nickel, Total Recoverable	μg/L	4.40E+02		1.76E+03	4.40E+03
Selenium, Total Recoverable	μg/L	1.32E+03		5.28E+03	1.32E+04
Silver, Total Recoverable	μg/L	4.77E+01		2.32E+02	6.02E+02
Zinc, Total Recoverable	μg/L	1.06E+03		6.34E+03	1.69E+04
Cyanide, Total	μg/L	8.80E+01		3.52E+02	8.80E+02
Ammonia Nitrogen, Total (as N)	μg/L	5.28E+04		2.11E+05	5.28E+05
Phenolic Compounds (non-chlorinated) <sup>1</sup>	μg/L	2.64E+03		1.06E+04	2.64E+04
Chlorinated Phenolics <sup>1</sup>	μg/L	8.80E+01		3.52E+02	8.80E+02
Endosulfan <sup>1</sup>	μg/L	7.92E-01		1.58E+00	2.38E+00
Endrin	μg/L	1.76E-01		3.52E-01	5.28E-01
HCH (BHC) <sup>1</sup>	μg/L	3.52E-01		7.04E-01	1.06E+00
Radioactivity (alpha and beta particles)	picocuries per liter (pCi/L)	Not to exceed limits specified in title 17, division 1,			
Performance Goals Based	d on Objectives f	or Protection	of Human He	alth – Nonca	rcinogens
Acrolein	μg/L		1.94E+04		
Antimony	μg/L		1.06E+05		
Bis(2-chloroethoxy) Methane	μg/L		3.87E+02		
Bis(2-chloroisopropyl) Ether	μg/L		1.06E+05		
Chlorobenzene	μg/L		5.02E+04		
Chromium (III), Total Recoverable <sup>3</sup>	μg/L		1.67E+07		
Di-n-butyl Phthalate	μg/L		3.08E+05		
Dichlorobenzenes <sup>1</sup>	μg/L		4.49E+05		
Diethyl Phthalate	μg/L		2.90E+06		
Dimethyl Phthalate	μg/L		7.22E+07		
4,6-dinitro-2-methylphenol	μg/L		1.94E+04		
2,4-dinitrophenol	μg/L		3.52E+02		
Ethylbenzene	μg/L		3.61E+05		

Perform			Perform	nance Goal <sup>2</sup>		
Parameter	Units	Six-Month Median	Average Monthly	Maximum Daily	Instantaneous Maximum	
Fluoranthene	μg/L		1.32E+03			
Hexachlorocyclopentadiene	μg/L		5.10E+03			
Nitrobenzene	μg/L		4.31E+02			
Thallium, Total Recoverable	μg/L		1.76E+02			
Toluene	μg/L		7.48E+06			
Tributyltin	μg/L		1.23E-01			
1,1,1-trichloroethane	μg/L		4.75E+07			
Performance Goals Bas	ed on Objective	s for Protection	on of Human I	Health – Carc	inogens	
Acrylonitrile	μg/L		8.80E+00			
Benzene	μg/L		5.19E+02			
Benzidine	μg/L		6.07E-03			
Bis(2-chloroethyl) Ether	μg/L		3.96E+00			
Bis(2-ethlyhexyl) Phthalate	μg/L		3.08E+02			
Carbon Tetrachloride	μg/L		7.92E+01			
Chlordane <sup>1</sup>	μg/L		2.02E-03			
Chlorodibromomethane (Dibromochloromethane)	μg/L		7.57E+02			
Chloroform	μg/L		1.14E+04			
Dichlorodiphenyltrichloroethane (DDT) <sup>1</sup>	μg/L		1.50E-02			
1,4-dichlorobenzene	μg/L		1.58E+03			
3,3'-dichlorobenzidine	μg/L		7.13E-01			
1,2-dichloroethane	μg/L		2.46E+03			
1,1-dichloroethylene	μg/L		7.92E+01			
Dichlorobromomethane	μg/L		5.46E+02			
Dichloromethane (Methylene Chloride)	μg/L		3.96E+04			
1,3-dichloropropene (1,3-Dichloropropylenes)	μg/L		7.83E+02			
2,4-dinitrotoluene	μg/L		2.29E+02			
1,2-diphenylhydrazine	μg/L		1.41E+01			
Halomethanes <sup>1</sup>	μg/L		1.14E+04			
Hexachlorobutadiene	μg/L		1.23E+03			
Hexachloroethane	μg/L		2.20E+02			
Isophorone	μg/L		6.42E+04			
N-nitrosodimethylamine	μg/L		6.42E+02			
N-nitrosodi-N-propylamine	μg/L		3.34E+01			
N-nitrosodiphenylamine	μg/L		2.20E+02			
1,1,2,2-tetrachloroethane	μg/L		2.02E+02			
Tetrachloroethylene (Tetrachloroethene)	μg/L		1.76E+02			
Trichloroethylene (Trichloroethene)	μg/L		2.38E+03			

		Performance Goal <sup>2</sup>				
Parameter	Units	Six-Month Median	Average Monthly	Maximum Daily	Instantaneous Maximum	
1,1,2-trichloroethane	μg/L		8.27E+02			
2,4,6-trichlorophenol	μg/L		2.55E+01			
Vinyl Chloride	μg/L		3.17E+03			

<sup>&</sup>lt;sup>1</sup> See Attachment A for definitions of abbreviations and a glossary of common terms used in this Order.

- B. Land Discharge Specifications Not Applicable
- C. Recycling Specifications Not Applicable

### V. RECEIVING WATER LIMITATIONS

### A. Surface Water Limitation

The receiving water limitations set forth below for ocean waters are based on water quality objectives contained in the Basin Plan and Ocean Plan and are a required part of this Order. The discharge of waste shall not cause or contribute to violation of these limitations in the Pacific Ocean. Compliance with these limitations shall be determined from samples collected at stations representative of the area outside of the zone of initial dilution (ZID).

### 1. Bacterial Characteristics

- a. Within a zone bounded by the shoreline and a distance of three nautical miles from the shoreline, including all kelp beds, the following bacterial objectives shall be maintained throughout the water column. The ZID for the ocean outfall is excluded.
  - i. Fecal Coliform
    - (a) Thirty-day geometric mean of fecal coliform density not to exceed 200 CFU per 100 milliliters (mL) calculated based on the five most recent samples from each site.
    - (b) Single sample maximum not to exceed 400 CFU per 100 mL.

### ii. Enterococci

- (a) Six-week rolling geometric mean not to exceed 30 CFU per 100 mL, calculated weekly.
- (b) Statistical threshold value (STV) of 110 CFU per 100 mL not to be exceeded by more than 10 percent of samples collected in a calendar month, calculated in a static manner.
- b. The ZID of any wastewater outfall shall be excluded from designation as kelp beds for purposes of bacterial standards. Adventitious assemblages of kelp plants on waste discharge structures (e.g., outfall pipes and diffusers) do not constitute kelp beds for purposes of bacterial standards.
- c. At all areas where shellfish may be harvested for human consumption, as determined by the San Diego Water Board, the median total coliform density (CFU)

<sup>&</sup>lt;sup>2</sup> Scientific "E" notation is used to express certain values. In scientific "E" notation, the number following the "E" indicates that position of the decimal point in the value. Negative numbers after the "E" indicate that the value is less than 1, and positive numbers after the "E" indicate that the value is greater than 1. In this notation a value of 6.1 E-02 represents 6.1 x 10<sup>-2</sup> or 0.061, 6.1E+02 represents 6.1 x 10<sup>0</sup> or 610, and 6.1E+00 represents 6.1 x 10<sup>0</sup> or 6.1.

<sup>&</sup>lt;sup>3</sup> Dischargers may, at their option, apply this performance goal as a total chromium performance goal.

shall not exceed 70 per 100 ml throughout the water column, and not more than 10 percent of the samples shall exceed 230 per 100 ml.

### 2. Physical Characteristics

- a. Floating particulates and grease and oils shall not be visible.
- b. The discharge of waste shall not cause aesthetically undesirable discoloration of the ocean surface.
- c. Natural light shall not be significantly reduced at any point outside the initial dilution zone as a result of the discharge of waste.
- d. The rate of deposition of inert solids and the characteristics of inert solids in the ocean sediments shall not be changed such that benthic communities are degraded.
- e. Trash shall not be present in ocean waters, along shorelines or adjacent areas in amounts that adversely affect beneficial uses or cause nuisance.

### 3. Chemical Characteristics

- a. The dissolved oxygen concentration shall not at any time be depressed more than 10 percent from that which occurs naturally, as the result of the discharge of oxygen demanding waste materials.
- b. The pH shall not be changed at any time more than 0.2 units from that which occurs naturally.
- c. The dissolved sulfide concentration of waters in and near sediments shall not be significantly increased above that present under natural conditions.
- d. The concentration of substances set forth in chapter II, Table 3 of the Ocean Plan, shall not be increased in marine sediments to levels that would degrade indigenous biota.
- e. The concentration of organic materials in marine sediments shall not be increased to levels that would degrade marine life.
- f. Nutrient materials shall not cause objectionable aquatic growths or degrade indigenous biota.

### 4. Biological Characteristics

- a. Marine communities, including vertebrate, invertebrate, and plant species, shall not be degraded.
- b. The natural taste, odor, color of fish, shellfish, or other marine resources used for human consumption shall not be altered.
- c. The concentration of organic materials in fish, shellfish, or other marine resources used for human consumption shall not bioaccumulate to levels that are harmful to human health.

### 5. Radioactivity

Discharge of radioactive waste shall not degrade marine life.

### B. Groundwater Limitations – Not Applicable

### VI. PROVISIONS

### A. Standard Provisions

- 1. **Federal Standard Provisions.** The Discharger shall comply with all Standard Provisions included in Attachment D of this Order.
- 2. **San Diego Water Board Standard Provisions.** The Discharger shall comply with the following provisions. In the event that there is any conflict, duplication, or overlap between provisions specified by this Order, the more stringent provision shall apply.
  - a. The Facilities shall be supervised and operated by persons possessing certificates of appropriate grade pursuant to title 23, division 3, chapter 26 of the CCR. The Facilities shall be provided with a sufficient number of qualified personnel to operate the Facilities effectively so as to achieve the required level of treatment at all times.
  - b. The expiration date of this Order is contained in Table 3 of this Order. After the expiration date, the terms and conditions of this Order are automatically continued pending issuance of a new permit, provided that all requirements of USEPA's NPDES regulations at title 40 of the Code of Federal Regulations (40 CFR) section 122.6 and the State's regulations at title 23, division 3, chapter 9, article 3, section 2235.4 of the CCR regarding the continuation of expired permits and WDRs are met.
  - c. A copy of this Order shall be posted at a prominent location and shall be available to site personnel, San Diego Water Board, State Water Resources Control Board (State Water Board), and USEPA or their authorized representative at all times.

### B. Monitoring and Reporting Program (MRP) Requirements

- 1. The Discharger shall comply with the MRP, and future revisions thereto, in Attachment E of this Order.
- 2. Notifications required to be provided under this Order to the San Diego Water Board shall be made to:

E-mail - SanDiego@waterboards.ca.gov or Telephone – (619) 516-1990, or Facsimile – (619) 516-1994.

### C. Special Provisions

# 1. Reopener Provisions

- a. This Order may be reopened for modification to include an effluent limitation if monitoring establishes that the discharge causes, has the reasonable potential to cause, or contributes to an excursion above a performance goal(s) set forth in section IV.A.2 of this Order or as otherwise described in Table 3 of the Ocean Plan. (40 CFR section 122.44(d)(1))
- b. This Order may be reopened for modification of the monitoring and reporting requirements and/or special studies requirements, at the discretion of the San Diego Water Board. Such modification(s) may include, but is (are) not limited to, revision(s) (i) to implement recommendations from the Southern California Coastal Water Research Project (SCCWRP); (ii) to develop, refine, implement, and/or coordinate a regional monitoring program; (iii) to develop and implement improved monitoring and assessment programs in keeping with San Diego Water Board Resolution No. R9-2012-0069, Resolution in Support of a Regional Monitoring Framework; and/or

- (iv) to add provisions to require the Discharger to evaluate and provide information on cost and values of the MRP (Attachment E).
- c. This Order may be modified, revoked and reissued, or terminated for cause in accordance with the provisions of 40 CFR parts 122, 124, and 125 at any time prior to its expiration under any of the following circumstances:
  - Violation of any terms or conditions of this Order. (Water Code section 13381(a));
  - ii. Obtaining this Order by misrepresentation or failure to disclose fully all relevant facts. (Water Code section 13381(b)); and
  - iii. A change in any condition that requires either a temporary or permanent reduction or elimination of the authorized discharge. (Water Code section 13381(c)).
- d. The filing of a request by the Discharger for modifications, revocation and reissuance, or termination of this Order does not stay any condition of this Order. Notification by the Discharger of planned operational or facility changes, or anticipated noncompliance with this Order does not stay any condition of this Order. (40 CFR section 122.41(f))
- e. If any applicable toxic effluent standard or prohibition (including any schedule of compliance specified in such effluent standard or prohibition) is promulgated under CWA section 307(a) for a toxic pollutant and that standard or prohibition is more stringent than any limitation on the pollutant in this Order, the San Diego Water Board may institute proceedings under these regulations to modify or revoke and reissue this Order to conform to the toxic effluent standard or prohibition. (40 CFR section 122.44(b)(1))
- f. This Order may be reopened and modified for consistency with any new water quality control plan, policy, law, or regulation. (40 CFR section 122.62(a)(3).)
- g. This Order may be reopened and modified to revise effluent limitations as a result of future Ocean Plan, Basin Plan, and/or other statewide Water Quality Control Plan amendments; or the adoption of a total maximum daily load (TMDL) for the receiving water. (40 CFR section 122.62(a)(2))
- h. This Order may be reopened upon submission by the Discharger of new information, the adequacy of which shall be determined by the San Diego Water Board, to provide for dilution credits or a mixing zone, as may be appropriate. (40 CFR section 122.62(a)(2))
- i. This Order may also be reopened and modified, revoked and reissued, or terminated in accordance with the provisions of 40 CFR sections 122.44, 122.62 to 122.64, and 125.62. Causes for taking such actions include, but are not limited to, failure to comply with any condition of this Order, and endangerment to human health or the environment resulting from the permitted activity.
- j. The performance goals, contained in section IV.A.2 of this Order, may be reevaluated and modified during this Order term, or this Order may be modified to incorporate WQBELs, in accordance with the requirements set forth at 40 CFR sections 122.62 and 124.5.

### 2. Special Studies, Technical Reports and Additional Monitoring Requirements

# a. Spill Prevention and Response Plans

- i. For purposes of this section of the Order, a spill is a discharge that occurs at or downstream of the SRTTP's headworks, or influent intake location at the AWT, including the associated pumps stations and land outfalls, in violation of Discharge Prohibition III.A or Discharge Prohibition III.B of this Order. A spill may include a discharge of treated or untreated wastewater, or material other than treated or untreated wastewater that causes, may cause, or is caused by significant operational failure, and/or endangers or may endanger human health or the environment. The term "spill" as used in this section of the Order does not include sanitary sewer overflows from the sewage collection system that are covered under section VI.C.5.d of this Order.
- ii. The Discharger shall maintain a Spill Prevention Plan (SPP) and a Spill Response Plan (SRP) for the Facilities, in an up-to-date condition and shall amend the SPP/SRP whenever there is a change (e.g., in the design, construction, operation, or maintenance of the sewerage system or sewerage facilities) which materially affects the potential for spills and the response required for each potential spill. The Discharger shall review and amend the SPP/SRP as appropriate after each spill from the Facilities. The SPP/SRP and any amendments thereto shall be subject to the approval of the San Diego Water Board and shall be modified as directed by the San Diego Water Board. The Discharger shall submit the SPP/SRP and any amendments thereto to the San Diego Water Board upon request of the San Diego Water Board. The Discharger shall ensure that the up-to-date SPP/SRP is readily available to the Facilities personnel at all times and that the sewerage system personnel are familiar with it.

# b. Spill Reporting Requirements

The Discharger shall report spills, as defined in section VI.C.2.a.i above, in accordance with the following procedures:

- i. If a spill results in a discharge of treated or untreated wastewater that is equal to or exceeds 1,000 gallons, and/or results in a discharge to a drainage channel and/or surface water, or results in a discharge to a storm drain that was not fully captured and returned to the sanitary sewer system, the Discharger shall:
  - (a) Report the spill to the San Diego Water Board by email at <a href="SanDiego@waterboards.ca.gov">SanDiego@waterboards.ca.gov</a> within 24 hours from the time the Discharger becomes aware of the spill. If email communication is not possible, report the spill by telephone (619-516-1990) within 24 hours from the time the Discharger becomes aware of the spill. The report shall include a description of the spill and its cause; the spill material; the duration of the spill including exact dates and times; the estimated spill volume and its destination; if the spill has not been terminated, the anticipated time it is expected to continue; and steps taken or planned to reduce and/or eliminate the spill.
  - (b) Submit a written report by email at <a href="mailto:SanDiego@waterboards.ca.gov">SanDiego@waterboards.ca.gov</a>, as well as any additional pertinent information, to the San Diego Water Board

- no later than five days from the time the Discharger becomes aware of the spill. The written report must be signed and certified as required by section V of the Standards Provisions (Attachment D).
- (c) The San Diego Water Board may waive the above-required written report under this provision on a case-by-case basis if the email or oral report has been received within 24 hours.
- ii. If a spill results in a discharge of treated or untreated wastewater less than 1,000 gallons and the discharge does not reach a drainage channel or surface waters, or results in a discharge to a storm drain that was fully captured and returned to the wastewater treatment facility, the Discharger is not required to notify the San Diego Water Board within 24 hours, or provide a 5-day written report.
- iii. For spills of material other than treated or untreated wastewater that cause, may cause, or are caused by significant operational failure, and/or endangers or may endanger human health or the environment, the Discharger shall:
  - (a) Notify the San Diego Water Board by email at <a href="mailto:SanDiego@waterboards.ca.gov">SanDiego@waterboards.ca.gov</a> within 24 hours from the time the Discharger becomes aware of the spill. If email communication is not possible, report the spill by telephone (619-516-1990) within 24 hours from the time the Discharger becomes aware of the spill. The report shall include a description of the spill and its cause; the spill material; the duration of the spill including exact dates and times; the estimated spill volume and its destination; if the spill has not been terminated, the anticipated time it is expected to continue; and steps taken or planned to reduce and/or eliminate the spill.
  - (b) Submit a written report by email at <a href="mailto:SanDiego@waterboards.ca.gov">SanDiego@waterboards.ca.gov</a>, as well as any additional pertinent information, to the San Diego Water Board no later than five days from the time the Discharger becomes aware of the spill. The written report must be signed and certified as required by section V of the Standards Provisions (Attachment D).
  - (c) The San Diego Water Board may waive the above-required written report under this provision on a case-by-case basis if the email or oral report has been received within 24 hours.
- iv. For all spills, the Discharger shall include a detailed summary of spills in the monthly Self-Monitoring Report (SMR) for the month in which the spill occurred. If no spills occurred during the calendar month, the Discharger shall report no spills in the monthly SMR for that calendar month.
- v. The spill reporting requirements contained in this Order do not relieve the Discharger of responsibilities to report spills to other agencies, such as the California Office of Emergency Services and the County of San Diego Department of Environmental Health Services.

# 3. Best Management Practices and Pollution Prevention

**Pollutant Minimization Program (PMP)** - The goal of the PMP shall be to reduce all potential sources of a pollutant through pollutant minimization (control) strategies, including pollution prevention measures as appropriate, to maintain the effluent

concentration at or below the effluent limitation. Pollution prevention measures may be particularly appropriate for persistent bioaccumulative priority pollutants where there is evidence that beneficial uses are being impacted. The San Diego Water Board may consider cost-effectiveness when establishing the requirements of a PMP. The completion and implementation of a Pollution Prevention Plan (PPP), if required pursuant to Water Code section 13263.3(d), shall be considered as fulfilling the PMP requirements.

- a. Reporting protocols in the MRP (Attachment E) describe sample results that are to be reported as Detected, But Not Quantified (DNQ) or Not Detected (ND). Definitions for a reported Minimum Level (ML) and Method Detection Limit (MDL) are provided in the Ocean Plan and in Abbreviations and Definitions (Attachment A). These reporting protocols and definitions are used in determining the need to conduct a PMP, as follows:
  - i. The Discharger shall develop and conduct a PMP as further described below if all of the following conditions are true:
    - (a) The calculated effluent limitation is less than the reported Minimum Level.
    - (b) The concentration of the pollutant is reported as DNQ.
    - (c) There is evidence showing that the pollutant is present in the effluent above the calculated effluent limitation.
  - ii. Alternatively, the Discharger shall develop and conduct a PMP as further described below if all of the following conditions are true:
    - (a) The calculated effluent limitation is less than the Method Detection Limit.
    - (b) The concentration of the pollutant is reported as ND.
    - (c) There is evidence showing that the pollutant is present in the effluent above the calculated effluent limitation.
- b. The PMP shall include, but not be limited to, the following actions and submittals acceptable to the San Diego Water Board:
  - An annual review and semi-annual monitoring of potential sources of the reportable pollutant(s), which may include fish tissue monitoring and other biouptake sampling;
  - ii. Quarterly monitoring for the reportable pollutant(s) in the influent to the wastewater treatment system;
  - iii. Submittal of a control strategy designed to proceed toward the goal of maintaining concentrations of the reportable pollutant(s) in the effluent at or below the effluent limitation;
  - iv. Implementation of appropriate cost-effective control measures for the reportable pollutant(s), consistent with the control strategy; and
  - v. An annual status report that shall be sent to the San Diego Water Board including:
    - (a) All PMP monitoring results for the previous year;
    - (b) A list of potential sources of the reportable pollutant(s);
    - (c) A summary of all actions undertaken pursuant to the control strategy; and

(d) A description of actions to be taken in the following year.

# 4. Construction, Operation and Maintenance Specifications

- a. All proposed new treatment facilities and expansions of existing treatment facilities shall be completely constructed and operable prior to initiation of the discharge from the new or expanded facilities. The Discharger shall submit a certification report for each new treatment facility, expansion of an existing treatment facility, and design capacity re-ratings, prepared by the design engineer. For design capacity re-ratings, the certification report shall be prepared by the engineer who evaluated the treatment facility design capacity. The signature and engineering license number of the engineer preparing the certification report shall be affixed to the report. If reasonable, the certification report shall be submitted prior to beginning construction of new treatment facilities or expansions of existing treatment facilities.
  - i. The certification report shall:
    - (a) Identify the design capacity of the treatment facility, including the daily and 30-day design capacity;
    - (b) Certify the adequacy of each component of the treatment facility; and
    - (c) Contain a requirement-by-requirement analysis, based on acceptable engineering practices, of the process and physical design of the facility to ensure compliance with this Order.
  - ii. The Discharger shall not initiate a discharge from a treatment facility at a daily flow rate in excess of its previously approved design capacity until:
    - (a) The certification report is received by the San Diego Water Board,
    - (b) The San Diego Water Board has received written notification of completion of construction (new or expanded treatment facilities only),
    - (c) An inspection of the facility has been made by the San Diego Water Board or its designated representatives (new or expanded treatment facilities only), and
    - (d) The San Diego Water Board has provided the Discharger with written authorization to initiate discharge from a new or expanded treatment facility or at a daily flow rate in excess of its previously approved design capacity.
- b. The Facilities shall be protected against a 100-year storm event as defined by the San Diego County Flood Control District (FCD).
- c. The Facilities shall be protected against erosion, overland runoff, and other impacts resulting from a 100-year, 24-hour storm event as defined by the San Diego County FCD.
- d. The Facilities shall be protected against regional impacts due to climate change (e.g., sea level rise and floods).
- e. The Discharger shall provide and maintain in good working order a sufficient alternate power source(s) to assure that, in the event of the loss, reduction, or failure of electrical power, the Facilities are in compliance with the terms and conditions of this Order. In addition to a sufficient alternate power source(s), backup systems may also include auxiliary power generators, retention storage capacity,

emergency operation procedures, and other contingencies to ensure continuous operation of all critical devices and systems used in the conveyance, storage, treatment, and recycling of wastewater in the event of the loss, reduction, or failure of electrical power. All equipment shall be located to minimize failure due to moisture, liquid spray, flooding, sea level rise, and other physical phenomena. The alternate power source(s) shall be designed to permit inspection and maintenance and shall provide for periodic testing.

# 5. Special Provisions for Wastewater Facilities

### a. Ensuring Adequate Treatment Plant Capacity

Four years prior to reaching the SRTTP design capacity, the Discharger shall submit a Treatment Plant Capacity Report to the San Diego Water Board showing how flow volumes will be prevented from exceeding existing capacity or how capacity will be increased.

# b. Source Control Program Requirements

i. Source Control Program

The Discharger shall develop and implement a source control program to control the discharge of non-domestic pollutants to its sanitary sewer system and its treatment facilities. This source control program shall be implemented to prevent:

- (a) The pass-through of pollutants or any interference with wastewater treatment plant operations from any pollutant, including BOD<sub>5</sub>, excessive heat, oil and grease, metals, and organics that may result in the violation of discharge requirements (including effluent limitations) contained in this Order:
- (b) Sludge contamination that interferes with the disposal of sludge in accordance with 40 CFR part 503 and as specified in section VI.C.5.c below;
- (c) The introduction of pollutants which could create a fire or explosion hazard in the sanitary sewer system or the treatment plant, including waste streams with a closed cup flashpoint of less than 140 degrees Fahrenheit (°F) using test methods specified in 40 CFR part 261.21; and
- (d) The introduction of pollutants which could cause corrosive structural damage, obstructions in flow, or the formation of toxic gases and fumes in a quantity that could cause acute worker health and safety problems.

# ii. Annual Industrial Waste Survey

The Discharger shall conduct an annual Industrial Waste Survey (IWS) of all non-domestic facilities in the service area of the permitted treatment plant to determine whether any such facilities may be contributing to violations of the discharge requirements specified in the Order. As part of the IWS, the Discharger shall conduct an influent priority pollutant scan at the treatment plant. A copy of the annual IWS report shall be submitted to the San Diego Water Board by March 1, of each year.

Based on the results of the IWS, the San Diego Water Board may amend this Order to require non-domestic discharges adversely impacting the performance

of the treatment plant be made subject to applicable provisions in the federal regulations which require the control of pollutant discharges using best available technology economically achievable (BAT) and best conventional pollutant control technology (BCT) to prevent and/or reduce pollutants.

iii. Domestic Discharger Source Control Program

The Discharger shall implement a domestic discharger Source Control Program consisting of a public education program designed to minimize the entrance of domestic toxic pollutants into the sanitary sewer system. Annually, the domestic source control program shall be reviewed and, if necessary, updated.

iv. Treatment Plant Influent Monitoring Program

The Discharger shall implement a treatment plant influent monitoring program as specified in Attachment E (MRP).

v. Special Requirements for Facilities Using Oil/Water Separators

All non-domestic facilities with the potential to discharge oil and other petroleum products (e.g., vehicle maintenance facilities) shall be equipped with an oil/water separator (OWS) to handle peak hydraulic loads and to reduce plant influent from containing free oil, or oil and grease at levels that will adversely impact the operation and maintenance of the treatment plant.

vi. Special Requirements for Facilities Discharging Silver

Best Management Practices (BMPs) (e.g., installation of silver recovery units) shall be implemented to control the discharge of non-domestic waste containing silver.

vii. Special Requirements for Dining Facilities and Commercial Restaurants

BMPs (e.g., installation and maintenance of grease traps) shall be implemented to control the discharge of non-domestic waste containing oil and grease.

# c. Sludge (Biosolids) Disposal Requirements

- i. General Requirements
  - (a) All biosolids generated by the Discharger during the treatment of wastewater shall be used or disposed of in compliance with applicable portions of: 40 CFR part 503-for biosolids that are land applied, placed on a surface disposal site (dedicated land disposal site, monofill, or sludgeonly parcel at a municipal landfill), or incinerated; 40 CFR part 258-for biosolids disposed of in a municipal solid waste landfill (with other materials); and 40 CFR part 257-for all biosolids use and disposal practices not covered under 40 CFR parts 258 or 503. The preparer of the biosolids is required under 40 CFR 503.7 to ensure that the applicable requirements in 40 CFR 503 are met when the sewage sludge is applied to the land.

Requirements for biosolids that are applied for the purpose of enhancing plant growth or for land reclamation are set forth in 40 CFR part 503, subpart B (land application). Requirements for biosolids that are placed on land for the purpose of disposal are set forth in 40 CFR part 503, subpart

C (surface disposal).

The Discharger shall take all reasonable steps to ensure that all biosolids produced at the SRTTP are used or disposed of in accordance with these rules, whether the Discharger uses or disposes of the biosolids itself, or transfers their biosolids to another party for further treatment, use, or disposal. The Discharger is responsible for informing subsequent preparers, appliers, and disposers of requirements they must meet under these rules.

- (b) The Discharger shall take all reasonable steps to prevent or minimize any biosolids use or disposal which has a likelihood of adversely affecting human health or the environment.
- (c) No biosolids shall be allowed to enter wetlands or other waters of the United States
- (d) Biosolids treatment, storage, use, or disposal shall not contaminate groundwater.
- (e) Biosolids treatment, storage, use, or disposal shall not create a nuisance condition such as objectionable odors or flies.
- (f) The Discharger shall take all reasonable steps to ensure that haulers transporting biosolids offsite for treatment, storage, use, or disposal are contractually required to take all necessary measures to keep the biosolids contained. Trucks hauling biosolids that are not classified Class A with respect to pathogens, as defined at 40 CFR section 503.32(a), shall be cleaned as necessary after loading and after unloading, so as to have no biosolids on the exterior of the truck, or wheels. Trucks hauling biosolids that are not Class A shall be tarped. All haulers must have and implement spill clean-up procedures. Trucks hauling biosolids that are not Class A shall not be used for hauling food or feed crops after unloading the biosolids unless the Discharger submits a hauling description, to be approved by USEPA, describing how trucks will be thoroughly cleaned prior to adding food or feed.
- (g) If biosolids are stored for over two years from the time they are generated, the Discharger must ensure compliance with all requirements for surface disposal under 40 CFR part 503, subpart C, or must submit a written notification to USEPA, State Water Board, and San Diego Water Board with the information specified under 40 CFR section 503.20(b), demonstrating the need for longer temporary storage. During storage of any length for non-Class A biosolids, whether on the SRTTP site or offsite, adequate procedures must be taken to restrict access by the public and domestic animals.
- (h) Any biosolids treatment, disposal, or storage site shall have facilities adequate to divert surface runoff from adjacent areas, to protect the site boundaries from erosion, and to prevent any conditions that would cause drainage from the materials to escape from the site. Adequate protection is defined as protection from at least a 100-year storm event as defined by the San Diego County FCD and the highest tidal stage which may occur.

(i) If the biosolids are land applied, there shall be adequate screening at the SRTTP headworks and/or at the biosolids treatment units to ensure that all pieces of metal, plastic, glass, and other inert objects are removed.

### ii. Inspection and Entry

The USEPA, San Diego Water Board, State Water Board, or an authorized representative thereof, upon the presentation of credentials, shall be allowed by the Discharger directly, or through contractual arrangements with their biosolids management contractors, to:

- (a) Enter upon all premises where biosolids produced by the Discharger are treated, stored, used, or disposed of, by either the Discharger or another party to whom the Discharger transfers biosolids for further treatment, storage, use, or disposal;
- (b) Have access to and copy any records that must be kept by either the Discharger or another party to whom the Discharger transfers biosolids for further treatment, storage, use, or disposal, under the conditions of this Order or 40 CFR part 503; and
- (c) Inspect any facilities, equipment (including monitoring and control equipment), practices, or operations used in biosolids treatment, storage, use, or disposal by either the Discharger or another party to whom the Discharger transfers biosolids for further treatment, storage, use, or disposal.

### iii. Monitoring

Biosolids shall be monitored for the following constituents, at the frequency stipulated in Table 1 of 40 CFR section 503.16:

- · arsenic,
- · cadmium,
- · chromium,
- · copper,
- lead.
- mercury,
- molybdenum,
- · nickel,
- · selenium,
- zinc, and
- · total solids.

If biosolids are removed for use or disposal on a routine basis, sampling should be scheduled at regular intervals throughout the year. If biosolids are stored for an extended period prior to use or disposal, sampling may occur at regular intervals, or samples of the accumulated stockpile may be collected prior to use or disposal, corresponding to the tons accumulated in the stockpile over that period.

Monitoring shall be conducted using the methods in *Test Methods for Evaluating Solid Waste, Physical/Chemical Methods* (SW-846), or as otherwise required under 40 CFR section 503.8(b). All results must be reported on a 100% dry weight basis and records of all analyses must state on each page of

the analytical results whether the reported results are expressed on an "as-is" or a "100% dry weight" basis.

# iv. Pathogen and Vector Control

- (a) Prior to land application, the permittee shall demonstrate that biosolids meet Class A or Class B pathogen reduction levels by one of the methods listed under 40 CFR section 503.32.
- Prior to disposal on a surface disposal site, the Discharger shall demonstrate that biosolids meet Class B pathogen reduction levels, or ensure that the site is covered at the end of each operating day. If pathogen reduction is demonstrated using a "Process to Further Reduce Pathogens" or one of the "Processes to Significantly Reduce Pathogens," the Discharger shall maintain daily records of the operating parameters used to achieve this reduction. If pathogen reduction is demonstrated by testing for fecal coliform and/or pathogens, samples must be collected at the frequency specified in Table 1 of 40 CFR section 503.16. If Class B is demonstrated using fecal coliform, at least seven grab samples must be collected during each monitoring period and a geometric mean calculated from these samples. The following holding times between sample collection and analysis shall not be exceeded: fecal coliform-24 hours when cooled to four °C; Salmonella spp. bacteria-24 hours when cooled to four °C: enteric viruses-two weeks when frozen; and helminth ova-one month when cooled to four °C.
- (c) For biosolids that are land applied or placed on a surface disposal site, the Discharger shall track and keep records of the operational parameters used to achieve the Vector Attraction Reduction requirements under 40 CFR section 503.33(b).

### v. Surface Disposal

If biosolids are placed on a surface disposal site (dedicated land disposal site or monofill), a qualified groundwater scientist shall develop a groundwater monitoring program for the site, or shall certify that the placement of biosolids on the site will not contaminate an aquifer.

# vi. Landfill Disposal

Biosolids placed in a municipal landfill shall be tested by the Paint Filter Test (Method 9095) at the frequency specified in Table 1 of 40 CFR section 503.16, or more often if necessary, to demonstrate that there are no free liquids.

### vii. Notifications

The Discharger, either directly or through contractual arrangements with their biosolids management contractors, shall comply with the following notification requirements.

# (a) Notification of Noncompliance

The Discharger shall notify USEPA, State Water Board, and San Diego Water Board (for both Discharger and use or disposal site) of any noncompliance with the biosolids within 24 hours, if the noncompliance may endanger human health or the environment. For other instances of

noncompliance with the biosolids, the Discharger shall notify USEPA, State Water Board, and San Diego Water Board of the noncompliance in writing within five working days of becoming aware of the noncompliance. The Discharger shall require their biosolids management contractors to notify USEPA, State Water Board, and San Diego Water Board of any noncompliance within these same time frames.

### (b) Interstate Notification

If biosolids are shipped to another State or tribal land, the Discharger shall send 60 days prior notice of the shipment to the permitting authorities in the receiving State or tribal land, and the USEPA.

### (c) Land Application Notification

Prior to using any biosolids from the SRTTP (other than composted biosolids) at a new or previously unreported site, the Discharger shall notify USEPA, State Water Board, and San Diego Water Board. This notification shall include a description and topographic map of the proposed site(s), names and addresses of the applier and site owner, and a listing of any State or local permits which must be obtained. It shall also include a description of the crops or vegetation to be grown, proposed loading rates, and a determination of agronomic rates.

Within a given monitoring period, if any biosolids do not meet the applicable metals concentration limits specified under 40 CFR section 503.13, then the Discharger (or its contractor) must pre-notify USEPA, State Water Board, and San Diego Water Board, and determine the cumulative metals loading at that site to date, as required by 40 CFR section 503.12.

The Discharger shall notify the applier of all subject requirements under 40 CFR part 503, including the requirement for the applier to certify that management practices, site restrictions, and applicable vector attraction reduction requirements have been met. The Discharger shall require the applier to certify at the end of 38 months, following application of Class B biosolids, that harvesting restrictions in effect for up to 38 months have been met.

This permit requires 90-days pre-notification prior to changing the current disposal practice. If the sludge remains in California, the sludge must be disposed of in Kettleman Landfill.

### (d) Surface Disposal Notification

Prior to disposal at a new or previously unreported site, the Discharger shall notify USEPA, State Water Board, and San Diego Water Board. The notice shall include a description and topographic map of the proposed site, depth to groundwater, whether the site is lined or unlined, site operator and site owner, and any State or local permits. It shall also describe procedures for ensuring grazing and public access restrictions for three years following site closure. The notice shall include a groundwater monitoring plan or description of why groundwater monitoring is not required.

# viii. Reporting

The Discharger shall submit an annual biosolids report to the State Water Board's CIWQS program website

(http://www.waterboards.ca.gov/water issues/programs/ciwqs/), to the USEPA Biosolids Coordinator (CDX NeT electronic reporting system), and, if applicable, to the Arizona Department of Environmental Quality Biosolids Program Coordinator by February 19 of each year for the period covering the previous calendar year. The report shall include:

- (a) The amount of biosolids generated that year, in dry metric tons, and the amount accumulated from previous years.
- (b) Results of all pollutant monitoring required under section VI.C.5.d.iii of this Order. Results must be reported on a 100% dry weight basis.
- (c) Demonstrations of pathogen and vector attraction reduction methods, as required under 40 CFR sections 503.17 and 503.27, and certifications.
- (d) Names, mailing addresses, and street addresses of persons who received biosolids for storage, further treatment, disposal in a municipal landfill, or other use or disposal method not covered above, and volumes delivered to each.
- (e) The following information must be submitted by the Discharger as an attachment to the CDX NeT electronic reporting system, unless the Discharger requires its biosolids management contractors to report this information directly to the USEPA Biosolids Coordinator:
  - (1) For land application sites:
    - Locations of land application sites (with field names and numbers) used that calendar year, size of each field applied to, applier, and site owner;
    - Volumes applied to each field (in wet tons and dry metric tons), nitrogen applied, and calculated plant available nitrogen;
    - Crops planted, dates of planting and harvesting;
    - For biosolids exceeding 40 CFR section 503.13 Table 3 metals concentrations, the locations of sites where the biosolids were applied and cumulative metals loading at the sites to date;
    - Certifications of management practices at 40 CFR section 503.14: and
    - Certifications of site restrictions at 40 CFR section 503.32(b)(5).
  - (2) For surface disposal sites:
    - Locations of sites, site operator and site owner, size of parcel on which biosolids were disposed;
    - · Results of any required groundwater monitoring;
    - Certifications of management practices at 40 CFR section 503.24: and
    - For closed sites, the date of site closure and certifications of management practices for three years following site closure.

### ix. All reports shall be submitted to:

State Water Board's CIWQS program website (http://www.waterboards.ca.gov/water issues/programs/ciwqs/)

Regional Biosolids Coordinator U.S. Environmental Protection Agency EPA's CDX NeT electronic reporting system

If applicable, Biosolids Program Coordinator Arizona Department of Environmental Quality Mail Code: 5415B-1 1110 West Washington Street Phoenix, AZ 85007

# d. Sewage Collection System

The Discharger shall comply with the monitoring and reporting requirements in Attachment H to this Order, Sanitary Sewer System Requirements.

# e. Resource Recovery from Anaerobically Digestible Material

If the Discharger plans to receive hauled-in anaerobically digestible material for injection into an anaerobic digester, the Discharger shall notify the San Diego Water Board and develop and implement Standard Operating Procedures (SOPs) for this activity. The SOPs shall be developed prior to receiving hauled-in anaerobically digestible material. The SOPs shall address material handling, including unloading, screening, or other processing prior to anaerobic digestion; transportation; spill prevention; and spill response. In addition, the SOPs shall address avoidance of the introduction of materials that could cause interference, pass-through, or upset of the treatment processes; avoidance of prohibited material; vector control; odor control; operation and maintenance; and the disposition of any solid waste segregated from introduction to the digester. The Discharger shall train its staff on the SOPs and shall maintain records for a minimum of three years for each load received, describing the hauler, waste type, and quantity received. In addition, the Discharger shall maintain records for a minimum of three years for the disposition, location, and quantity of cumulative pre-digestion-segregated solid waste hauled offsite.

# 6. Other Special Provisions - Not Applicable

# 7. Compliance Schedules - Not Applicable

# VII. COMPLIANCE DETERMINATION

Compliance with the effluent limitations contained in section IV of this Order will be determined as specified below:

# A. Compliance with Average Monthly Effluent Limitation (AMEL)

If the average of daily discharges over a calendar month exceeds the AMEL for a given parameter, an alleged violation will be flagged and the Discharger will be considered out of compliance for each day of that month for that parameter (e.g., resulting in 31 days of noncompliance in a 31-day month). The average of daily discharges over the calendar month that exceeds the AMEL for a parameter will be considered out of compliance for the month only. If only a single sample is taken during the calendar month and the analytical result for that sample exceeds the AMEL, the Discharger will be considered out of compliance for that

calendar month. For any one calendar month during which no sample is taken, no compliance determination can be made for that calendar month.

# B. Compliance with Average Weekly Effluent Limitation (AWEL)

If the average of daily discharges over a calendar week (Sunday through Saturday) exceeds the AWEL for a given parameter, an alleged violation will be flagged and the Discharger will be considered out of compliance for each day of that week for that parameter, resulting in seven days of noncompliance. The average of daily discharges over the calendar week that exceeds the AWEL for a parameter will be considered out of compliance for that week only. If only a single sample is taken during the calendar week and the analytical result for that sample exceeds the AWEL, the Discharger will be considered out of compliance for that calendar week. For any one calendar week during which no sample is taken, no compliance determination can be made for that calendar week.

# C. Compliance with Maximum Daily Effluent Limitation (MDEL)

The MDEL shall apply to flow weighted 24-hour composite samples, or grab samples, as specified in the MRP (Attachment E). If a daily discharge exceeds the MDEL for a given parameter, an alleged violation will be flagged and the Discharger will be considered out of compliance for that parameter for that one day only within the reporting period. For any one day during which no sample is taken, no compliance determination can be made for that day.

# D. Compliance with Instantaneous Minimum Effluent Limitation

The instantaneous minimum effluent concentration limitation shall apply to grab sample determinations. If the analytical result of a single grab sample is lower than the instantaneous minimum effluent limitation for a parameter, an alleged violation will be flagged and the Discharger will be considered out of compliance for that parameter for that single sample. Non-compliance for each sample will be considered separately (e.g., the results of two grab samples taken within a calendar day that both are lower than the instantaneous minimum effluent limitation would result in two instances of noncompliance with the instantaneous minimum effluent limitation).

# E. Compliance with Instantaneous Maximum Effluent Limitation

The instantaneous maximum effluent concentration limitation shall apply to grab sample determinations. If the analytical result of a single grab sample is higher than the instantaneous maximum effluent limitation for a parameter, an alleged violation will be flagged and the Discharger will be considered out of compliance for that parameter for that single sample. Non-compliance for each sample will be considered separately (e.g., the results of two grab samples taken within a calendar day that both exceed the instantaneous maximum effluent limitation would result in two instances of noncompliance with the instantaneous maximum effluent limitation).

### F. Compliance with Six-Month Median Effluent Limitation

If the median of daily discharges over any 180-day period exceeds the six-month median effluent limitation for a given parameter, an alleged violation will be flagged and the Discharger will be considered out of compliance for each day of that 180-day period for that parameter. The next assessment of compliance will occur after the next sample is taken. If only a single sample is taken during a given 180-day period and the analytical result for that sample exceeds the six-month median, the Discharger will be considered out of compliance for the 180-day period. For any 180-day period during which no sample is taken, no compliance determination can be made for the six-month median limitation.

### G. Mass and Concentration Limitations

Compliance with mass and concentration effluent limitations for the same parameter shall be determined separately with their respective limitations. When the concentration of a constituent in an effluent sample is determined to be ND or DNQ, the corresponding MER determined from that sample concentration shall also be reported as "ND" or "DNQ."

### H. Percent Removal

Compliance with percent removal requirements for average monthly percent removal of BOD<sub>5</sub> and TSS shall be determined separately for each wastewater treatment facility discharging through an outfall. For each wastewater treatment facility, the monthly average percent removal is the average of the calculated daily discharge percent removals only for days on which the constituent concentration is monitored in both the influent and effluent of the wastewater treatment facility at the locations specified in the MRP (Attachment E) within a calendar month.

The percent removal for each day shall be calculated according to the following equation:

Daily discharge percent removal =  $\frac{\textit{Influent concentration} - \textit{Effluent concentration}}{\textit{Influent concentration}} \times 100\%$ 

### I. Ocean Plan Provisions for Table 3 Constituents

Sufficient sampling and analysis shall be required to determine compliance with the effluent limitation.

1. Compliance with Single-constituent Effluent Limitations

The Discharger shall be deemed out of compliance with an effluent limitation or discharge specification if the concentration of the constituent in the monitoring sample is greater than the effluent limitation or discharge specification and greater than or equal to the ML.

2. Compliance with Effluent Limitations Expressed as a Sum of Several Constituents

The Discharger is out of compliance with an effluent limitation that applies to the sum of a group of chemicals (e.g., PCBs) if the sum of the individual pollutant concentrations is greater than the effluent limitation. Individual pollutants of the group will be considered to have a concentration of zero if the constituent is reported as ND or DNQ.

3. Multiple Sample Data Reduction

The concentration of the pollutant in the effluent may be estimated from the result of a single sample analysis or by a measure of central tendency (arithmetic mean, geometric mean, median, etc.) of multiple sample analyses when all sample results are quantifiable (i.e., greater than or equal to the reported ML). When one or more sample results are reported as ND or DNQ, the central tendency concentration of the pollutant shall be the median (middle) value of the multiple samples. If, in an even number of samples, one or both of the middle values is ND or DNQ, the median will be the lower of the two middle values.

4. Mass Emission Rate (MER)

The MER, in lbs/day, shall be obtained from the following calculation for any calendar day:

MER (lbs/day) =  $8.34 \times Q \times C$ 

In which Q and C are the flow rate in MGD and the constituent concentration in mg/L, respectively, and 8.34 is a conversion factor (lbs/gallon of water). If a composite sample is taken, then C is the concentration measured in the composite sample and Q is the average flow rate occurring during the period over which the samples are composited.

### J. Bacterial Standards and Analysis

1. The geometric mean used for determining compliance with bacterial standards is calculated with the following equation:

Geometric Mean =  $(C1 \times C2 \times ... \times Cn)1/n$ 

Where n is the number of days samples were collected during the period and C is the concentration of bacteria (CFU/100 mL) found on each day of sampling.

- The STV used for determining compliance with bacterial standards shall not be exceeded by more than 10 percent of the samples collected in a calendar month, collected in a static manner.
- 3. Sample dilutions for fecal coliform bacterial analyses should be performed so the range of values extends from 2 to 16,000 CFU. Sample dilutions for enterococci bacterial analyses shall range from 1 to 10,000 CFU per 100 mL. The detection methods used for each analysis shall be reported with the results of the analysis. Detection methods used for fecal coliform shall be those listed in 40 CFR part 136 or an Alternative Test Procedure approved by USEPA. Detection methods used for enterococci shall be those presented in USEPA publication USEPA 600/4-85/076, Test Methods for Escherichia coli and Enterococci in Water by Membrane Filter Procedure, listed under 40 CFR part 136, and any other method approved by the San Diego Water Board.

# K. Single Operational Upset (SOU)

A SOU that leads to simultaneous violations or more than one pollutant parameter shall be treated as a single violation and limits the Discharger's liability in accordance with the following conditions:

- 1. A SOU is broadly defined as a single unusual event that temporarily disrupts the usually satisfactory operation of a system in such a way that it results in violation of multiple pollutant parameters.
- A Discharger may assert SOU to limit liability only for those violations which the Discharger submitted notice of the upset as required in section I.H of Attachment D.
- 3. For purposes outside of Water Code section 13385(h) and (i), determination of compliance and civil liability (including any more specific definition of SOU), the requirements for Dischargers to assert the SOU limitation of liability, and the manner of counting violations, shall be in accordance with the USEPA Memorandum *Issuance of Guidance Interpreting Single Operational Upset* (September 27, 1989).
- 4. For purposes of Water Code section 13385(h) and (i), determination of compliance and civil liability (including any more specific definition of SOU), the requirements for Dischargers to assert the SOU limitation of liability, and the manner of counting violations shall be in accordance with Water Code section 13385(f)(2).

### L. Chronic Toxicity

The discharge is subject to determination of "Pass" or "Fail" from a chronic toxicity test using the Test of Significant Toxicity (TST) statistical t-test approach described in *National Pollutant Discharge Elimination System Test of Significant Toxicity Implementation Document* (EPA

833-R-10-003, 2010), Appendix A, Figure A-1 and Table A-1, and Appendix B, Table B-1. The null hypothesis (Ho) for the TST statistical approach is:

Mean discharge "in-stream" waste concentration (IWC) response ≤0.75 × Mean control response.

A test result that rejects this null hypothesis is reported as "Pass". A test result that does not reject this null hypothesis is reported as "Fail". This is a t-test (formally Student's t-test), a statistical analysis comparing two sets of replicate observations—in the case of WET test, only two test concentrations (i.e., a control and IWC). The purpose of this statistical test is to determine if the means of the two sets of observations are different (i.e., if the IWC or receiving water concentration differs from the control (the test result is "Pass" or "Fail")). The Welch's t-test employed by the TST statistical approach is an adaptation of Student's t-test and is used with two samples having unequal variances.

The MDEL for chronic toxicity is exceeded and a violation will be flagged when a chronic toxicity test, analyzed using the TST statistical approach, results in "Fail".

The MDEL for chronic toxicity is set at the IWC for the discharge (1.15% effluent<sup>1</sup>) and expressed in units of the TST statistical approach ("Pass" or "Fail"). All monitoring for the MDEL for chronic toxicity shall be reported using the IWC effluent concentration and negative control, expressed in units of the TST. The TST hypothesis (see above) is statistically analyzed using the IWC and a negative control. Effluent toxicity tests shall be run using Short-Term Methods for Estimating the Chronic Toxicity of Effluent and Receiving Waters to West Coast Marine Estuarine Organisms (EPA/600/R-95/136, 1995). The San Diego Water Board's review of reported toxicity test results will include review of concentration-response patterns as appropriate (see section IV.C.5 of the Fact Sheet (Attachment F)). As described in the laboratory audit directives to the San Jose Creek Water Quality Laboratory from the State Water Board dated August 07, 2014, and from USEPA dated December 24, 2013, the Percent Minimum Significant Difference (PMSD) criteria only apply to compliance reporting for the no-observed-effect-concentration (NOEC) and the sublethal statistical endpoints of the NOEC, and therefore are not used to interpret TST results. SOPs used by the toxicity testing laboratory to identify and report valid, invalid, anomalous, or inconclusive effluent (and receiving water) toxicity test measurement results from the TST statistical approach, including those that incorporate a consideration of concentration-response patterns, must be submitted to the San Diego Water Board (40 CFR section 122.41(h)). The San Diego Water Board will make a final determination as to whether a toxicity test result is compliant, and may consult with the Discharger, USEPA, the State Water Board's Quality Assurance (QA) Officer, or the State Water Board, Division of Drinking Water Environmental Laboratory Accreditation Program (ELAP), as needed.

<sup>&</sup>lt;sup>1</sup> IWC = 1/minimum initial dilution factor (Dm) = 1/87 = 0.0115 = 1.15%

# ATTACHMENT A - ABREVIATIONS AND DEFINITIONS

### Part 1. - Abbreviations

Abbreviation	Definition
40 CFR	Title 40 of the Code of Federal Regulations
AMEL <sup>1</sup>	Average Monthly Effluent Limitation
AQUA	Aquaculture
ARV	Air Release Valve
ASBS <sup>1</sup>	Areas of Special Biological Significance
AUV	Autonomous Underwater Vehicle
AWEL <sup>1</sup>	Average Weekly Effluent Limitation
AWT	Advanced Water Treatment Plant at Haybarn Canyon
Basin Plan	Water Quality Control Plan for the San Diego Basin
BAT	Best Available Technology Economically Achievable
BCT	Best Conventional Pollutant Control Technology
BIOL	Preservation of Biological Habitats of Special Significance
BMPs	Best Management Practices
BOD <sub>5</sub>	Biochemical Oxygen Demand (5-Day @ 20°C)
BPJ	Best Professional Judgement
BPT	Best Practicable Treatment Control Technology
BRI	Benthic Response Index
°C	Degrees Celsius
Cal OES	California Office of Emergency Services
CBOD <sub>5</sub>	Carbonaceous Biochemical Oxygen Demand (5-Day @ 20°C)
CCAP	Climate Change Action Plan
CCR	California Code of Regulations
CCT	Corrosion Control
CEQA	California Environmental Quality Act
CFR	Code of Federal Regulations
CFU	Colony Forming Units
City	City of Oceanside
CIWQS	California Integrated Water Quality System
CO <sub>2</sub>	Carbon Dioxide
COMM	Commercial and Sport Fishing
CSM	Conceptual Site Model
CTD	Conductivity-Temperature-Depth
CWA	Clean Water Act
DDT <sup>1</sup>	Dichlorodiphenyltrichloroethane
Discharger	Marine Corps Base, Camp Pendleton
DMR <sup>1</sup>	Discharge Monitoring Report
DNQ <sup>1</sup>	Detected, But Not Quantified
DS	Data Submitter
EC25	Effects Concentration at 25 Percent
ELAP	Environmental Laboratory Accreditation Program
ELGs	Effluent Limitations, Guidelines, and Standards
eSMR	Electronic Self-Monitoring Reports
°F	Degrees Fahrenheit

Abbreviation	Definition
Facilities	The Southern Regional Tertiary Treatment Plant (SRTTP); the
	Advanced Water Treatment Plant at Haybarn Canyon (AWT); and the
	associated sanitary sewer system, pump stations, and land outfalls.
FCD	Flood Control District
GPS	Global Positioning System
HCH <sup>1</sup>	Hexachlorocyclohexane
Но	Hypothesis
HSA	Hydrologic Subarea
HU	Hydrologic Unit
IND	Industrial Service Supply
IM Plant 24	South Water System Iron/Manganese Water Treatment Plant 240162
IU	Industrial User
IWC <sup>1</sup>	"In-Stream" Waste Concentration
lbs/day	Pounds per Day
LC	Lethal Concentration
LC 50	Percent Waste Giving 50 Percent Survival of Test Organisms
LGAC	Liquid Granulated Activated Carbon
LRO	Legally Responsible Official
MAR	Marine Habitat
MCBCP	Marine Corps Base, Camp Pendleton
MDEL <sup>1</sup>	Maximum Daily Effluent Limitation
MDL <sup>1</sup>	Method Detection Limit
MEC	Maximum Effluent Concentration
MER	Mass Emission Rate
MF	Microfiltration
mg/kg	Milligram per Kilogram
mg/L	Milligram per Liter
MGD	Million Gallons per Day
MIGR	Migration of Aquatic Organisms
ML <sup>1</sup>	Minimum Level
ml	Milliliter
ml/L	Milliliter per Liter
MRP	Monitoring and Reporting Program
MS4	Municipal Separate Storm Sewer System
NA	Not Applicable
NAV	Navigation
ND <sup>1</sup>	Not Detected
ng/kg	Nanogram per Kilogram
NOAA's	National Oceanic and Atmospheric Administration's
NOEC	No Observed Effect Concentration
NOEL	No Observed Effect Level
NPDES	National Pollutant Discharge Elimination System
NSPS	New Source Performance Standards
NTU	Nephelometric Turbidity Unit
Ocean Plan	Water Quality Control Plan for Ocean Waters of California, California Ocean Plan
000	
000	Oceanside Ocean Outfall

Abbreviation	Definition
OOOPS	Oceanside Ocean Outfall Pump Station
PAHs <sup>1</sup>	Polynuclear Aromatic Hydrocarbons
PCBs <sup>1</sup>	Polychlorinated Biphenyls
pCi/L	Picocuries per Liter
PMP <sup>1</sup>	Pollutant Minimization Program
PMSD	Percent Minimum Significant Difference
POTWs	Publicly-Owned Treatment Works
PPP	Pollution Prevention Plan
ppt	Parts per Thousand
psu	Practical Salinity Unit
QA	Quality Assurance
QAPP	Quality Assurance Project Plan
QC	Quality Control
RARE	Rare, Threatened, or Endangered Species
REC-1	Contact Water Recreation
REC-2	Non-Contact Water Recreation
RCRA	Resource Conservation and Recovery Act
RL	Reporting Level
RO	Reverse Osmosis
ROTV	Remotely Operated Towed Vehicle
ROWD	Report of Waste Discharge
RPA	Reasonable Potential Analysis
San Diego Water Board	California Regional Water Quality Control Board, San Diego Region
SBR	Sequencing Batch Reactors
SCADA	Supervisory Control and Data Acquisition
SCCWRP	Southern California Coastal Water Research Project
SHELL	Shellfish Harvesting
SMR	Self-Monitoring Report
SOPs	Standard Operating Procedures
SOU	Single Operational Upset
SPP	Spill Prevention Plan
SPWN	Spawning, Reproduction, and/or Early Development
SRP	Spill Response Plan
SRTTP	Southern Regional Tertiary Treatment Plant
SSMPs	Sanitary Sewer Management Plans
SSO <sup>1</sup>	Sanitary Sewer Overflow
State Water Board	State Water Resources Control Board
STV	Statistical Threshold Value
TAC	Test Acceptability Criteria
TBELs	Technology-Based Effluent Limitations
TCDD <sup>1</sup>	Tetrachlorodibenzodioxin
TIE <sup>1</sup>	Toxicity Identification Evaluation
TMDL	Total Maximum Daily Load
TRE <sup>1</sup>	Toxicity Reduction Evaluation
TSD	Technical Support Document
TSS	Total Suspended Solids
TST	Test of Significant Toxicity
101	1 GSt of Gigillicant Toxicity

Abbreviation	Definition
TUa <sup>1</sup>	Toxic Units Acute
TUc <sup>1</sup>	Toxic Units Chronic
UF	Ultrafiltration
μg	Microgram
μg/kg	Microgram per Kilogram
μg/L	Microgram per Liter
UM3	USEPA Modeling Application Visual Plumes
μmhos/cm	Micromhos per Centimeter
U.S.C.	United States Code
USEPA	United States Environmental Protection Agency
U.S.	United States
Water Code	California Water Code
WDRs	Waste Discharge Requirements
WET	Whole Effluent Toxicity
WILD	Wildlife Habitat
WQBELs	Water Quality-Based Effluent Limitations
ZID	Zone of Initial Dilution

See Part 2 of Attachment A (Glossary of Common Terms) for further definition.

### Part 2. - Definitions

### 30-day average

The arithmetic mean of pollutant parameter values of samples collected in a period of 30 consecutive days.

### **6-Month Median Effluent Limitation**

The highest allowable moving median of all daily discharges for any 180-day period.

### **Acute Toxicity**

a. Acute Toxicity (TUa)

Expressed in Toxic Units Acute (TUa)

TUa = 
$$\frac{100}{96 - \text{hr LC } 50\%}$$

b. Lethal Concentration 50% (LC 50)

LC 50 (percent waste giving 50% survival of test organisms) shall be determined by static or continuous flow bioassay techniques using standard marine test species as specified in Ocean Plan Appendix III. If specific identifiable substances in wastewater can be demonstrated by the discharger as being rapidly rendered harmless upon discharge to the marine environment, but not as a result of dilution, the LC 50 may be determined after the test samples are adjusted to remove the influence of those substances.

When it is not possible to measure the 96-hour LC 50 due to greater than 50 percent survival of the test species in 100 percent waste, the toxicity concentration shall be calculated by the expression:

TUa = 
$$\frac{\log (100 - S)}{1.7}$$

where:

S = percentage survival in 100% waste. If S > 99, TUa shall be reported as zero.

### **Anaerobically Digestible Material**

Inedible kitchen grease as defined in section 19216 of the Food and Agricultural Code and food material as defined in title 14, division 7, chapter 3.1, article 1, section 17582(a) (20) of the CCR.

### **Antidegradation**

Policies which ensure protection of water quality for a particular body where the water quality exceeds levels necessary to protect fish and wildlife propagation and recreation on and in the water. This also includes special protection of waters designated as outstanding natural resource waters.

### **Areas of Special Biological Significance (ASBS)**

Those areas designated by the State Water Resources Control Board (State Water Board) as ocean areas requiring protection of species or biological communities to the extent that alteration of natural water quality is undesirable. All Areas of Special Biological Significance are also classified as a subset of STATE WATER QUALITY PROTECTION AREAS.

# **Average Monthly Effluent Limitation (AMEL)**

The highest allowable average of daily discharges over a calendar month, calculated as the sum of all daily discharges measured during a calendar month divided by the number of daily discharges measured during that month.

# **Average Weekly Effluent Limitation (AWEL)**

The highest allowable average of daily discharges over a calendar week (Sunday through Saturday), calculated as the sum of all daily discharges measured during a calendar week divided by the number of daily discharges measured during that week.

### **Beneficial Uses**

The uses of water necessary for the survival or wellbeing of man, plants, and wildlife. These uses of water serve to promote the tangible and intangible economic, social, and environmental goals. "Beneficial Uses" of the waters of the State that may be protected against include, but are not limited to, domestic, municipal, agricultural and industrial supply; power generation; recreation; aesthetic enjoyment; navigation; and preservation and enhancement of fish, wildlife, and other aquatic resources or preserves. In the Basin Plan, existing beneficial uses are uses that were attained in the surface or ground water on or after November 28, 1975; and potential beneficial uses are uses that would probably develop in future years through the implementation of various control measures. "Beneficial Uses" are equivalent to "Designated Uses" under federal law. [Water Code section 13050(f)].

### **Bioaccumulation**

The accumulation of contaminants in the tissues of organisms through any route, including respiration, ingestion, or direct contact with contaminated water, sediment, food, or dredged material.

### **Biosolids**

Nutrient-rich organic materials resulting from the treatment of sewage sludge. When treated and processed, sewage sludge becomes biosolids which can be safely recycled and applied as fertilizer to sustainably improve and maintain productive soils and stimulate plant growth.

### **Brine**

Brine is the byproduct of desalinated water having a salinity concentration greater than a desalination facility's intake source water.

# **Bypass**

The intentional diversion of waste streams from any portion of a treatment facility. (40 CFR section 122.41(m)(1)(i).)

### Chlordane

Shall mean the sum of chlordane-alpha, chlordane-gamma, chlordene-alpha, chlordene-gamma, nonachlor-alpha, nonachlor-gamma, and oxychlordane.

### **Chlorinated Phenolics**

The sum of 4-chloro-3-methylphenol, 2-chlorophenol, pentachlorophenol, 2,4,5-trichlorophenol, and 2,4,6-trichlorophenol.

### **Chronic Toxicity**

Chronic toxicity is the measure of the sub-lethal effects of a discharge or ambient water sample (e.g. reduced growth or reproduction.). Certain chronic toxicity tests include an additional measurement of lethality.

### **Composite Sample**

A composite sample is defined as a combination of at least eight sample aliquots of at least 100 ml, collected at periodic intervals during the operating hours of a facility over a 24-hour period. For volatile pollutants, aliquots must be combined in the laboratory immediately before analysis. Unless otherwise authorized by the San Diego Water Board, the composite must be flow proportional; either the time interval between each aliquot or the volume of each aliquot must be proportional to either the stream flow at the time of sampling or the total stream flow since the collection of the previous aliquot. Aliquots may be collected manually or automatically. The 100 ml minimum volume of an aliquot does not apply to automatic self-purging samplers. If one day is defined as a 24-hour period other than a calendar day,

the analytical result for the 24-hour period will be considered as the result for the calendar day in which the 24-hour period ends.

# **Daily Discharge**

Daily Discharge is defined as either: (1) the total mass of the constituent discharged over the calendar day (12:00 am through 11:59 pm) or any 24-hour period that reasonably represents a calendar day for purposes of sampling (as specified in the permit), for a constituent with limitations expressed in units of mass; or (2) the unweighted arithmetic mean measurement of the constituent over the day for a constituent with limitations expressed in other units of measurement (e.g., concentration).

The daily discharge may be determined by the analytical results of a composite sample taken over the course of one day (a calendar day or other 24-hour period defined as a day) or by the arithmetic mean of analytical results from one or more grab samples taken over the course of the day.

A grab sample is an individual sample of at least 100 ml collected at a randomly selected time over a period not exceeding 15 minutes.

# **Degrade**

Degradation shall be determined by comparison of the waste field and reference site(s) for characteristic species diversity, population density, contamination, growth anomalies, debility, or supplanting of normal species by undesirable plant and animal species. Degradation occurs if there are significant differences in any of three major biotic groups, namely, demersal fish, benthic invertebrates, or attached algae. Other groups may be evaluated where benthic species are not affected, or are not the only ones affected.

### **Desalination Facility**

Desalination Facility is an industrial facility that processes water to remove salts and other components from the source water to produce water that is less saline than the source water.

### **Detected, But Not Quantified (DNQ)**

Sample results that are less than the reported Minimum Level, but greater than or equal to the laboratory's MDL. Sample results reported as DNQ are estimated concentrations.

### **Dichlorobenzenes**

Shall mean the sum of 1,2- and 1,3-dichlorobenzene.

### **Dichlorodiphenyltrichloroethane (DDT)**

Shall mean the sum of 4,4'DDT, 2,4'DDT, 4,4'DDE, 2,4'DDE, 4,4'DDD, and 2,4'DDD.

### Discharge of a Pollutant

Discharge of a pollutant means: (a) Any addition of any "pollutant" or combination of pollutants to "waters of the United States" from any "point source," or (b) Any addition of any pollutant or combination of pollutants to the waters of the "contiguous zone" or the ocean from any point source other than a vessel or other floating craft which is being used as a means of transportation. This definition includes additions of pollutants into waters of the United States from: surface runoff which is collected or channelled by man; discharges through pipes, sewers, or other conveyances owned by a State, municipality, or other person which do not lead to a treatment works; and discharges through pipes, sewers, or other conveyances, leading into privately-owned treatment works. This term does not include an addition of pollutants by any "indirect discharger." "Discharge" when used without qualification means the "discharge of a pollutant." (40 CFR section 122.2)

# **Discharge Monitoring Reports (DMRs)**

The DMRs means the U.S. Environmental Protection Agency (USEPA) uniform national form, including any subsequent additions, revisions, or modifications for the reporting of self-monitoring results by permittees. DMRs must be used by "approved States" as well as by USEPA. USEPA will supply DMRs

to any approved State upon request. The USEPA national forms may be modified to substitute the State agency name, address, logo, and other similar information, as appropriate, in place of USEPA's.

### **Downstream Ocean Waters**

Waters downstream with respect to ocean currents.

### **Dredged Material**

Any material excavated or dredged from the navigable waters of the United States, including material otherwise referred to as "spoil."

# **Enclosed Bays**

Indentations along the coast that enclose an area of oceanic water within distinct headlands or harbor works. Enclosed bays include all bays where the narrowest distance between headlands or outermost harbor works is less than 75 percent of the greatest dimension of the enclosed portion of the bay. This definition includes but is not limited to: Humboldt Bay, Bodega Harbor, Tomales Bay, Drakes Estero, San Francisco Bay, Morro Bay, Los Angeles Harbor, Upper and Lower Newport Bay, Mission Bay, and San Diego Bay.

### **Endosulfan**

The sum of endosulfan-alpha and -beta and endosulfan sulfate.

**Estuaries and Coastal Lagoons** are waters at the mouths of streams that serve as mixing zones for fresh and ocean waters during a major portion of the year. Mouths of streams that are temporarily separated from the ocean by sandbars shall be considered as estuaries. Estuarine waters will generally be considered to extend from a bay or the open ocean to the upstream limit of tidal action but may be considered to extend seaward if significant mixing of fresh and salt water occurs in the open coastal waters. The waters described by this definition include but are not limited to the Sacramento-San Joaquin Delta as defined by section 12220 of the California Water Code, Suisun Bay, Carquinez Strait downstream to Carquinez Bridge, and appropriate areas of the Smith, Klamath, Mad, Eel, Noyo, and Russian Rivers.

### **Facilities**

The Southern Regional Tertiary Treatment Plant (SRTTP); the Advanced Water Treatment Plant at Haybarn Canyon (AWT); and the associated sanitary sewer system, pump stations, and land outfalls.

### **Halomethanes**

The sum of bromoform, bromomethane (methyl bromide) and chloromethane (methyl chloride).

### HCH

The sum of the alpha, beta, gamma (lindane) and delta isomers of hexachlorocyclohexane.

### **Initial Dilution**

The process that results in the rapid and irreversible turbulent mixing of wastewater with ocean water around the point of discharge.

For a submerged buoyant discharge, characteristic of most municipal and industrial wastes that are released from the submarine outfalls, the momentum of the discharge and its initial buoyancy act together to produce turbulent mixing. Initial dilution in this case is completed when the diluting wastewater ceases to rise in the water column and first begins to spread horizontally.

For shallow water submerged discharges, surface discharges, and non-buoyant discharges, characteristic of cooling water wastes and some individual discharges, turbulent mixing results primarily from the momentum of discharge. Initial dilution, in these cases, is considered to be completed when the momentum induced velocity of the discharge ceases to produce significant mixing of the waste, or the diluting plume reaches a fixed distance from the discharge to be specified by the San Diego Water Board, whichever results in the lower estimate for initial dilution.

#### **Instantaneous Maximum Effluent Limitation**

The highest allowable value for any single grab sample or aliquot (i.e., each grab sample or aliquot is independently compared to the instantaneous maximum limitation).

### **Instantaneous Minimum Effluent Limitation**

The lowest allowable value for any single grab sample or aliquot (i.e., each grab sample or aliquot is independently compared to the instantaneous minimum limitation).

#### Interference

A discharge which, alone or in conjunction with a discharge or discharges from other sources, both:

- (1) Inhibits or disrupts the POTW, its treatment processes or operations, or its sludge processes, use or disposal; and
- (2) Therefore is a cause of a violation of any requirement of the POTW's NPDES permit (including an increase in the magnitude or duration of a violation) or of the prevention of sewage sludge use or disposal in compliance with the following statutory provisions and regulations or permits issued thereunder (or more stringent State or local regulations): section 405 of the CWA, the Solid Waste Disposal Act (SWDA) (including title II, more commonly referred to as the Resource Conservation and Recovery Act (RCRA), and including State regulations contained in any State sludge management plan prepared pursuant to subtitle D of the SWDA), the Clean Air Act, the Toxic Substances Control Act, and the Marine Protection, Research and Sanctuaries Act.

### Kelp Beds

For purposes of the bacteriological standards of the Ocean Plan, are significant aggregations of marine algae of the genera <u>Macrocystis</u> and <u>Nereocystis</u>. Kelp beds include the total foliage canopy of <u>Macrocystis</u> and <u>Nereocystis</u> plants throughout the water column.

#### Mariculture

The culture of plants and animals in marine waters independent of any pollution source.

#### Material

(a) In common usage: (1) the substance or substances of which a thing is made or composed (2) substantial; (b) For purposes of the Ocean Plan relating to waste disposal, dredging and the disposal of dredged material and fill, MATERIAL means matter of any kind or description which is subject to regulation as waste, or any material dredged from the navigable waters of the United States. See also, DREDGED MATERIAL.

### **Maximum Daily Effluent Limitation (MDEL)**

The highest allowable daily discharge of a pollutant.

### **Method Detection Limit (MDL)**

The minimum concentration of a substance that can be reported with 99 percent confidence that the measured concentration is distinguishable from method blank results, as defined in 40 CFR part 136, Attachment B.

### Minimum Level (ML)

The concentration at which the entire analytical system must give a recognizable signal and acceptable calibration point. The ML is the concentration in a sample that is equivalent to the concentration of the lowest calibration standard analyzed by a specific analytical procedure, assuming that all the method specified sample weights, volumes, and processing steps have been followed.

### **Natural Light**

Reduction of natural light may be determined by the San Diego Water Board by measurement of light transmissivity or total irradiance, or both, according to the monitoring needs of the San Diego Water Board.

### Not Detected (ND)

Those sample results less than the laboratory's MDL.

#### **Ocean Waters**

The territorial marine waters of the state as defined by California law to the extent these waters are outside of enclosed bays, estuaries, and coastal lagoons. If a discharge outside the territorial waters of the state could affect the quality of the waters of the state, the discharge may be regulated to assure no violation of the Ocean Plan will occur in ocean waters.

### **Pass Through**

A discharge which exits the POTW into waters of the United States in quantities or concentrations which, alone or in conjunction with a discharge or discharges from other sources, is a cause of a violation of any requirement of the POTW's NPDES permit (including an increase in the magnitude or duration of a violation).

#### **Percent Removal**

A percentage expression of the removal efficiency across a treatment plant for a given pollutant parameter, as determined from the average values of the raw wastewater influent pollutant concentrations to the facility and the average values of the effluent pollutant concentrations for a given time period.

### PAHs (polynuclear aromatic hydrocarbons)

The sum of acenaphthylene, anthracene, 1,2-benzanthracene, 3,4-benzofluoranthene, benzo[k]fluoranthene, 1,12-benzoperylene, benzo[a]pyrene, chrysene, dibenzo[ah]anthracene, fluorene, indeno[1,2,3-cd]pyrene, phenanthrene and pyrene.

#### PCBs (polychlorinated biphenyls)

The sum of chlorinated biphenyls whose analytical characteristics resemble those of Aroclor-1016, Aroclor-1221, Aroclor-1232, Aroclor-1242, Aroclor-1248, Aroclor-1254 and Aroclor-1260.

### Phenolic Compounds (non-chlorinated)

The sum of 2,4-dimethylphenol, 4,6-Dinitro-2-methylphenol, 2,4-dinitrophenol, 2-methylphenol, 4-methylphenol, 2-nitrophenol, 4-nitrophenol, and phenol.

#### **Pollutant**

Pollutant means dredged spoil, solid waste, incinerator residue, filter backwash, sewage, garbage, sewage sludge, munitions, chemical wastes, biological materials, radioactive materials (except those regulated under the Atomic Energy Act of 1954, as amended (42 U.S.C. 2011 et seq.)), heat, wrecked or discarded equipment, rock, sand, cellar dirt and industrial, municipal, and agricultural waste

discharged into water. It does not mean: (a) Sewage from vessels; or (b) Water, gas, or other material which is injected into a well to facilitate production of oil or gas, or water derived in association with oil and gas production and disposed of in a well, if the well used either to facilitate production or for disposal purposes is approved by authority of the State in which the well is located, and if the State determines that the injection or disposal will not result in the degradation of ground or surface water resources.

### **Pollutant Minimization Program (PMP)**

A program to reduce all potential sources of a pollutant through pollutant minimization (control) strategies, including pollution prevention measures, in order to maintain the effluent concentration at or below the effluent limitation.

## **Recycled Water**

Recycled water means water which, as a result of treatment of waste, is suitable for a direct beneficial use or a controlled use that would not otherwise occur and is therefore considered a valuable resource.

### **Reported Minimum Level**

The reported ML (also known as the Reporting Level or RL) is the ML (and its associated analytical method) chosen by the Discharger for reporting and compliance determination from the MLs included in this Order, including an additional factor if applicable as discussed herein. The MLs included in this Order correspond to approved analytical methods for reporting a sample result that are selected by the San Diego Water Board either from Appendix II of the Ocean Plan in accordance with section III.C.5.a. of the Ocean Plan or established in accordance with section III.C.5.b. of the Ocean Plan. The ML is based on the proper application of method-based analytical procedures for sample preparation and the absence of any matrix interferences. Other factors may be applied to the ML depending on the specific sample preparation steps employed. For example, the treatment typically applied in cases where there are matrix-effects is to dilute the sample or sample aliquot by a factor of ten. In such cases, this additional factor must be applied to the ML in the computation of the reported ML.

### Sanitary Sewer Overflow (SSO)

An SSO is any overflow, spill, release, discharge or diversion of untreated or partially treated wastewater from a sanitary sewer system. SSOs include: (i) Overflows or releases of untreated or partially treated wastewater that reach waters of the United States; (ii) Overflows or releases of untreated or partially treated wastewater that do not reach waters of the United States; and (iii) Wastewater backups into buildings and on private property that are caused by blockages or flow conditions within the publicly-owned portion of a sanitary sewer system.

### **SSO Spill Category**

SSO spill categories are defined as follows:

- (1) Category 1: Discharges of untreated or partially treated wastewater of any volume resulting from an enrollee's sanitary sewer system failure or flow condition that:
  - Reach surface water and/or reach a drainage channel tributary to a surface water; or
  - Reach a Municipal Separate Storm Sewer System (MS4) and are not fully captured and returned
    to the sanitary sewer system or not otherwise captured and disposed of properly. Any volume of
    wastewater not recovered from the MS4 is considered to have reached surface water unless the
    storm drain system discharges to a dedicated storm water or groundwater infiltration basin (e.g.,
    infiltration pit, percolation pond).
- (2) Category 2: Discharges of untreated or partially treated wastewater of 1,000 gallons or greater resulting from an enrollee's sanitary sewer system failure or flow condition that do not reach surface

water, a drainage channel, or a MS4 unless the entire SSO discharged to the storm drain system is fully recovered and disposed of properly.

- (3) Category 3: All other discharges of untreated or partially treated wastewater resulting from an enrollee's sanitary sewer system failure or flow condition.
- (4) Private Lateral Sewage Discharge (PLSD): Discharges of untreated or partially treated wastewater resulting from blockages or other problems within a privately-owned sewer lateral connected to the enrollee's sanitary sewer system or from other private sewer assets. PLSDs that the enrollee becomes aware of may be voluntarily reported to the California Integrated Water Quality System (CIWQS) Online SSO Database.

### Sanitary Sewer System

Any system of pipes, pump stations, sewer lines, or other conveyances, upstream of a wastewater treatment plant headworks used to collect and convey wastewater to the publicly-owned treatment facility. Temporary storage and conveyance facilities (such as vaults, temporary piping, construction trenches, wet wells, impoundments, tanks, etc.) are considered to be part of the sanitary sewer system, and discharges into these temporary storage facilities are not considered to be SSOs.

### **Severe Property Damage**

Substantial physical damage to property, damage to the treatment facilities, which causes them to become inoperable, or substantial and permanent loss of natural resources that can reasonably be expected to occur in the absence of a bypass. Severe property damage does not mean economic loss caused by delays in production. (40 CFR section 122.41(m)(1)(ii))

#### **Shellfish**

Organisms identified by the California Department of Health Services as shellfish for public health purposes (i.e., mussels, clams and oysters).

### **Significant Difference**

Defined as a statistically significant difference in the means of two distributions of sampling results at the 95 percent confidence level.

### **Six-Month Median Effluent Limitation**

See 6-Month Median above for definition of this term.

### Sludge

Any solid, semisolid, or liquid waste generated from a municipal, commercial, or industrial wastewater treatment plant, water supply treatment plant, or air pollution control facility or any other such waste having similar characteristics and effect.

#### **State Water Quality Protection Areas (SWQPAs)**

Non-terrestrial marine or estuarine areas designated to protect marine species or biological communities from an undesirable alteration in natural water quality. All AREAS OF SPECIAL BIOLOGICAL SIGNIFICANCE (ASBS) that were previously designated by the State Water Board in Resolutions 74-28, 74-32, and 75-61 are now also classified as a subset of State Water Quality Protection Areas and require special protections afforded by the Ocean Plan.

### Statistical Threshold Value (STV)

A set value that approximates the 90<sup>th</sup> percentile of the water quality distribution for a bacterial population.

### **TCDD Equivalents**

The sum of the concentrations of chlorinated dibenzodioxins (2,3,7,8-CDDs) and chlorinated dibenzofurans (2,3,7,8-CDFs) multiplied by their respective toxicity factors, as shown in the table below.

	Taviaite Fauit dans
	Toxicity Equivalence
Isomer Group	Factor
	1.0
2,3,7,8-tetra CDD	
2,3,7,8-penta CDD	0.5
2,3,7,8-hexa CDDs	0.1
2,3,7,8-hepta CDD	0.01
octa CDD	0.001
2,3,7,8 tetra CDF	0.1
1,2,3,7,8 penta CDF	0.05
2,3,4,7,8 penta CDF	0.5
2,3,7,8 hexa CDFs	0.1
2,3,7,8 hepta CDFs	0.01
octa CDF	0.001

# Thirty-Day Average

See 30-day average above for definition of this term.

### **Toxicity Identification Evaluation (TIE)**

A set of procedures conducted to identify the specific chemical(s) responsible for toxicity. These procedures are performed in three phases (characterization, identification, and confirmation) using aquatic organism toxicity tests.

### **Toxicity Reduction Evaluation (TRE)**

A study conducted in a step-wise process designed to identify the causative agents of effluent or ambient toxicity, isolate the sources of toxicity, evaluate the effectiveness of toxicity control options, and then confirm the reduction in toxicity. The first steps of the TRE consist of the collection of data relevant to the toxicity, including additional toxicity testing, and an evaluation of facility operations and maintenance practices, and best management practices. A Toxicity Identification Evaluation (TIE) may be required as part of the TRE, if appropriate. (A TIE is a set of procedures to identify the specific chemical(s) responsible for toxicity. These procedures are performed in three phases (characterization, identification, and confirmation) using aquatic organism toxicity tests.)

#### Trash

Trash means all improperly discarded solid material from any production, manufacturing, or processing operation including, but not limited to, products, product packaging, or containers constructed of plastic, steel, aluminum, glass, paper, or other synthetic or natural materials.

# **Upset**

Upset means an exceptional incident in which there is unintentional and temporary noncompliance with technology-based permit effluent limitations because of factors beyond the reasonable control of the Discharger. An upset does not include noncompliance to the extent caused by operational error, improperly designed treatment facilities, inadequate treatment facilities, lack of preventive maintenance, or careless or improper operation.

ORDER NO. R9-2019-0167 NPDES NO. CA0109347

#### Waste

As used in the Ocean Plan, waste includes a Discharger's total discharge, of whatever origin, i.e., gross, not net, discharge.

# **Water Quality Control Plans**

There are two types of water quality control plans - Basin Plans and Statewide Plans. Regional Boards adopt Basin Plans for each region based upon surface water hydrologic basin boundaries. The Regional Basin Plans designates or describes (1) existing and potential beneficial uses of ground and surface water; (2) water quality objectives to protect the beneficial uses; (3) implementation programs to achieve these objectives; and (4) surveillance and monitoring activities to evaluate the effectiveness of the water quality control plan. The Statewide Plans address water quality concerns for surface waters that overlap Regional Board boundaries, are statewide in scope, or are otherwise considered significant and contain the same four elements. Statewide Water Quality Control Plans include the Ocean Plan, the Enclosed Bays and Estuaries Plan, the Inland Surface Waters Plan, and the Thermal Plan. A water quality control plan consists of a designation or establishment for the waters within a specified area of (1) beneficial uses to be protected, (2) water quality objectives, and (3) a program of implementation needed for achieving water quality objectives [Water Code section 13050(i)].

### **Water Quality Objectives**

Numerical or narrative limits on constituents or characteristics of water designed to protect designated beneficial uses of the water. [Water Code section 13050(h)]. California's water quality objectives are established by the State and Regional Water Boards in the Water Quality Control Plans.

### **Water Quality Standards**

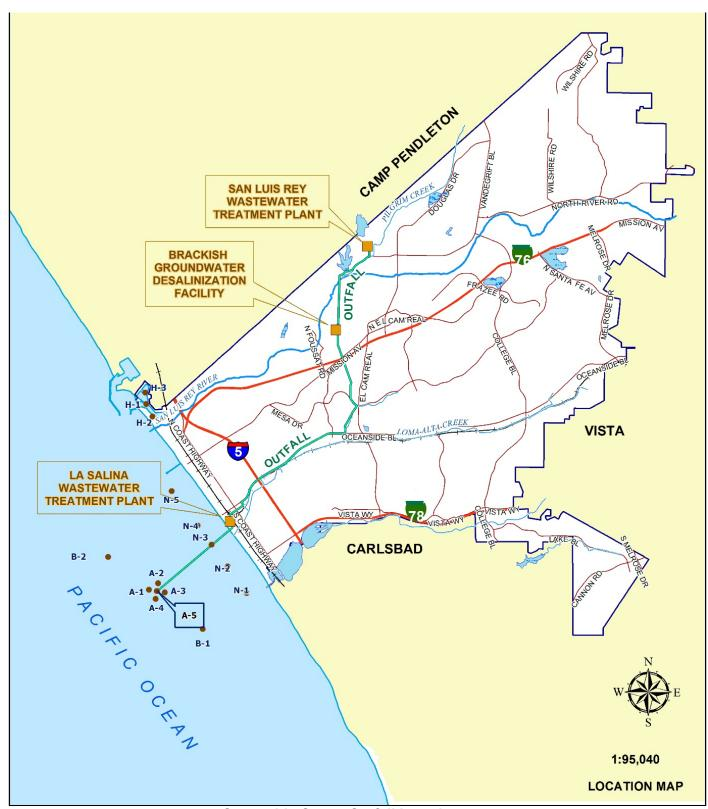
Provisions of State or federal law which consist of a designated use or uses for waters of the United States and water quality criteria for such waters based upon such uses. Water quality standards are to protect the public health or welfare, enhance the quality of water and serve the purposes of the Clean Water Act [40 CFR section 131.3(i)]. Under State law, the Water Boards establish beneficial uses and water quality objectives in their water quality control plans or basin plans. Together with an antidegradation policy, these beneficial uses and water quality objectives serve as water quality standards under the Clean Water Act. In Clean Water Act parlance, state beneficial uses are called "designated uses" and state water quality objectives are called "criteria." Throughout this Order, the relevant term is used depending on the statutory scheme.

# **ATTACHMENT B - MAPS**



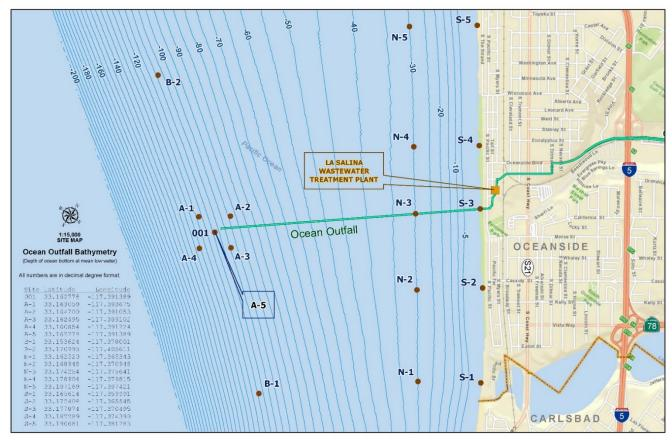
**Facility and Discharge Point Locations** 

ATTACHMENT B –MAPS B-1



**Oceanside Ocean Outfall Location** 

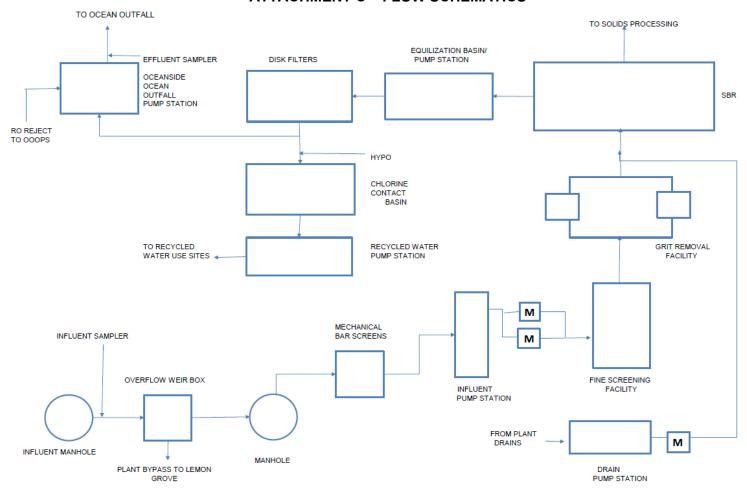
ATTACHMENT B –MAPS B-2



**Oceanside Ocean Outfall Ocean Monitoring Locations** 

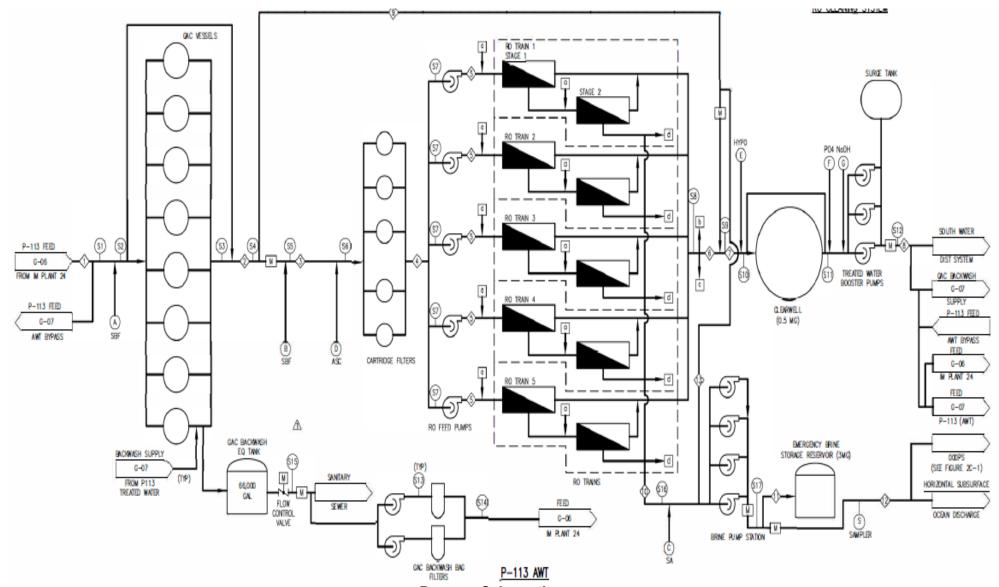
ATTACHMENT B –MAPS B-3

### ATTACHMENT C - FLOW SCHEMATICS



8/23/2019

Process Schematic Southern Regional Tertiary Treatment Plant



Process Schematic
Advanced Water Treatment Plant at Haybarn Canyon

#### ATTACHMENT D - STANDARD PROVISIONS

### I. STANDARD PROVISIONS - PERMIT COMPLIANCE

### A. Duty to Comply

- 1. The Discharger must comply with all of the terms, requirements, and conditions of this Order. Any noncompliance constitutes a violation of the Clean Water Act (CWA) and the California Water Code (Water Code) and is grounds for enforcement action; permit termination, revocation and reissuance, or modification; denial of a permit renewal application; or a combination thereof. (title 40 of the Code of Federal Regulations (40 CFR) sections 122.41(a); Water Code, sections 13261, 13263, 13265, 13268, 13000, 13001, 13304, 13350, 13385.)
- 2. The Discharger shall comply with effluent standards or prohibitions established under section 307(a) of the CWA for toxic pollutants within the time provided in the regulations that establish these standards or prohibitions, even if this Order has not yet been modified to incorporate the requirement. (40 CFR section 122.41(a)(1).)

### B. Need to Halt or Reduce Activity Not a Defense

It shall not be a defense for a Discharger in an enforcement action that it would have been necessary to halt or reduce the permitted activity in order to maintain compliance with the conditions of this Order. (40 CFR section 122.41(c).)

# C. Duty to Mitigate

The Discharger shall take all reasonable steps to minimize or prevent any discharge in violation of this Order that has a reasonable likelihood of adversely affecting human health or the environment. (40 CFR section 122.41(d).)

### D. Proper Operation and Maintenance

The Discharger shall at all times properly operate and maintain all facilities and systems of treatment and control (and related appurtenances) which are installed or used by the Discharger to achieve compliance with the conditions of this Order. Proper operation and maintenance also includes adequate laboratory controls and appropriate quality assurance procedures. This provision requires the operation of backup or auxiliary facilities or similar systems that are installed by a Discharger only when necessary to achieve compliance with the conditions of this Order. (40 CFR section 122.41(e).)

### E. Property Rights

- 1. This Order does not convey any property rights of any sort or any exclusive privileges. (40 CFR section 122.41(g).)
- 2. The issuance of this Order does not authorize any injury to persons or property or invasion of other private rights, or any infringement of State or local law or regulations. (40 CFR section 122.5(c).)

#### F. Inspection and Entry

The Discharger shall allow the California Regional Water Quality Control Board, San Diego Region (San Diego Water Board), State Water Resources Control Board (State Water Board), U.S. Environmental Protection Agency (USEPA), and/or their authorized representatives (including an authorized contractor acting as their representative), upon the presentation of

credentials and other documents, as may be required by law, to (33 U.S.C. section 1318(a)(4)(b); 40 CFR section 122.41(i); Water Code, sections 13267, 13383):

- Enter upon the Discharger's premises where a regulated facility or activity is located or conducted, or where records are kept under the conditions of this Order (33 U.S.C. section 1318(a)(4)(b)(i); 40 CFR section 122.41(i)(1); Water Code, sections 13267, 13383);
- 2. Have access to and copy, at reasonable times, any records that must be kept under the conditions of this Order (33 U.S.C. section 1318(a)(4)(b)(ii); 40 CFR section 122.41(i)(2); Water Code, sections 13267, 13383);
- 3. Inspect and photograph, at reasonable times, any facilities, equipment (including monitoring and control equipment), practices, or operations regulated or required under this Order (33 U.S.C. section 1318(a)(4)(b)(ii); 40 CFR section 122.41(i)(3); Water Code, sections 13267, 13383); and
- 4. Sample or monitor, at reasonable times, for the purposes of assuring Order compliance or as otherwise authorized by the CWA or the Water Code, any substances or parameters at any location. (33 U.S.C. section 1318(a)(4)(b); 40 CFR section 122.41(i)(4); Water Code, sections 13267, 13383.)

# G. Bypass

#### 1. Definitions

- a. "Bypass" means the intentional diversion of waste streams from any portion of a treatment facility. (40 CFR section 122.41(m)(1)(i).)
- b. "Severe property damage" means substantial physical damage to property, damage to the treatment facilities, which causes them to become inoperable, or substantial and permanent loss of natural resources that can reasonably be expected to occur in the absence of a bypass. Severe property damage does not mean economic loss caused by delays in production. (40 CFR section 122.41(m)(1)(ii).)
- Bypass not exceeding limitations. The Discharger may allow any bypass to occur which
  does not cause exceedances of effluent limitations, but only if it is for essential
  maintenance to assure efficient operation. These bypasses are not subject to the
  provisions listed in Standard Provisions Permit Compliance I.G.3, I.G.4, and I.G.5
  below. (40 CFR section 122.41(m)(2).)
- 3. Prohibition of bypass. Bypass is prohibited, and the San Diego Water Board may take enforcement action against a Discharger for bypass, unless (40 CFR section 122.41(m)(4)(i)):
  - a. Bypass was unavoidable to prevent loss of life, personal injury, or severe property damage (40 CFR section 122.41(m)(4)(i)(A));
  - b. There were no feasible alternatives to the bypass, such as the use of auxiliary treatment facilities, retention of untreated wastes, or maintenance during normal periods of equipment downtime. This condition is not satisfied if adequate back-up equipment should have been installed in the exercise of reasonable engineering judgment to prevent a bypass that occurred during normal periods of equipment downtime or preventive maintenance (40 CFR section 122.41(m)(4)(i)(B)); and

- c. The Discharger submitted notice to the San Diego Water Board as required under Standard Provisions Permit Compliance I.G.5 below. (40 CFR section 122.41(m)(4)(i)(C).)
- 4. The San Diego Water Board may approve an anticipated bypass, after considering its adverse effects, if the San Diego Water Board determines that it will meet the three conditions listed in Standard Provisions Permit Compliance I.G.3 above. (40 CFR section 122.41(m)(4)(ii).)

#### 5. Notice

- a. Anticipated bypass. If the Discharger knows in advance of the need for a bypass, it shall submit prior notice, if possible at least 10 days before the date of the bypass. The notice shall be sent to the San Diego Water Board. (40 CFR section 122.41(m)(3)(i).)
- Unanticipated bypass. The Discharger shall submit a notice of an unanticipated bypass as required in Standard Provisions - Reporting V.E below (24-hour notice). The notice shall be sent to the San Diego Water Board. (40 CFR section 122.41(m)(3)(ii).)

### H. Upset

Upset means an exceptional incident in which there is unintentional and temporary noncompliance with technology-based permit effluent limitations because of factors beyond the reasonable control of the Discharger. An upset does not include noncompliance to the extent caused by operational error, improperly designed treatment facilities, inadequate treatment facilities, lack of preventive maintenance, or careless or improper operation. (40 CFR section 122.41(n)(1).)

- 1. Effect of an upset. An upset constitutes an affirmative defense to an action brought for noncompliance with such technology-based permit effluent limitations if the requirements of Standard Provisions Permit Compliance I.H.2 below are met. No determination made during administrative review of claims that noncompliance was caused by upset, and before an action for noncompliance, is final administrative action subject to judicial review. (40 CFR section 122.41(n)(2).)
- 2. Conditions necessary for a demonstration of upset. A Discharger who wishes to establish the affirmative defense of upset shall demonstrate, through properly signed, contemporaneous operating logs or other relevant evidence that (40 CFR section 122.41(n)(3)):
  - a. An upset occurred and that the Discharger can identify the cause(s) of the upset (40 CFR section 122.41(n)(3)(i));
  - b. The permitted facility was, at the time, being properly operated (40 CFR section 122.41(n)(3)(ii));
  - c. The Discharger submitted notice of the upset as required in Standard Provisions Reporting V.E.2.b below (24-hour notice) (40 CFR section 122.41(n)(3)(iii)); and
  - d. The Discharger complied with any remedial measures required under Standard Provisions Permit Compliance I.C above. (40 CFR section 122.41(n)(3)(iv).)
- 3. Burden of proof. In any enforcement proceeding, the Discharger seeking to establish the occurrence of an upset has the burden of proof. (40 CFR section 122.41(n)(4).)

#### II. STANDARD PROVISIONS - PERMIT ACTION

### A. General

This Order may be modified, revoked and reissued, or terminated for cause. The filing of a request by the Discharger for modification, revocation and reissuance, or termination, or a notification of planned changes or anticipated noncompliance does not stay any Order condition. (40 CFR section 122.41(f).)

### B. Duty to Reapply

If the Discharger wishes to continue an activity regulated by this Order after the expiration date of this Order, the Discharger must apply for and obtain a new permit. (40 CFR section 122.41(b).)

### C. Transfers

This Order is not transferable to any person except after notice to the San Diego Water Board. The San Diego Water Board may require modification or revocation and reissuance of this Order to change the name of the Discharger and incorporate such other requirements as may be necessary under the CWA and the Water Code. (40 CFR sections 122.41(I)(3), 122.61.)

### **III. STANDARD PROVISIONS - MONITORING**

- **A.** Samples and measurements taken for the purpose of monitoring shall be representative of the monitored activity. (40 CFR section 122.41(j)(1).)
- **B.** Monitoring must be conducted according to test procedures approved under 40 CFR part 136 for the analyses of pollutants unless another method is required under 40 CFR chapter 1, subchapter N. Monitoring must be conducted according to sufficiently sensitive test methods approved under 40 CFR part 136 for the analysis of pollutants or pollutant parameters or as required under 40 CFR chapter 1, subchapter N. For the purposes of this paragraph, a method is sufficiently sensitive when:
  - 1. The method Minimum Level (ML) is at or below the level of the most stringent effluent limitation established in the permit for the measured pollutant or pollutant parameter, and either the method ML is at or below the level of the most stringent applicable water quality criterion for the measured pollutant or pollutant parameter or the method ML is above the applicable water quality criterion but the amount of the pollutant or pollutant parameter in the facility's discharge is high enough that the method detects and quantifies the level of the pollutant or pollutant parameter in the discharge; or
  - The method has the lowest ML of the analytical methods approved under 40 CFR part 136 or required under 40 CFR chapter 1, subchapter N for the measured pollutant or pollutant parameter.

In the case of pollutants or pollutant parameters for which there are no approved methods under 40 CFR part 136 or otherwise required under 40 CFR chapter 1, subchapter N, monitoring must be conducted according to a test procedure specified in this Order for such pollutants or pollutant parameters. (40 CFR sections 122.21(e)(3),122.41(j)(4), 122.44(i)(1)(iv).)

### IV. STANDARD PROVISIONS - RECORDS

**A.** The Discharger shall retain records of all monitoring information, including all calibration and maintenance records and all original strip chart recordings for continuous monitoring instrumentation, copies of all reports required by this Order, and records of all data used to

complete the application for this Order, for a period of at least three (3) years from the date of the sample, measurement, report or application. This period may be extended by request of the San Diego Water Board Executive Officer at any time. (40 CFR section 122.41(j)(2).)

- **B.** Records of monitoring information shall include:
  - 1. The date, exact place, and time of sampling or measurements (40 CFR section 122.41(j)(3)(i));
  - 2. The individual(s) who performed the sampling or measurements (40 CFR section 122.41(j)(3)(ii));
  - 3. The date(s) analyses were performed (40 CFR section 122.41(j)(3)(iii));
  - 4. The individual(s) who performed the analyses (40 CFR section 122.41(j)(3)(iv));
  - 5. The analytical techniques or methods used (40 CFR section 122.41(j)(3)(v)); and
  - 6. The results of such analyses. (40 CFR section 122.41(j)(3)(vi).)
- **C.** Claims of confidentiality for the following information will be denied (40 CFR section 122.7(b)):
  - The name and address of any permit applicant or Discharger (40 CFR section 122.7(b)(1)); and
  - 2. Permit applications and attachments, permits and effluent data. (40 CFR section 122.7(b)(2).)

#### V. STANDARD PROVISIONS - REPORTING

### A. Duty to Provide Information

The Discharger shall furnish to the San Diego Water Board, State Water Board, or USEPA within a reasonable time, any information which the San Diego Water Board, State Water Board, or USEPA may request to determine whether cause exists for modifying, revoking and reissuing, or terminating this Order or to determine compliance with this Order. Upon request, the Discharger shall also furnish to the San Diego Water Board, State Water Board, or USEPA copies of records required to be kept by this Order. (40 CFR section 122.41(h); Water Code, sections 13267, 13383.)

### B. Signatory and Certification Requirements

- All applications, reports, or information submitted to the San Diego Water Board, State Water Board, and/or USEPA shall be signed and certified in accordance with Standard Provisions – Reporting V.B.2, V.B.3, V.B.4, V.B.5, and V.B.6 below. (40 CFR section 122.41(k).)
- 2. All permit applications shall be signed by either a principal executive officer or ranking elected official. For purposes of this provision, a principal executive officer of a federal agency includes: (i) the chief executive officer of the agency, or (ii) a senior executive officer having responsibility for the overall operations of a principal geographic unit of the agency (e.g., Regional Administrators of USEPA). (40 CFR section 122.22(a)(3).).
- 3. All reports required by this Order and other information requested by the San Diego Water Board, State Water Board, or USEPA shall be signed by a person described in Standard Provisions Reporting V.B.2 above, or by a duly authorized representative of that person. A person is a duly authorized representative only if:
  - The authorization is made in writing by a person described in Standard Provisions Reporting V.B.2 above (40 CFR section 122.22(b)(1));

- b. The authorization specifies either an individual or a position having responsibility for the overall operation of the regulated facility or activity such as the position of plant manager, operator of a well or a well field, superintendent, position of equivalent responsibility, or an individual or position having overall responsibility for environmental matters for the company. (A duly authorized representative may thus be either a named individual or any individual occupying a named position.) (40 CFR section 122.22(b)(2)); and
- c. The written authorization is submitted to the San Diego Water Board and State Water Board. (40 CFR section 122.22(b)(3).)
- 4. If an authorization under Standard Provisions Reporting V.B.3 above is no longer accurate because a different individual or position has responsibility for the overall operation of the facility, a new authorization satisfying the requirements of Standard Provisions Reporting V.B.3 above must be submitted to the San Diego Water Board and State Water Board prior to or together with any reports, information, or applications, to be signed by an authorized representative. (40 CFR section 122.22(c).)
- 5. Any person signing a document under Standard Provisions Reporting V.B.2 or V.B.3 above shall make the following certification:
  - "I certify under penalty of law that this document and all attachments were prepared under my direction or supervision in accordance with a system designed to assure that qualified personnel properly gather and evaluate the information submitted. Based on my inquiry of the person or persons who manage the system or those persons directly responsible for gathering the information, the information submitted is, to the best of my knowledge and belief, true, accurate, and complete. I am aware that there are significant penalties for submitting false information, including the possibility of fine and imprisonment for knowing violations." (40 CFR section 122.22(d).)
- 6. Any person providing the electronic signature for documents described in Standard Provisions V.B.1, V.B.2, or V.B.3 that are submitted electronically shall meet all relevant requirements of Standard Provisions Reporting V.B, and shall ensure that all relevant requirements of 40 CFR part 3 (Cross-Media Electronic Reporting) and 40 CFR part 127 (NPDES Electronic Reporting Requirements) are met for that submission. (40 C.F.R section 122.22(e).)

### C. Monitoring Reports

- 1. Monitoring results shall be reported at the intervals specified in the Monitoring and Reporting Program (Attachment E) in this Order. (40 CFR section 122.41(I)(4).)
- 2. Monitoring results must be reported on a Discharge Monitoring Report (DMR) form or forms provided or specified by the San Diego Water Board or State Water Board. As of December 21, 2016, all reports and forms must be submitted electronically to the initial recipient defined in Standard Provisions Reporting V.J and comply with 40 CFR part 3, 40 CFR section 122.22, and 40 CFR part 127. (40 CFR section 122.41(I)(4)(i).)
- 3. If the Discharger monitors any pollutant more frequently than required by this Order using test procedures approved under 40 CFR part 136, or another method required for an industry-specific waste stream under 40 CFR chapter 1, subchapter N, the results of such monitoring shall be included in the calculation and reporting of the data submitted in the DMR or reporting form specified by the San Diego Water Board or State Water Board. (40 CFR section 122.41(I)(4)(ii).)

4. Calculations for all limitations, which require averaging of measurements, shall utilize an arithmetic mean unless otherwise specified in this Order. (40 CFR section 122.41(I)(4)(iii).)

### D. Compliance Schedules

Reports of compliance or noncompliance with, or any progress reports on, interim and final requirements contained in any compliance schedule of this Order, shall be submitted no later than 14 days following each schedule date. (40 CFR section 122.41(I)(5).)

### E. Twenty-Four Hour Reporting

1. The Discharger shall report any noncompliance which may endanger health or the environment. Any information shall be provided orally within 24 hours from the time the Discharger becomes aware of the circumstances. A report shall also be provided within five (5) days of the time the Discharger becomes aware of the circumstances. The report shall contain a description of the noncompliance and its cause; the period of noncompliance, including exact dates and times, and if the noncompliance has not been corrected, the anticipated time it is expected to continue; and steps taken or planned to reduce, eliminate, and prevent reoccurrence of the noncompliance.

For noncompliance events related to combined sewer overflows, sanitary sewer overflows, or bypass events, these reports must include the data described above (with the exception of time of discovery) as well as the type of event (i.e., combined sewer overflow, sanitary sewer overflow, or bypass event), type of overflow structure (e.g., manhole, combined sewer overflow outfall), discharge volume untreated by the treatment works treating domestic sewage, types of human health and environmental impacts of the event, and whether the noncompliance was related to wet weather.

As of December 21, 2020, all reports related to combined sewer overflows, sanitary sewer overflows, or bypass events: must be submitted to the San Diego Water Board and> must be submitted electronically to the initial recipient defined in Standard Provisions – Reporting V.J. The reports shall comply with 40 CFR part 3, 40 CFR section 122.22, and 40 CFR part 127. The San Diego Water Board may also require the Discharger to electronically submit reports not related to combined sewer overflows, sanitary sewer overflows, or bypass events under this section. (40 CFR section 122.41(I)(6)(i).)

- 2. The following shall be included as information that must be reported within 24 hours:
  - Any unanticipated bypass that exceeds any effluent limitation in this Order. (40 CFR section 122.41(I)(6)(ii)(A).)
  - b. Any upset that exceeds any effluent limitation in this Order. (40 CFR section 122.41(l)(6)(ii)(B).)
- 3. The San Diego Water Board may waive the above required written report on a case-by-case basis if an oral report has been received within 24 hours. (40 CFR section 122.41(I)(6)(ii)(B).)

### F. Planned Changes

The Discharger shall give notice to the San Diego Water Board as soon as possible of any planned physical alterations or additions to the permitted facility. Notice is required under this provision only when (40 CFR section 122.41(I)(1)):

- The alteration or addition to a permitted facility may meet one of the criteria for determining whether a facility is a new source in section 122.29(b) (40 CFR section 122.41(I)(1)(i)); or
- 2. The alteration or addition could significantly change the nature or increase the quantity of pollutants discharged. This notification applies to pollutants that are not subject to effluent limitations in this Order. (40 CFR section 122.41(I)(1)(ii).)

The alteration or addition could significantly change the nature or increase the quantity of pollutants discharged. This notification applies to pollutants that are subject neither to effluent limitations in this Order nor to notification requirements under section 122.42(a)(1) (see Additional Provisions—Notification Levels VII.A.1). (40 CFR section 122.41(I)(1)(ii).)

### G. Anticipated Noncompliance

The Discharger shall give advance notice to the San Diego Water Board of any planned changes in the permitted facility or activity that may result in noncompliance with this Order's requirements. (40 CFR section 122.41(I)(2).)

### H. Other Noncompliance

The Discharger shall report all instances of noncompliance not reported under Standard Provisions – Reporting V.C, V.D, and V.E above at the time monitoring reports are submitted. The reports shall contain the information listed in Standard Provision – Reporting V.E above. For noncompliance events related to combined sewer overflows, sanitary sewer overflows, or bypass events, these reports shall contain the information described in Standard Provision – Reporting V.E and the applicable required data in appendix A to 40 CFR part 127. The San Diego Water Board may also require the Discharger to electronically submit reports not related to combined sewer overflows, sanitary sewer overflows, or bypass events under this section. (40 CFR section 122.41(I)(7).)

### I. Other Information

When the Discharger becomes aware that it failed to submit any relevant facts in a permit application, or submitted incorrect information in a permit application or in any report to the San Diego Water Board, State Water Board, or USEPA, the Discharger shall promptly submit such facts or information. (40 CFR section 122.41(I)(8).)

### J. Initial Recipient for Electronic Reporting Data

The owner, operator, or the duly authorized representative is required to electronically submit NPDES information specified in appendix A to 40 CFR part 127 to the initial recipient defined in 40 CFR section 127.2(b). USEPA will identify and publish the list of initial recipients on its website and in the Federal Register, by State and by NPDES data group [see 40 CFR section 127.2(c)]. USEPA will update and maintain this listing. (40 CFR section 122.41(l)(9).)

#### VI. STANDARD PROVISIONS - ENFORCEMENT

The San Diego Water Board is authorized to enforce the terms of this permit under several provisions of the Water Code, including, but not limited to, sections 13268, 13385, 13386, and 13387.

#### VII. ADDITIONAL PROVISIONS - NOTIFICATION LEVELS

**Publicly-Owned Treatment Works (POTWs)** - All POTWs shall provide adequate notice to the San Diego Water Board of the following (40 CFR section 122.42(b)):

- **A.** Any new introduction of pollutants into the POTW from an indirect discharger that would be subject to sections 301 or 306 of the CWA if it were directly discharging those pollutants (40 CFR section 122.42(b)(1)); and
- **B.** Any substantial change in the volume or character of pollutants being introduced into that POTW by a source introducing pollutants into the POTW at the time of adoption of this Order. (40 CFR section 122.42(b)(2).)
- **C.** Adequate notice shall include information on the quality and quantity of effluent introduced into the POTW as well as any anticipated impact of the change on the quantity or quality of effluent to be discharged from the POTW. (40 CFR section 122.42(b)(3).)

### ATTACHMENT E - MONITORING AND REPORTING PROGRAM

### **CONTENTS**

I.	General Monitoring Provisions	E-3
II.	Monitoring Locations	
III.	Core Monitoring Requirements	E-6
IV.	Receiving Water Monitoring Requirements	E-16
	A. Surf Zone Water Quality Monitoring Requirements	
	B. Nearshore and Offshore Water Quality Monitoring Requirements	E-17
	C. Benthic Monitoring Requirements	E-19
	D. Fish and Macroinvertebrates Monitoring Requirements	E-24
	E. California Environmental Data Exchange Network	
	F. Receiving Water Status and Trends	E-28
V.	Regional Monitoring Requirements	E-29
	A. Kelp Bed Canopy Monitoring Requirements	E-30
	B. Southern California Bight Monitoring Program Participation Requirements	E-31
VI.	Special Studies Requirements	
	A. Climate Change Action Plan	
	B. Plume Tracking Monitoring Program	
VII.	Reporting Requirements	
	A. General Monitoring and Reporting Requirements	
	B. Self-Monitoring Reports (SMRs)	
	C. Discharge Monitoring Reports (DMRs)	
	D. Other Reports	E-37
	TABLES	
Tab	le E-1. Monitoring Station Locations <sup>1</sup>	E-4
Tab	le E-2. Influent Monitoring at Monitoring Location INF-001 <sup>1</sup>	E-6
	le E-3. Effluent Monitoring at Monitoring Location EFF-001 (SRTTP and AWT) <sup>1</sup>	
	le E-4. Effluent Monitoring at Monitoring Location EFF-002 (SRTTP) <sup>1</sup>	
	le E-5. Effluent Monitoring at Monitoring Location EFF-003 (AWT) <sup>1</sup>	
Tab	le E-6. Surf Zone Water Quality Monitoring <sup>1</sup>	E-17
Tab	le E-7. Nearshore and Offshore Water Quality Monitoring Requirements <sup>1</sup>	E-18
Tab	le E-8. List of Parameters to Characterize Sediment Contamination Exposure and Effect1	E-21
	le E-9. List of Parameters to Characterize Fish Tissue <sup>1</sup>	
Tab	le E-10. Monitoring Periods and Reporting Schedule	E-35
Tab	le E-11. Other Reports	E-38

### ATTACHMENT E - MONITORING AND REPORTING PROGRAM (MRP)

Section 308 of the federal Clean Water Act (CWA) and sections 122.41(h), (j)-(l), 122.44(i), and 122.48 of title 40 of the Code of Federal Regulations (40 CFR) require that all National Pollutant Discharge Elimination System (NPDES) permits specify monitoring and reporting requirements. California Water Code (Water Code) sections 13267 and 13383 also authorize the California Regional Water Quality Control Board, San Diego Region (San Diego Water Board) to establish monitoring, inspection, entry, reporting, and recordkeeping requirements. Pursuant to this authority, this MRP establishes conditions for the Marine Corps Base, Camp Pendleton (Discharger) to conduct routine or episodic self-monitoring of the discharges regulated under this Order at specified effluent and receiving water monitoring locations. The MRP requires the Discharger to report the results to the San Diego Water Board with information necessary to evaluate discharge characteristics and compliance status.

The purpose of the MRP is to determine and ensure compliance with effluent limitations and other requirements established in this Order, assess treatment efficiency, characterize effluents, and characterize the receiving water and the effects of the discharge on the receiving water. The MRP also specifies requirements concerning the proper use, maintenance, and installation of monitoring equipment and methods, and the monitoring type intervals and frequency necessary to yield data that are representative of the activities and discharges regulated under this Order.

Each monitoring section contains an introductory paragraph summarizing why the monitoring is needed and the key management questions the monitoring is designed to answer. In developing the list of key management questions, the San Diego Water Board considered four basic types of information for each question:

- (1) Management Information Need Why does the San Diego Water Board need to know the answer?
- (2) Monitoring Criteria What monitoring will be conducted for deriving an answer to the question?
- (3) Expected Product How should the answer be expressed and reported?
- (4) Possible Management Actions What actions will be potentially influenced by the answer?

The framework for this monitoring program has three components that comprise a range of spatial and temporal scales: 1. core monitoring, 2. regional monitoring, and 3. special studies.

- 1. Core monitoring consists of the basic site-specific monitoring necessary to measure compliance with individual effluent limits and/or impacts to receiving water quality. Core monitoring is typically conducted in the immediate vicinity of the discharge by examining local scale spatial effects.
- 2. Regional monitoring provides information necessary to make assessments over large areas and serves to evaluate cumulative effects of all anthropogenic inputs. Regional monitoring data also assists in the interpretation of core monitoring studies. In the event that a regional monitoring effort takes place during the permit cycle in which the MRP does not specifically address regional monitoring, the San Diego Water Board may allow relief from aspects of core monitoring components in order to encourage participation pursuant to section V of this MRP.
- 3. Special studies are directed monitoring efforts designed in response to specific management or research questions identified through either core or regional monitoring programs. Often, they are used to help understand core or regional monitoring results, where a specific environmental process is not well understood, or to address unique issues of local importance.

#### I. GENERAL MONITORING PROVISIONS

- **A.** Samples and measurements taken as required herein shall be representative of the volume and nature of the monitored discharge. All samples shall be taken at the monitoring points specified in section II, Table E-1 and, unless otherwise specified, before the monitored flow joins or is diluted by any other waste stream, body of water, or substance. Monitoring points shall not be changed without notification to and the approval of the San Diego Water Board.
- **B.** All monitoring instruments and devices used by the Discharger to fulfill the prescribed monitoring program shall be properly maintained and calibrated as necessary to ensure their continued accuracy. Appropriate flow measurement devices and methods consistent with accepted scientific practices shall be selected and used to ensure the accuracy and reliability of measurements of the volume of monitored discharges. The flow measurement devices shall be installed, calibrated at least once per year (i.e., no more than 12 months between calibrations) or more frequently, and maintained to ensure that the accuracy of the measurement is consistent with the accepted capability of that type of device. The flow measurement devices selected shall be capable of measuring flows with a maximum deviation of less than ±5 percent from true discharge rates throughout the range of expected discharge volumes.
- C. Monitoring must be conducted according to U.S. Environmental Protection Agency (USEPA) test procedures approved at 40 CFR part 136, Guidelines Establishing Test Procedures for the Analysis of Pollutants Under the CWA as amended, or unless other test procedures are specified in this Order and attachments thereof or an alternative test procedure (ATP) approved by USEPA, or by the San Diego Water Board when there are no methods specified for a pollutant at 40 CFR part 136.
- Data produced and reports submitted pursuant to this Order shall be generated by a laboratory accredited by the State of California Environmental Laboratory Accreditation Program (ELAP). The laboratory must hold a valid certificate of accreditation for the analytical test method specified in 40 CFR 136, an ATP approved by USEPA, or by the San Diego Water Board when there are no methods specified for a pollutant at 40 CFR part 136. The laboratory must include quality assurance/quality control data in all data reports required by this Order and submit electronic data as required by the San Diego Water Board. Data generated using field tests is exempt pursuant to California Water Code Section 13176. Additional information on ELAP can be accessed at: <a href="http://www.waterboards.ca.gov/drinking\_water/certlic/labs/index.shtml">http://www.waterboards.ca.gov/drinking\_water/certlic/labs/index.shtml</a>.
- **E.** Records of monitoring information shall include information required under Standard Provision, Attachment D, section IV of this Order.
- **F.** The Discharger shall have, and implement, an acceptable written quality assurance (QA) plan for laboratory analyses. Duplicate chemical analyses must be conducted on a minimum of 10 percent of the samples or at least one sample per month, whichever is greater. A similar frequency shall be maintained for analyzing spiked samples. The Discharger should have a success rate equal or greater than 80 percent.
- **G.** When requested by USEPA or the San Diego Water Board, the Discharger will participate in the NPDES Discharge Monitoring Report QA (DMR-QA) performance study. If the DMR-QA is not requested, the Discharger shall submit the most recent Water Pollution Performance Evaluation Study. The Discharger shall ensure that the results of the DMR-QA Study or the most recent Water Pollution Performance Evaluation Study are submitted annually by December 31 to the State Water Resources Control Board at the following address:

State Water Resources Control Board Quality Assurance Program Officer Office of Information Management and Analysis State Water Resources Control Board 1001 I Street. Sacramento. CA 95814

- H. Analysis for toxic pollutants, including chronic toxicity, with effluent limitations or performance goals based on water quality objectives and criteria of the Water Quality Control Plan for the San Diego Basin (Basin Plan) and the Water Quality Control Plan for Ocean Waters of California, California Ocean Plan (Ocean Plan) shall be conducted in accordance with procedures described in the Ocean Plan and restated in this MRP.
- I. The Discharger shall ensure that analytical procedures used to evaluate compliance with effluent limitations or performance goals established in this Order use minimum levels (ML) no greater than the applicable effluent limitations or performance goals and are consistent with the requirements of 40 CFR part 136, or otherwise approved by USEPA and authorized by the San Diego Water Board. If no authorized ML value is below the effluent limitation, then the method must achieve an ML no greater than the lowest ML value provided in 40 CFR part 136.

#### II. MONITORING LOCATIONS

The Discharger shall establish the following monitoring locations to demonstrate compliance with the effluent limitations, discharge specifications, and other requirements in this Order:

Table E-1. Monitoring Station Locations<sup>1</sup>

T		
Discharge Point Name	Monitoring Location Name	Monitoring Location Description <sup>2</sup>
	INF-001	At a location where all influent flows to the Southern Regional Tertiary Treatment Plant (SRTTP) are accounted for in monitoring events; upstream of any in-plant return flows; and where representative samples of influent can be collected.
001	EFF-001	At a location where representative samples of commingled effluent from the SRTTP and the Advanced Water Treatment Plant at Haybarn Canyon (AWT) can be collected, prior to commingling with other discharges contributing to the Oceanside Ocean Outfall (OOO).
	EFF-002	Downstream of any in-plant return flows at the SRTTP where representative samples of effluent treated solely at the SRTTP can be collected, prior to commingling with other discharges contributing to the OOO. (approximately: 33°9'46" N 117°23'28" W)
	EFF-003	At a location where a representative sample of waste brine from the AWT to the Brine Storage Reservoir or the 16-inch diameter land outfall can be obtained, prior to commingling with other discharges contributing to the OOO.
		SURF ZONE STATIONS
	S1	Surf zone, 5,500 feet south of the outfall (approximately: 33°09'56"N 117°21'36"W).
	S2	Surf zone, 2,500 feet south of the outfall (approximately: 33°10'21"N 117°21'56"W).
	S3	Surf zone; at the outfall (approximately: 33°10'40"N 117°22'14"W).
	S4	Surf zone, 2,000 feet north of the outfall (approximately: 33°10'56"N 117°22'28"W).
	S5	Surf zone, 5,800 feet north of the outfall (approximately: 33°11'27"N 117°22'54"W).
	S6	To be determined by the San Diego Water Board based on the results of the Plume  Tracking Monitoring Program
	S7	To be determined by the San Diego Water Board based on the results of the Plume Tracking Monitoring Program

Discharge Point Name	Monitoring Location Name  Monitoring Location Description <sup>2</sup>								
	NEARSHORE STATIONS								
	N1	Opposite S1, at the 30-foot depth contour, mean lower low water (MLLW) (approximately: 33°09'45"N 117°21'55"W).							
	N2	Opposite S2, at the 30-foot depth contour, MLLW (approximately: 33°10'08"N 117°22'15"W).							
	N3	Opposite S3, at the 30-foot depth contour, MLLW (approximately: 33°10'27"N 117°22'32"W).							
	N4	Opposite S4, at the 30-foot depth contour, MLLW (approximately: 33°10'44"N 117°22'47"W).							
	N5	Opposite S5, at the 30-foot depth contour, MLLW (approximately: 33°11'14"N 117°23'15"W).							
	N6	To be determined by the San Diego Water Board based on the results of the Plume Tracking Monitoring Program							
	N7	To be determined by the San Diego Water Board based on the results of the Plume Tracking Monitoring Program							
		OFFSHORE STATIONS							
	A1	Northwest corner of a 1,000 ft x 1,000 ft square having one side parallel to shore and the intersection of its diagonals at the seaward end of the outfall (approximately: 33°09'47"N 117°23'37"W).							
	Northeast corner of a 1,000 ft x 1,000 ft square having one side parallel to shore and the intersection of its diagonals at the seaward end of the outfall (approximately: 33°09'53"N 117°23'28"W).								
	А3	Southeast corner of a 1,000 ft x 1,000 ft square having one side parallel to shore and the intersection of its diagonals at the seaward end of the outfall (approximately: 33°09'45"N 117°23'21"W).							
	A4	Southwest corner of a 1,000 ft x 1,000 ft square having one side parallel to shore and the intersection of its diagonals at the seaward end of the outfall (approximately: 33°09'39"N 117°23'30"W).							
	A5	At the seaward end of the outfall (approximately: 33°09'46"N 117°23'29"W).							
	B1	One mile downcoast from the outfall, and over the same depth contour as Station A5 (approximately: 33°09'13"N 117°22'41"W).							
	B2	One mile upcoast from the outfall and over the same depth contour as Station A5 (approximately: 33°10'16"N 117°24'20"W).							
		TRAWL STATIONS							
	Т3	Begin trawl slightly downcoast of station A5, first trawl to be away from station heading downcoast along the 100-foot depth (MLLW) contour							
	T4	Begin trawl slightly downcoast of station B1, first trawl to be away from station heading downcoast along the 100-foot depth (MLLW) contour							
	Т5	Begin trawl slightly upcoast of station B2, first trawl to be away from station heading upcoast along the 100-foot depth (MLLW) contour.							
		RIG FISHING STATIONS							
	RF1	8,000 feet northeast of the outfall (approximately: 33°08'52"N 117°22'22"W).							
	RF2	At the seaward end of outfall (approximately: 33°09'46"N 117°23'29"W).							
	RF3	8,000 feet southeast of the outfall (approximately: 33°10'59"N 117°24'09"W).							

<sup>1</sup> See Attachment A for definitions of abbreviations and a glossary of common terms used in this Order.

<sup>&</sup>lt;sup>2</sup> The North latitude and West longitude information in Table E-1 are approximate for administrative purposes.

# **III.** Core Monitoring Requirements

### A. Influent Monitoring Requirements

Influent monitoring is the collection and analysis of samples or measurements of wastewater prior to the treatment processes. Influent monitoring of a wastewater stream prior to entering the treatment plant is necessary to address the following question:

- (1) Is the source control program effectively controlling pollutant loads from non-residential facilities?
- (2) What is the frequency of unexpected non-residential pollutants (or pollutants loads) which can cause or contribute to an upset in the wastewater process?
- (3) Is the influent inhibiting or disrupting the plant, its treatment processes or operations, or its sludge processes, use, or disposal?
- (4) Is the SRTTP complying with permit conditions including, but not limited to, biochemical oxygen demand (5-day @ 20 °C) (BOD₅) and total suspended solids (TSS) percent removal limitations?

The Discharger shall monitor the influent at Monitoring Location INF-001 as follows:

Table E-2. Influent Monitoring at Monitoring Location INF-001<sup>1</sup>

Parameter	Units	Sample Type	Minimum Sampling Frequency	Required Analytical Test Method
Flow	million gallons per day (MGD)	Recorder/Totalizer	Continuous	
BOD <sub>5</sub>	milligram per liter (mg/L)	24-hr Composite	1/Day <sup>2</sup>	3
TSS	mg/L	24-hr Composite	1/Day <sup>2</sup>	3
Oil and Grease	mg/L	Grab	1/Month	3

<sup>&</sup>lt;sup>1</sup> See Attachment A for definitions of abbreviations and a glossary of common terms used in this Order.

### **B.** Effluent Monitoring Requirements

Effluent monitoring is the collection and analysis of samples or measurements of effluents, after all treatment processes, to determine and quantify contaminants and to demonstrate compliance with applicable effluent limitations, standards, and other requirements of this Order.

Effluent monitoring is necessary to address the following questions:

- (1) Does the effluent comply with permit effluent limitations, performance goals, and other requirements of this Order, thereby ensuring that water quality standards are achieved in the receiving water?
- (2) What is the mass of constituents that are discharged daily, monthly, or annually?
- (3) Is the effluent concentration or mass changing over time?
- (4) Are the Facilities being properly operated and maintained to ensure compliance with the conditions of this Order?

<sup>&</sup>lt;sup>2</sup> Applies 5 days per week, except 7 days per week for at least 1 week during July or August of each year.

<sup>&</sup>lt;sup>3</sup> As required under 40 CFR part 136.

1. The Discharger shall monitor the effluent at Monitoring Location EFF-001 (Discharge Point No. 001) as follows:

Table E-3. Effluent Monitoring at Monitoring Location EFF-001 (SRTTP and AWT)<sup>1</sup>

Parameter	Units	Sample Type	Minimum Sampling Frequency	Required Analytical Test Method
Flow	MGD	Recorder/Totalizer	Continuous	
Temperature	°C	Grab	1/Week	2
Dissolved Oxygen	mg/L	Grab	1/Week	2
Specific Electrical Conductivity (@ 25°C)	micromhos per centimeter (µmhos/cm)	Grab	1/Month	2
Fecal Coliform	CFU/100 mL	Grab	1/Quarter <sup>4</sup>	2
Enterococci	CFU/100 mL	Grab	1/Quarter <sup>4</sup>	2
Nitrogen, Total	mg/L	24-hr Composite	1/Quarter	2
Phosphorus, Total (as P)	mg/L	24-hr Composite	1/Quarter	2
			MARINE AQUATIC LIF	E
Arsenic, Total Recoverable	microgram per liter (µg/L)	24-hr Composite	2/Year <sup>5,6</sup>	2
Cadmium, Total Recoverable	μg/L	24-hr Composite	2/Year <sup>5,6</sup>	2
Chromium (VI), Total Recoverable <sup>7</sup>	μg/L	24-hr Composite	2/Year <sup>5,6</sup>	2
Copper, Total Recoverable	μg/L	24-hr Composite	2/Year <sup>5,6</sup>	2
Lead, Total Recoverable	μg/L	24-hr Composite	2/Year <sup>5,6</sup>	2
Mercury, Total Recoverable	μg/L	24-hr Composite	2/Year <sup>5,6</sup>	2
Nickel, Total Recoverable	μg/L	24-hr Composite	2/Year <sup>5,6</sup>	2
Selenium, Total Recoverable	μg/L	24-hr Composite	2/Year <sup>5,6</sup>	2
Silver, Total Recoverable	μg/L	24-hr Composite	2/Year <sup>5,6</sup>	2
Zinc, Total Recoverable	μg/L	24-hr Composite	2/Year <sup>5,6</sup>	2
Cyanide, Total	μg/L	24-hr Composite	2/Year <sup>5,6</sup>	2,8
Total Chlorine Residual	μg/L	Continuous	Continuous <sup>5,9</sup>	2
Ammonia Nitrogen, Total (as N)	mg/L	24-hr Composite	1/Month <sup>5,6</sup>	2
Chronic Toxicity	"Pass"/"Fail" (Test of Significant Toxicity) <sup>10</sup>	24-hr Composite	1/Quarter	11
Phenolic Compounds (nonchlorinated) <sup>1</sup>	μg/L	24-hr Composite	2/Year <sup>5,6</sup>	2
Phenolic Compounds (chlorinated) <sup>1</sup>	μg/L	24-hr Composite	2/Year <sup>5,6</sup>	2
Endosulfan <sup>1</sup>	μg/L	24-hr Composite	2/Year <sup>5,6</sup>	2
Endrin	μg/L	24-hr Composite	2/Year <sup>5,6</sup>	2
HCH <sup>1</sup>	μg/L	24-hr Composite	2/Year <sup>5,6</sup>	2
Radioactivity (alpha and beta particles)	picocuries per liter (pCi/L)	24-hr Composite	2/Year <sup>5,6</sup>	2
TABLE 3 PARAME	TERS FOR PROT	ECTION OF HUMAN	HEALTH - NONCARC	INOGENS
Acrolein	μg/L	Grab	2/Year <sup>5,6</sup>	2
Antimony, Total Recoverable	μg/L	24-hr Composite	2/Year <sup>5,6</sup>	2

Parameter	Units	Sample Type	Minimum Sampling Frequency	Required Analytical Test Method
Bis (2-chloroethoxy) Methane	μg/L	24-hr Composite	2/Year <sup>5,6</sup>	2
Bis (2-chloroisopropyl) Ether	μg/L	24-hr Composite	2/Year <sup>5,6</sup>	2
Chlorobenzene	μg/L	Grab	2/Year <sup>5,6</sup>	2
Chromium (III), Total Recoverable <sup>7</sup>	μg/L	24-hr Composite	2/Year <sup>5,6</sup>	2
Di-n-butyl Phthalate	μg/L	24-hr Composite	2/Year <sup>5,6</sup>	2
Dichlorobenzenes <sup>1</sup>	μg/L	Grab	2/Year <sup>5,6</sup>	2
Diethyl Phthalate	μg/L	24-hr Composite	2/Year <sup>5,6</sup>	2
Dimethyl Phthalate	μg/L	24-hr Composite	2/Year <sup>5,6</sup>	2
4,6-dinitro-2-methylphenol	μg/L	24-hr Composite	2/Year <sup>5,6</sup>	2
2,4-dinitrophenol	μg/L	24-hr Composite	2/Year <sup>5,6</sup>	2
Ethylbenzene	μg/L	Grab	2/Year <sup>5,6</sup>	2
Fluoranthene	μg/L	24-hr Composite	2/Year <sup>5,6</sup>	2
Hexachlorocyclopentadiene	μg/L	24-hr Composite	2/Year <sup>5,6</sup>	2
Nitrobenzene	μg/L	24-hr Composite	2/Year <sup>5,6</sup>	2
Thallium, Total Recoverable	μg/L	24-hr Composite	2/Year <sup>5,6</sup>	2
Toluene	μg/L	Grab	2/Year <sup>5,6</sup>	2
Tributyltin	μg/L	24-hr Composite	2/Year <sup>5,6</sup>	2
1,1,1-trichloroethane	μg/L	Grab	2/Year <sup>5,6</sup>	2
		_	AN HEALTH - CARCIN	OGENS
Acrylonitrile	μg/L	Grab	2/Year <sup>5,6</sup>	2
Aldrin	μg/L	24-hr Composite	1/Quarter <sup>5,6</sup>	2
Benzene	μg/L	Grab	2/Year <sup>5,6</sup>	2
Benzidine	μg/L	24-hr Composite	2/Year <sup>5,6</sup>	2
Beryllium, Total Recoverable	μg/L	24-hr Composite	1/Quarter <sup>5,6</sup>	2
Bis (2-chloroethyl) Ether	μg/L	24-hr Composite	2/Year <sup>5,6</sup>	2
Bis (2-ethlyhexyl) Phthalate	μg/L	24-hr Composite	2/Year <sup>5,6</sup>	2
Carbon Tetrachloride	μg/L	Grab	2/Year <sup>5,6</sup>	2
Chlordane <sup>1</sup>	μg/L	24-hr Composite	2/Year <sup>5,6</sup>	2
Chlorodibromomethane	μg/L	Grab	2/Year <sup>5,6</sup>	2
Chloroform	μg/L	Grab	2/Year <sup>5,6</sup>	2
Dichlorodiphenyltrichloroethane (DDT)¹	μg/L	24-hr Composite	2/Year <sup>5,6</sup>	2
1,4-dichlorobenzene	μg/L	Grab	2/Year <sup>5,6</sup>	2
3,3'-dichlorobenzidine	μg/L	24-hr Composite	2/Year <sup>5,6</sup>	2
1,2-dichloroethane	μg/L	Grab	2/Year <sup>5,6</sup>	2
1,1-dichloroethylene	μg/L	Grab	2/Year <sup>5,6</sup>	2
Dichlorobromomethane	μg/L	Grab	2/Year <sup>5,6</sup>	2
Dichloromethane	μg/L	Grab	2/Year <sup>5,6</sup>	2
1,3-dichloropropene	μg/L	Grab	2/Year <sup>5,6</sup>	2
Dieldrin	μg/L μg/L	24-hr Composite	1/Quarter <sup>5,6</sup>	2
2,4-dinitrotoluene	μg/L μg/L	24-hr Composite	2/Year <sup>5,6</sup>	2
1,2-diphenylhydrazine	μg/L μg/L	24-hr Composite	2/Year <sup>5,6</sup>	2
Halomethanes <sup>1</sup>		Grab	2/Year <sup>5,6</sup>	2
i iaioillettialles	μg/L	Glab	Z/ 1 eal °,°	_

Parameter	Units	Sample Type	Minimum Sampling Frequency	Required Analytical Test Method
Heptachlor	μg/L	24-hr Composite	1/Quarter 5,6	2
Heptachlor Epoxide	μg/L	24-hr Composite	1/Quarter <sup>5,6</sup>	2
Hexachlorobenzene	μg/L	24-hr Composite	1/Quarter <sup>5,6</sup>	2
Hexachlorobutadiene	μg/L	24-hr Composite	2/Year <sup>5,6</sup>	2
Hexachloroethane	μg/L	24-hr Composite	2/Year <sup>5,6</sup>	2
Isophorone	μg/L	24-hr Composite	2/Year <sup>5,6</sup>	2
N-nitrosodimethylamine	μg/L	24-hr Composite	2/Year <sup>5,6</sup>	2
N-nitrosodi-N-propylamine	μg/L	24-hr Composite	2/Year <sup>5,6</sup>	2
N-nitrosodiphenylamine	μg/L	24-hr Composite	2/Year <sup>5,6</sup>	2
Polynuclear Aromatic Hydrocarbons (PAHs) <sup>1</sup>	μg/L	24-hr Composite	1/Quarter <sup>5,6</sup>	2
Polychlorinated Biphenyls (PCBs) <sup>1</sup>	μg/L	24-hr Composite	1/Quarter <sup>5,6</sup>	2
TCDD equivalents <sup>1</sup>	μg/L	24-hr Composite	1/Quarter <sup>5,6</sup>	2
1,1,2,2-tetrachloroethane	μg/L	Grab	2/Year <sup>5,6</sup>	2
Tetrachloroethylene	μg/L	Grab	2/Year <sup>5,6</sup>	2
Toxaphene	μg/L	24-hr Composite	1/Quarter 5,6	2
Trichloroethylene	μg/L	Grab	2/Year <sup>5,6</sup>	2
1,1,2-trichloroethane	μg/L	Grab	2/Year <sup>5,6</sup>	2
2,4,6-trichlorophenol	μg/L	24-hr Composite	2/Year <sup>5,6</sup>	2
Vinyl Chloride	μg/L	Grab	2/Year <sup>5,6</sup>	2

<sup>&</sup>lt;sup>1</sup> See Attachment A for definitions of abbreviations and a glossary of common terms used in this Order.

- <sup>3</sup> The Discharger shall monitor the effluent on the same day as the receiving water monitoring for the same parameter.
- <sup>4</sup> The Discharger shall calculate and report the MER of the constituent for each sample taken. The MER shall be calculated in accordance with section VII.I.4 of this Order.
- The minimum frequency of monitoring for this constituent is automatically increased to twice the minimum frequency specified, if any analysis for this constituent yields a result higher than the applicable effluent limitation or performance goal specified in this Order. The increased minimum frequency of monitoring shall remain in effect until the results of a minimum of four consecutive analyses for this constituent are below all applicable effluent limitations or performance goals specified in this Order.
- <sup>6</sup> The Discharger may, at their option, meet this performance goal as a total chromium performance goal and monitor for total recoverable chromium in lieu of total recoverable chromium (III) or total recoverable chromium (VI).
- If a Discharger can demonstrate to the satisfaction of the San Diego Water Board (subject to USEPA approval) that an analytical method is available to reliably distinguish between strongly and weakly complexed cyanide, performance goals may be evaluated with the combined measurement of free cyanide, simple alkali metals cyanides, and weakly complexed organometallic cyanide complexes. In order for the analytical method to be acceptable, the recovery of free cyanide from metal complexes must be comparable to that achieved by the approved method in 40 CFR part 136, as revised May 14, 1999.
- Monitoring of total chlorine residual is not required on days when none of the treatment units that are subject to this Order use chlorine for disinfection. If only one sample is collected for total chlorine residual analysis on a particular day, that sample must be collected at the time when the concentration of total chlorine residual in the discharge would be expected to be greatest. The times of chlorine discharges on the days that samples are collected, and the time at which samples are collected, shall be reported.
- 9 For compliance determination, chronic toxicity results shall be reported as "Pass" or "Fail". For monitoring purpose only, chronic toxicity results shall also include "Percent Effect."
- <sup>10</sup> As specified in section VII.L of this Order and section III.C of this MRP (Attachment E).
- <sup>11</sup> If the effluent is in compliance with the chronic toxicity effluent limitation contained in Section IV.A.1, Table 4 of this Order for ten consecutive routine monitoring events, the Discharger may submit a request to the San Diego Water Board to decrease the

<sup>&</sup>lt;sup>2</sup> As required under 40 CFR part 136.

minimum sampling frequency for chronic toxicity from quarterly to semiannually. If during the reduced frequency the effluent is not in compliance with the chronic toxicity effluent limitation, the frequency is atomically increased back to once per quarter.

# 2. The Discharger shall monitor the effluent at Monitoring Location EFF-002 as follows:

Table E-4. Effluent Monitoring at Monitoring Location EFF-002 (SRTTP)<sup>1</sup>

Parameter	Units	Sample Type	Minimum Sampling Frequency	Required Analytical Test Method
Flow	MGD	Calculated	Continuous	
BOD <sub>5</sub>	mg/L	24-hr Composite	1/Day <sup>2,3,4</sup>	5
Carbonaceous Biochemical Oxygen Demand (5-Day @ 20°C) (CBOD <sub>5</sub> )	mg/L	24-hr Composite	1/Month <sup>3</sup>	5
TSS	mg/L	24-hr Composite	1/Day <sup>2,3,4</sup>	5
рН	standard units	Grab	1/Day <sup>2</sup>	5
Oil and Grease	mg/L	Grab	1/Month <sup>3</sup>	5
Settleable Solids	milliliter per liter (ml/L)	Grab	1/Day²	5
Turbidity	nephelometric turbidity unit (NTU)	Grab	1/Week	5

<sup>1</sup> See Attachment A for definitions of abbreviations and a glossary of common terms used in this Order.

### The Discharger shall monitor the effluent at Monitoring Location EFF-003 as follows:

Table E-5. Effluent Monitoring at Monitoring Location EFF-003 (AWT)<sup>1</sup>

Parameter	Units	Sample Type	Minimum Sampling Frequency	Required Analytical Test Method
Flow	MGD	Recorder/Totalizer	Continuous	
TSS	mg/L	Grab	1/Week <sup>2</sup>	3
рН	standard units	Grab	1/Week	3
Oil and Grease	mg/L	Grab	1/Month <sup>2</sup>	3
Settleable Solids	ml/L	Grab	1/Week	3
Turbidity	NTU	Grab	1/Week	3
Specific Electrical Conductivity (@ 25°C)	µmhos/cm	Grab	1/Week	3

<sup>1</sup> See Attachment A for definitions of abbreviations and a glossary of common terms used in this Order.

<sup>&</sup>lt;sup>2</sup> Applies 5 days per week, except 7 days per week for at least 1 week during July or August of each year.

<sup>&</sup>lt;sup>3</sup> The Discharger shall calculate and report the mass emission rate (MER) of the constituent for each sample taken. The MER shall be calculated in accordance with section VII.I.4 of this Order.

<sup>&</sup>lt;sup>4</sup> The Discharger shall calculate the monthly average percent removal for BOD<sub>5</sub> and TSS in accordance with section VII.H of this Order.

<sup>&</sup>lt;sup>5</sup> As required under 40 CFR part 136.

<sup>&</sup>lt;sup>2</sup> The Discharger shall calculate and report the mass emission rate (MER) of the constituent for each sample taken. The MER shall be calculated in accordance with section VII.I.4 of this Order.

<sup>&</sup>lt;sup>3</sup> As required under 40 CFR part 136.

### C. Whole Effluent Toxicity Testing Requirements

The WET refers to the overall aggregate toxic effect of an effluent measured directly by an aquatic toxicity test(s). The control of WET is one approach this Order uses to control the discharge of toxic pollutants. WET tests evaluate the 1) aggregate toxic effects of all chemicals in the effluent including additive, synergistic, or antagonistic toxicity effects; 2) the toxicity effects of unmeasured chemicals in the effluent; and 3) variability in bioavailability of the chemicals in the effluent.

Monitoring to assess the overall toxicity of the effluent is required to answer the following questions:

- (1) Does the effluent comply with effluent limitations for toxicity thereby ensuring that water quality standards are achieved in the receiving water?
- (2) If the effluent does not comply with effluent limitations for toxicity, are unmeasured pollutants causing risk to aquatic life?
- (3) If the effluent does not comply with effluent limitations for toxicity, are pollutants in combinations causing risk to aquatic life?

### 1. Discharge In-stream Waste Concentration (IWC) for Chronic Toxicity

The chronic IWC is calculated by dividing 100 percent by the dilution ratio. The chronic toxicity IWC is 1.15 percent effluent.

# 2. Sample Volume and Holding Time

The total sample volume shall be determined by the specific toxicity test method used. Sufficient sample volume of the effluent shall be collected to perform the required toxicity test. Sufficient sample volume shall also be collected during accelerated monitoring for subsequent Toxicity Identification Evaluation (TIE) studies, if necessary, at each sampling event. All toxicity tests shall be conducted as soon as possible following sample collection. No more than 36 hours shall elapse before the conclusion of sample collection and test initiation.

### 3. Chronic Marine Species and Test Methods

If effluent samples are collected from outfalls discharging to receiving waters with salinity >one parts per thousand (ppt), the Discharger shall conduct the following chronic toxicity tests on effluent samples, at the Discharge IWC (1.15 percent effluent), in accordance with species and test methods in *Short-Term Methods for Estimating the Chronic Toxicity of Effluent and Receiving Waters to West Coast Marine Estuarine Organisms* (EPA/600/R-95/136, 1995). Artificial sea salts or hypersaline brine shall be used to increase sample salinity if needed. In no case shall these species be substituted with another test species unless written authorization from the San Diego Water Board is received.

a. A static renewal toxicity test with the topsmelt, *Atherinops affinis* (Larval Survival and Growth Test Method 1006.01). If laboratory-held cultures of the topsmelt, *Atherinops affinis*, are not available for testing, then the Discharger shall conduct a static renewal toxicity test with the inland silverside, *Menidia beryllina* (Larval Survival and Growth Test Method 1006.01), found in the third edition of *Short-term Methods for Estimating the Chronic Toxicity of Effluents and Receiving Waters to Marine and Estuarine Organisms* (EPA-821-R-02-014, 2002; Table IA, 40 CFR part

- 136). Additional species may be used by the Discharger if approved by the San Diego Water Board.
- b. A static non-renewal toxicity test with the purple sea urchin, *Strongylocentrotus* purpuratus/sand dollar, *Dendraster excentricus* (Fertilization Test Method 1008.0 or Larval Development Test Method); or a static non-renewal toxicity test with the red abalone, *Haliotis rufescens* (Larval Shell Development Test Method).
- c. A static non-renewal toxicity test with the giant kelp, *Macrocystis pyrifera* (Germination and Growth Test Method 1009.0).

### 4. Species Sensitivity Screening

Species sensitivity screening shall be conducted during this Order's first required sample collection, or within 24 months of the most recent screening, whichever is later.

For each suite during the species sensitivity screening, the Discharger shall collect a single effluent sample to initiate and concurrently conduct three toxicity tests using the fish, an invertebrate, and the alga species previously referenced. This sample shall also be analyzed for the parameters required on a monthly frequency for the discharge, during that given month. As allowed under the test method for the *Atherinops affinis*, a second and third sample shall be collected for use as test solution renewal water as the seven-day toxicity test progresses. If the result of all three species is "Pass," then the species that exhibits the highest "Percent Effect" at the discharge IWC is considered the most sensitive species for that suite. Likewise, if two or more species result in "Fail," then the species that exhibits the highest "Percent Effect" at the discharge IWC is considered the most sensitive species for that suite.

If the first suite of rescreening tests demonstrates that the same species is the most sensitive, then the rescreening does not need to include more than one suite of tests. If a different species is the most sensitive or if there is ambiguity, then the Discharger shall proceed with suites of screening tests for a minimum of three, but not to exceed five suites.

Species sensitivity rescreening is required every 24 months. The Discharger shall rescreen with the marine vertebrate species, a marine invertebrate species, and the alga species previously referenced, and continue to monitor with the most sensitive species.

The species used during routine monitoring shall be the most sensitive species from the most recent species sensitivity screening.

During the calendar month, toxicity tests used to determine the most sensitive test species shall be reported as effluent compliance monitoring results for the chronic toxicity maximum daily effluent limitation (MDEL).

### 5. Quality Assurance (QA) and Additional Requirements

The QA measures, instructions, and other recommendations and requirements are found in the test methods manual previously referenced. Additional requirements are specified below.

a. The discharge is subject to determination of "Pass" or "Fail" from a chronic toxicity test using the Test of Significant Toxicity (TST) statistical t-test approach described in National Pollutant Discharge Elimination System Test of Significant Toxicity Implementation Document (EPA 833- R-10-003, 2010), Appendix A, Figure A-1 and

Table A-1 and Appendix B, Table B-1. The null hypothesis (Ho) for the TST statistical approach is: Mean discharge IWC response ≤0.75 × Mean control response. A test result that rejects this null hypothesis is reported as "Pass". A test result that does not reject this null hypothesis is reported as "Fail". This is a t-test (formally Student's t-test), a statistical analysis comparing two sets of replicate observations—in the case of WET, only two test concentrations (i.e., a control and IWC). The purpose of this statistical test is to determine if the means of the two sets of observations are different (i.e., if the IWC or receiving water concentration differs from the control (the test result is "Pass" or "Fail"). The Welch's t-test employed by the TST statistical approach is an adaptation of Student's t-test and is used with two samples having unequal variances. The relative "Percent Effect" at the discharge IWC is defined and reported as: ((Mean control response - Mean discharge IWC response) ÷ Mean control response) × 100.

- b. If the effluent toxicity test does not meet all test acceptability criteria (TAC) specified in the referenced test method, Short-term Methods for Estimating the Chronic Toxicity of Effluents and Receiving Waters to West Coast Marine and Estuarine Organisms (EPA/600/R-95/136, 1995), the test should be declared invalid, then the Discharger must resample and re-test within 14 days of test termination.
- c. Dilution water and control water, including brine controls, shall be 1-mircrometer-filtered uncontaminated natural seawater, hypersaline brine prepared using uncontaminated natural seawater, or laboratory water prepared and used as specified in the test methods manual. Dilution water and control water, including brine controls, shall be uncontaminated natural water, as specified in the test methods manual. If dilution water and control water is different from test organism culture water, then a second control using culture water shall also be used.
- d. Monthly reference toxicant testing is sufficient if in accordance with Short-term Methods for Estimating the Chronic Toxicity of Effluents and Receiving Waters to West Coast Marine and Estuarine Organisms (EPA/600/R-95/136, 1995). All reference toxicant test results should be reviewed and reported using the effects concentration at 25 percent (EC25).
- e. The Discharger shall perform toxicity tests on final effluent samples. Chlorine and ammonia shall not be removed from the effluent sample prior to toxicity testing, unless explicitly authorized under this section of this MRP and the rationale is explained in the Fact Sheet (Attachment F).

# 6. Preparation of an Initial Investigation Toxicity Reduction Evaluation (TRE) Work Plan

The Discharger shall prepare and submit a copy of the Discharger's Initial Investigation TRE Work Plan to the San Diego Water Board for approval within 90 days of the effective date of this Order. If the San Diego Water Board does not disapprove the work plan within 60 days, the work plan shall become effective. The Discharger shall use USEPA manual EPA/833B-99/002 (municipal), or most current version, as guidance. The TRE Work Plan shall describe the steps that the Discharger intends to follow if toxicity is detected, and shall include, at a minimum:

 A description of the investigation and evaluation techniques that will be used to identify potential causes and sources of toxicity, effluent variability, and treatment system efficiency;

- b. A description of the Discharger's methods of maximizing in-house treatment efficiency and good housekeeping practices, and a list of all chemicals used in the operation of the Facilities; and,
- c. If a TIE is necessary, an indication of the person who would conduct the TIEs (i.e., an in-house expert or an outside contractor).

# 7. Accelerated Monitoring Schedule for Maximum Daily Single Result: "Fail"

The maximum daily single result of a "Fail" shall be used to determine if accelerated testing needs to be conducted.

Once the Discharger becomes aware that the maximum daily single result is "Fail," the Discharger shall notify the San Diego Water Board and implement an accelerated monitoring schedule within five calendar days of the receipt of the result. However, if the sample is contracted out to a commercial laboratory, the Discharger shall ensure that the San Diego Water Board is notified, and the first of four accelerated monitoring tests is initiated within seven calendar days of the Discharger becoming aware of the result. The accelerated monitoring schedule shall consist of four toxicity tests (including the discharge IWC), conducted at approximately two-week intervals, over an eight-week period; in preparation for the TRE process and associated reporting, these results shall also be reported using the EC25. If each of the accelerated toxicity tests results in "Pass," the Discharger shall return to routine monitoring for the next monitoring period. If one of the accelerated toxicity tests results in "Fail," the Discharger shall immediately implement the TRE Process conditions set forth below. During accelerated monitoring schedules, TST results ("Pass" or "Fail") for chronic toxicity tests shall be used to determine effluent compliance for the chronic toxicity MDEL.

#### 8. TRE Process

During the TRE Process, minimum effluent monitoring shall resume and TST results ("Pass" or "Fail") for chronic toxicity tests shall be used to determine effluent compliance for the chronic toxicity MDEL.

- a. Preparation and Implementation of Detailed TRE Work Plan. The Discharger shall immediately initiate a TRE using, according to the type of treatment facility, USEPA manual *Toxicity Reduction Evaluation Guidance for Municipal Wastewater Treatment Plants* (EPA/833/B-99/002, 1999) and, within 15 days of receiving validated results, submit to the San Diego Water Board a Detailed TRE Work Plan, which shall follow the Initial Investigation TRE Work Plan revised as appropriate for this toxicity event. It shall include the following information, and comply with additional conditions set by the San Diego Water Board:
  - Further actions by the Discharger to investigate, identify, and correct the causes of toxicity;
  - ii. Actions the Discharger will take to mitigate the effects of the discharge and prevent the recurrence of toxicity; and
  - iii. A schedule for these actions, progress reports, and the final report.
- b. TIE Implementation. The Discharger may initiate a TIE as part of a TRE to identify the causes of toxicity using the same species and test method and, as guidance, USEPA manuals: Methods for Aquatic Toxicity Identification Evaluations: Phase I Toxicity Characterization Procedures (EPA/600/6-91/003, 1991); Methods for Aquatic Toxicity Identification Evaluations. Phase II Toxicity Identification

Procedures for Samples Exhibiting Acute and Chronic Toxicity (EPA/600/R-92/080, 1993); Methods for Aquatic Toxicity Identification Evaluations, Phase III Toxicity Confirmation Procedures for Samples Exhibiting Acute and Chronic Toxicity (EPA/600/R-92/081, 1993); Toxicity Identification Evaluation: Characterization of Chronically Toxic Effluents, Phase I (EPA/600/6-91/005, 1991); and Marine Toxicity Identification Evaluation (TIE): Phase I Guidance Document (EPA/600/R-96-054, 1996). The TIE should be conducted on the species demonstrating the most sensitive toxicity response.

- c. Many recommended TRE elements parallel required or recommended efforts for source control, pollution prevention, and storm water control programs. Whenever possible, TRE efforts should be coordinated with such efforts. As toxic substances are identified or characterized, the Discharger shall continue the TRE by determining the sources and evaluating alternative strategies for reducing or eliminating the substances from the discharge. All reasonable steps shall be taken to reduce toxicity to levels consistent with toxicity evaluation parameters.
- d. The Discharger shall continue to conduct the minimum effluent monitoring while the TRE and/or TIE process is taking place. Additional accelerated monitoring and TRE Work Plans are not required once a TRE is begun.
- e. The San Diego Water Board recognizes that toxicity may be episodic and identification of causes and reduction of sources of toxicity may not be successful in all cases. Upon approval from the San Diego Water Board, the TRE may be ended at any stage if routine monitoring finds there is no longer toxicity.
- f. The San Diego Water Board may consider the results of any TRE/TIE studies in an enforcement action.

# 9. Reporting

The Self-Monitoring Report (SMR) shall include a full laboratory report for each toxicity test. This report shall be prepared using the format and content of the test methods manual chapter called Report Preparation<sup>1</sup>, and shall include:

- a. The valid toxicity test results for the TST statistical approach, reported as "Pass" or "Fail" and "Percent Effect" at the chronic toxicity IWC for the discharge. All toxicity test results (whether identified as valid or otherwise) conducted during the quarter shall be reported on the SMR due date specified in Table E-10.
- b. Summary water quality measurements for each toxicity test (e.g., pH, dissolved oxygen, temperature, conductivity, hardness, salinity, chlorine, ammonia).
- c. The statistical analysis used in National Pollutant Discharge Elimination System Test of Significant Toxicity Implementation Document (EPA 833-R-10-003, 2010) Appendix A, Figure A-1 and Table A-1, and Appendix B, Table B-1.
- d. TRE/TIE results. The San Diego Water Board shall be notified no later than 30 days from completion of each aspect of TRE/TIE analyses. Prior to the completion of the final TRE/TIE report, the Discharger shall provide status updates in the monthly SMRs, indicating which TRE/TIE steps are underway, which steps have been completed, and the estimated time to completion of the final TRE/TIE report. The

Section 10 of Short-Term Methods for Estimating the Chronic Toxicity of Effluents and Receiving Waters to the West Coast Marine and Estuarine Organisms, August 1995, EPA/600/R-95-136, https://cfpub.epa.gov/si/si public file download.cfm?p download id=524691

- final TRE/TIE report shall be submitted to the San Diego Water Board within 30 days of report completion.
- e. Statistical program (e.g., TST calculator, CETIS, etc.) output results, including graphical plots, for each toxicity test.
- f. Graphical plots clearly showing the laboratory's performance for the reference toxicant for the previous 20 tests and the laboratory's performance for the control mean, control standard deviation, and control coefficient of variation for the previous 12-month period.
- g. Any additional quality assurance/quality control (QA/QC) documentation or any additional chronic toxicity-related information, upon written request from the San Diego Water Board.
- D. Land Discharge Monitoring Requirements Not Applicable
- E. Recycling Monitoring Requirements Not Applicable

### IV. RECEIVING WATER MONITORING REQUIREMENTS

The receiving water monitoring requirements set forth below are designed to measure the effects of the OOO discharge on the receiving ocean waters, including effects on coastal water quality, seafloor sediments, and marine life. The overall receiving water monitoring program is intended to answer the following questions:

- (1) Does the receiving water meet water quality standards?
- (2) Are the receiving water conditions getting better or worse over time?
- (3) What is the relative contribution of the Facilities discharge to pollution in the receiving water?
- (4) What are the effects of the discharge on the receiving waters?

Receiving water in the vicinity of the OOO shall be conducted as specified below. This program is intended to document conditions, within the zone of initial dilution (ZID), within the waste field where initial dilution is completed, at reference stations, and at other areas beyond the ZID where discharge impacts might be reasonably expected. Station location, sampling, sample preservation, and analyses, when not specified, shall be by methods approved by the San Diego Water Board. The monitoring program may be modified by the San Diego Water Board at any time. The Discharger may also submit a list of proposed changes with supporting rational to these monitoring requirements that it considers to be appropriate to the San Diego Water Board for approval.

The receiving water and sediment monitoring program for the OOO may be conducted either individually or jointly with other dischargers to the OOO.

All receiving water monitoring shall be conducted in accordance with restrictions and requirements established by the State of California Department of Fish and Wildlife and this Order. During monitoring events, sample stations shall be located using a land-based microwave positioning system or a satellite positioning system such as global positioning system (GPS).

In the event that the Discharger is unable to obtain a sample from a monitoring station(s) due to safety, legal, or other reasons, collection of samples at such station(s) can be omitted. The visual observations listed in footnote no. 2 to Table E-6 below shall still be recorded and reported in the monthly SMR to the San Diego Water Board for these stations at the time of the sample collection. If practicable, an effort should be made to return to the sampling station that was omitted and collect the sample during safer conditions within the same reporting period. In the event that a

monitoring location is omitted, the Discharger shall submit a statement to the San Diego Water Board containing, at a minimum, the following information:

- The monitoring station(s) that was omitted;
- The date the monitoring station was omitted; and
- A description of the circumstances for omitting the collection of data at the monitoring station

### A. Surf Zone Water Quality Monitoring Requirements

As ocean surface waves come closer to shore they break, forming the foamy, bubbly surface called surf. The region of breaking waves defines the surf zone.

Monitoring of the surf zone is intended to answer the following questions:

- (1) Does the effluent cause or contribute to an exceedance of the water quality standards in the receiving water?
- (2) Does the effluent reach water contact zones or commercial shellfish beds?
- (3) Are densities of bacteria in water contact areas below levels protective of public health?

All surf zone stations listed in Table E-1 (S1 through S7) shall be monitored as follows:

**Minimum Sampling Parameter** Sample Type Units Frequency Visual Observations Visual Temperature °C Grab 1/Week **Total Coliform** CFU/100 ml Grab 3/Month3 **Fecal Coliform** CFU/100 ml 5/Month<sup>3,4</sup> Grab Enterococci CFU/100 ml Grab 5/Month<sup>3,4</sup>

Table E-6. Surf Zone Water Quality Monitoring<sup>1</sup>

## B. Nearshore and Offshore Water Quality Monitoring Requirements

The nearshore for the purposes of monitoring and assessment is considered to extend from the shoreline to a distance of 1,000 feet from the shoreline or the 30-foot depth contour, whichever is further from the shoreline. Offshore for the purposes of monitoring and assessment is considered to extend beyond the nearshore zone. Nearshore and offshore monitoring is necessary to answer the following questions:

See Attachment A for definitions of abbreviations and a glossary of common terms used in this Order.

Visual observations of the surface water conditions at the designated receiving water stations shall be conducted in such a manner as to enable the observer to describe and report the presence, if any, of floatables of sewage origin. Observations of wind (direction and speed), weather (cloudy, sunny, or rainy), direction of current, tidal conditions (high or low), water color, discoloration, oil and grease, turbidity, and odor shall be recorded. These observations shall be taken whenever a sample is collected. Visual observations shall also be conducted for repeat sampling.

Sampling shall be spaced equally throughout the month to the extent possible.

Samples for fecal coliform and enterococci shall be collected on the same day fecal coliform and enterococci are sampled at monitoring location M-004.

- (1) Is natural light significantly reduced at any point outside the ZID as a result of the discharge?
- (2) Does the discharge cause a discoloration of the ocean surface?
- (3) Does the discharge of oxygen demanding waste cause the dissolved oxygen concentration to be depressed at any time more than 10 percent from that which occurs naturally outside the ZID?
- (4) Does the discharge of waste cause the pH to change at any time more than 0.2 standard units from that which occurs naturally outside the ZID?
- (5) Does the discharge of waste cause the salinity to become elevated in the receiving water?
- (6) Do nutrients cause objectionable aquatic growth or degrade indigenous biota?
- (7) Is the wastewater plume encroaching upon receiving water areas used for swimming, surfing, diving, and shellfish harvesting?
- (8) What is the fate of the discharge plume?
- (9) Is fecal indicator bacteria present outside the zone of initial dilution? If so, is the bacteria human source?
- 1. All nearshore and offshore stations listed in Table E-1 (N1 through N7, A1 through A5, B1, and B2) shall be monitored as follows:

Table E-7. Nearshore and Offshore Water Quality Monitoring Requirements<sup>1</sup>

Parameter	Units	Sample Type	Minimum Sampling Frequency		
Visual Observations		Visual <sup>2</sup>	1/Quarter		
Fecal Coliform	CFU /100 ml	Grab <sup>3,4</sup>	1/Quarter		
Enterococci	CFU/100 ml	Grab <sup>3,4</sup>	1/Quarter		
Human Marker HF183	Number of copies (molecules)/100 mL	Grab⁵	1/Quarter		
Nitrogen, Total	mg/L	Grab <sup>3</sup>	1/Quarter		
Phosphorus, Total (as P)	mg/L	Grab <sup>3</sup>	1/Quarter		
Temperature and Depth	°C, meters	6	1/Quarter		
Dissolved Oxygen	mg/L	6	1/Quarter		
Light Transmittance	percent	6	1/Quarter		
pH	standard units	6	1/Quarter		
Salinity	ppt	6	1/Quarter		

<sup>1</sup> See Attachment A for definitions of abbreviations and a glossary of common terms used in this Order.

Visual observations of the surface water conditions at the designated receiving water stations shall be conducted in such a manner as to enable the observer to describe and report the presence, if any, of floatables of sewage origin. Observations of wind (direction and speed), weather (cloudy, sunny, or rainy), direction of current, tidal conditions (high or low), water color, oil and grease, turbidity, and odor shall be recorded. The proximity of recreational and commercial vessels to monitoring locations shall also be recorded. These observations shall be taken whenever a sample is collected.

<sup>&</sup>lt;sup>3</sup> At the surface for nearshore monitoring locations N1 through N7 and surface and mid-depth for offshore monitoring locations A1 through A5, B1, and B2.

Samples for fecal coliform and enterococci shall be collected on the same day fecal coliform and enterococci are sampled at monitoring location M-004.

<sup>&</sup>lt;sup>5</sup> Samples shall be collected at the at the surface and mid-depth at offshore monitoring locations A1-A5, B1 and B2 and analyzed in accordance with section IV.B.2 of this MRP.

For offshore monitoring locations A1-A5, B1 and B2, temperature, depth, dissolved oxygen, light transmittance, pH, and salinity profile data shall be measured throughout the entire water column using a CTD profiler during the quarterly sampling events. Depth profile measurements shall be obtained using multiple sensors to measure parameters through the entire water column (from the surface to as close to the bottom as practicable). For nearshore monitoring locations N1 through N7, temperature, depth, dissolved oxygen, light transmittance, pH, and salinity shall be measured throughout the entire water column by a CTD profiler or at the surface by grab samples.

#### 2. Human Marker HF183 Monitoring Requirements

Human Marker HF183 monitoring is used to confirm the presence of human fecal material when the single sample maximum receiving water limitation for fecal coliform is exceeded. Analysis of the Human Marker HF183 sample is not required if the result for fecal coliform is below receiving water limitations.

- i. Sample Collection. The Discharger shall collect samples for the Human Marker HF183 concurrently with samples collected for fecal coliform at the offshore monitoring locations A1 through A5, B1, and B2, and in accordance with EPA method 1696, or an alternative method proposed by the Discharger with comparable accuracy, unless the method is not accepted by the San Diego Water Board. Samples shall be filtered through a membrane filter as soon as possible, but no later than 6 hours after sample collection. Following filtration, the membrane filter shall be stored at -80 °C for later analysis.
- ii. Sample Analysis. If a result for fecal coliform exceeds the single sample maximum receiving water limitation of 400 CFU per 100 mL (section V.A.1.a.i.(b) of this Order), the Discharger shall analyze the Human Marker HF183 sample that was collected concurrently with the fecal coliform sample that exceeded the receiving water limitation. Samples shall be analyzed in accordance with EPA method 1696, the ddPCR method developed by the Southern California Coastal Waters Research Project (SCCWRP), or an alternative method proposed by the Discharger with comparable accuracy, unless the method is not accepted by the San Diego Water Board. If the Discharger proposes to use the ddPCR method, the Discharger shall submit QA/QC procedures for concurrence with the San Diego Water Board. The Discharger shall follow all quality control and quality assurance procedures outlined in the method or as approved by the San Diego Water Board. If the results for fecal coliform are below receiving water limitations, the discharger may discard the Human Marker HF183 sample.
- iii. Sample Results (if applicable). Results to the Human Marker HF183 shall be submitted with the monthly self-monitoring report to the California Integrated Water Quality System (CIWQS) as an attachment in PDF format.

# C. Benthic Monitoring Requirements

Seafloor sediments integrate constituents that are discharged to the ocean. Most particles that come from the OOO discharge, and any associated contaminants, will eventually settle to the seafloor where they are incorporated into the existing sediments. Sediments can accumulate these particles over the years until the point where sediment quality is degraded and beneficial uses are impaired.

Benthic organisms are strongly affected by sediment contaminant exposure because these organisms often live in continual direct contact with sediment/pore water, and many species ingest significant quantities of sediment as a source of nutrition. Because the benthos are

dependent on their surroundings, they serve as a biological indicator that reflects the overall conditions of the aquatic environment.

The assessment of sediment quality with respect to sediment chemistry, sediment toxicity, and benthic community condition is necessary to answer the following questions:

- (1) Is the dissolved sulfide concentration of waters in sediments significantly increased above that present under natural conditions?
- (2) Is the concentration of substances set forth in Table 1 of the Ocean Plan for protection of marine aquatic life in marine sediments at levels which would degrade the benthic community?
- (3) Is the concentration of organic pollutants in marine sediments at levels that would degrade the benthic community?
- (4) Are benthic communities degraded as a result of the discharge?
- (5) Is the sediment quality changing over time?

The assessment of sediment quality to evaluate potential effects of the OOO discharge and compliance with narrative water quality standards specified in the Ocean Plan consist of the measurement and integration of three lines of evidence: 1) physical and chemical properties of seafloor sediments, 2) seafloor sediment toxicity to assess bioavailability and toxicity of sediment contaminants, and 3) ecological status of the biological communities (benthos) that live in or on the seafloor sediments. The Discharger may request to fulfill the benthic monitoring requirements through a regional monitoring program described in section V.B of this MRP.

### 1. Sediment Assessment for Physical and Chemical Properties

- a. Sediment Sampling Stations and Monitoring Frequency. The sediment monitoring program is designed to assess spatial and temporal trends at the offshore stations and to assess benthic habitat condition in terms of physical and chemical composition (e.g., grain-size distribution, sediment chemistry). Sediment samples for assessment of sediment chemistry shall be collected once during the permit term at each of the offshore stations listed in Table E-1 (A1 through A5, B1, and B2). Results from sediment monitoring are due no later than 180 days prior to the expiration date of this Order.
- b. Sediment Sample Collection Methods. Sediment samples shall be taken using a 0.1-square meter modified Van Veen grab sampler. Samples for grain-size and chemical analyses shall be taken from the top two centimeters of the surface sediment. Sediment samples for physical and chemical properties shall be taken concurrently with and adjacent to (as much as possible) the sediment samples for toxicity and benthic community condition. Bulk sediment chemical analysis shall include at a minimum the set of constituents listed in Table E-8.
- c. Sediment Chemistry Test Methods. Sediment chemistry is the measurement of the concentration of chemicals of concern in sediments. The chemistry line of evidence is used to assess the potential overall exposure risk to benthic organisms from pollutants in surficial sediments. Chemical analysis of sediment shall be conducted using USEPA-approved methods, methods developed by the National Oceanic and Atmospheric Administration's (NOAA's) National Status and Trends for Marine Environmental Quality, or methods developed in conjunction with the

Southern California Bight Regional Monitoring Program. For chemical analysis of sediment, samples shall be reported on a dry weight basis.

Sediment monitoring for physical and chemical properties shall be conducted at the offshore stations listed in Table E-1 (A1 through A5, B1, and B2) for the parameters identified in Table E-8:

Table E-8. List of Parameters to Characterize Sediment Contamination Exposure and Effect<sup>1</sup>

Parameter	Units	Type of Sample	Minimum Sampling Frequency
Sediment Grain Size	micrometer (µm)	Grab	1/Permit Term
Total Organic Carbon	Percent	Grab	1/Permit Term
Total Nitrogen	Percent	Grab	1/Permit Term
Acid Volatile Sulfides	milligram/kilogram (mg/kg)	Grab	1/Permit Term
Aluminum	mg/kg	Grab	1/Permit Term
Antimony	mg/kg	Grab	1/Permit Term
Arsenic	mg/kg	Grab	1/Permit Term
Cadmium	mg/kg	Grab	1/Permit Term
Total Chromium	mg/kg	Grab	1/Permit Term
Copper	mg/kg	Grab	1/Permit Term
Iron	mg/kg	Grab	1/Permit Term
Lead	mg/kg	Grab	1/Permit Term
Manganese	mg/kg	Grab	1/Permit Term
Mercury	mg/kg	Grab	1/Permit Term
Nickel	mg/kg	Grab	1/Permit Term
Selenium	mg/kg	Grab	1/Permit Term
Silver	mg/kg	Grab	1/Permit Term
Tin	mg/kg	Grab	1/Permit Term
Zinc	mg/kg	Grab	1/Permit Term
PCBs	nanogram/kilogram (ng/kg)	Grab	1/Permit Term
2,4-DDD	ng/kg	Grab	1/Permit Term
4,4-DDD	ng/kg	Grab	1/Permit Term
2,4-DDE	ng/kg	Grab	1/Permit Term
4,4-DDE	ng/kg	Grab	1/Permit Term
2,4-DDT	ng/kg	Grab	1/Permit Term
4,4-DDT	ng/kg	Grab	1/Permit Term
Aldrin	ng/kg	Grab	1/Permit Term
Alpha-Chlordane	ng/kg	Grab	1/Permit Term
Dieldrin	ng/kg	Grab	1/Permit Term
Endosulfan	ng/kg	Grab	1/Permit Term
Endrin	ng/kg	Grab	1/Permit Term
Gamma-BHC	ng/kg	Grab	1/Permit Term
Heptachlor	ng/kg	Grab	1/Permit Term
Heptachlor Epoxide	ng/kg	Grab	1/Permit Term
Hexachlorobenzene	ng/kg	Grab	1/Permit Term
Mirex	ng/kg	Grab	1/Permit Term
Trans-Nonachlor	ng/kg	Grab	1/Permit Term
Acenaphthene	microgram/kilogram (µg/kg)	Grab	1/Permit Term
Acenaphthylene	µg/kg	Grab	1/Permit Term
Anthracene	μg/kg	Grab	1/Permit Term
Benzo(a)anthracene	μg/kg	Grab	1/Permit Term
Benzo(o)fluoranthene	μg/kg	Grab	1/Permit Term
Benzo(k)fluoranthene	μg/kg	Grab	1/Permit Term

Parameter	Units	Type of Sample	Minimum Sampling Frequency
Benzo(ghi)pyrelene	μg/kg	Grab	1/Permit Term
Benzo(a)pyrene	μg/kg	Grab	1/Permit Term
Benzo(e)pyrene	μg/kg	Grab	1/Permit Term
Biphenyl	μg/kg	Grab	1/Permit Term
Chrysene	μg/kg	Grab	1/Permit Term
Dibenzo(ah)anthracene	μg/kg	Grab	1/Permit Term
Fluoranthene	μg/kg	Grab	1/Permit Term
Fluorene	μg/kg	Grab	1/Permit Term
Ideno(123cd)pyrene	μg/kg	Grab	1/Permit Term
Naphthalene	μg/kg	Grab	1/Permit Term
1-Methylnaphthalene	μg/kg	Grab	1/Permit Term
2-Methylnaphthalene	μg/kg	Grab	1/Permit Term
2,6-Dimethylnaphthalene	μg/kg	Grab	1/Permit Term
2,3,5-Trimethylnaphthale	μg/kg	Grab	1/Permit Term
Perylene	μg/kg	Grab	1/Permit Term
Phenanthrene	μg/kg	Grab	1/Permit Term
1-Methylphenanthene	μg/kg	Grab	1/Permit Term
Pyrene	μg/kg	Grab	1/Permit Term

<sup>&</sup>lt;sup>1</sup> See Attachment A for definitions of abbreviations and a glossary of common terms used in this Order.

# 2. Sediment Toxicity

- a. **Toxicity Sampling Stations and Frequency.** Sediment toxicity is a measure of the response of invertebrates exposed to surficial sediments under controlled laboratory conditions. The sediment toxicity line of evidence is used to assess both pollutant-related biological effects and exposure. Sediment samples for assessment of toxicity shall be monitored once during the permit term at each of the offshore stations listed in Table E-1 (A1 through A5, B1, and B2). Results from sediment toxicity sampling are due no later than 180 days prior to the expiration date of this Order.
- b. **Sediment Toxicity Collection Methods.** Sediment samples shall be taken using a 0.1-square meter modified Van Veen grab sampler. Samples for toxicity analyses shall be taken from the top two centimeters of the surface sediment. Sediment samples for toxicity shall be taken concurrently with and adjacent to (as much as possible) the sediment samples for physical and chemical properties, and benthic community condition.
- c. **Sediment Toxicity Test Methods.** Sediment toxicity tests shall utilize alternative amphipod species (*Eohaustorius estuaries, Leptocheirus plumulosus, Rhepoxynius abronius*) and be conducted in accordance with EPA 600/R-94/0925 (USEPA, 1994), *Methods for Assessing the Toxicity of Sediment-associated Contaminants with Estuarine and Marine Amphipods*, and the Southern California Bight Project sediment toxicity testing guidelines (Bight'13 Toxicology Committee, 2013). Response criteria shall include mortality, emergence from sediment during exposure, and ability to rebury in clean sediment at the end of the 10-day exposure period. Results shall be reported as "Pass"/"Fail" and percent response.
- d. **Data Analysis.** Analysis of sediment toxicity shall include a calculation of the mean control normalized response.

## 3. Benthic Community Condition

- a. **Benthic Community Sampling Stations and Frequency.** Sediment samples for assessment of benthic community structure shall be collected once during the permit term at each of the offshore stations listed in Table E-1 (A1 through A5, B1, and B2). One sample per station shall be collected for analysis of benthic community structure. Results from benthic community sampling are due no later than 180 days prior to the expiration date of this Order.
- b. Benthic Community Sample Collection Methods. Benthic community samples shall be collected using the guidance specified in the most recent field manual developed for the Southern California Bight Regional Monitoring Program. The benthic samples shall be collected using a 0.1-square meter modified Van Veen grab sampler. These grab samples shall be taken concurrently with and adjacent to (as much as possible) samples collected for sediment physical and chemical properties, and toxicity. The samples shall be sieved using a 1.0-millimeter mesh screen. The benthic organisms retained on the sieve shall be fixed in 10 percent buffered formalin and transferred to at least 70 percent ethanol within two to seven days of storage. All benthic invertebrates in the screened sample shall be identified to the lowest possible taxon, enumerated (counted), measured, and, where feasible, assessed for reproductive condition.
- c. **Benthic Community Analysis**. Analysis of benthic community structure shall include determination of the number of species, number of individuals per species, and total numerical abundance present. The following parameters or metrics shall be calculated for each 0.1-square meter grab sample and summarized by station, as appropriate:
  - i. Number of species;
  - ii. Total numerical abundance;
  - iii. Benthic Response Index (BRI);
  - iv. Swartz's 75 percent dominance index;
  - v. Shannon-Weiner's diversity index (H); and
  - vi. Pielou evenness index (J).

#### 4. Benthic Monitoring Work Plan

- Water Board within 180 days after the effective date of this Order, a Benthic Monitoring Work Plan to implement the sediment monitoring program. The Benthic Monitoring Work Plan is not required if the Discharger is fulfilling the benthic monitoring requirements contained in Attachment E section IV.C.1 through IV.C.3 by participating in a regional monitoring program, as described in Attachment E section V.B. If required, the Benthic Monitoring Work Plan shall include the following elements:
  - i. A Quality Assurance Project Plan (QAPP) describing the project objectives and organization, functional activities, and quality assurance/quality control protocols:
  - ii. Protocols for sediment sample collection and processing;

- iii. Proposed methods for analyzing sediment data and integrating the three lines of evidence (i.e., sediment physical and chemical properties, sediment toxicity, and benthic community condition); and
- iv. Schedule for completion of sample collection and submission of the results.
- b. **Benthic Monitoring Work Plan Implementation.** The Discharger shall implement the Benthic Monitoring Work Plan sixty (60) days after submission of the Benthic Monitoring Work Plan, unless otherwise directed in writing by the San Diego Water Board. The Discharger shall notify the San Diego Water Board of the intent to initiate the proposed actions included in the Benthic Monitoring Work Plan; and comply with any conditions set by the San Diego Water Board.

# D. Fish and Macroinvertebrates Monitoring Requirements

Many pollutants discharged into receiving waters have the potential to bioaccumulate and persist in tissues of aquatic organisms, including marine fishes. Chemical pollutants that bioaccumulate tend to biomagnify as they pass through the aquatic food chain. Therefore, fish monitoring data is required to assess the human health risks for individuals who may consume fish and to assess trends of contaminants levels in fish tissue over time.

Aquatic benthic invertebrates are excellent indicators of ecosystem health because they are ubiquitous, abundant, diverse, and typically sedentary. The growth, survival, and reproduction of many species of aquatic invertebrates are all sensitive to changes in environmental health, making analysis of assemblage structure a good ecosystem monitoring tool.

Fish and invertebrate monitoring is necessary to answer the following questions:

- (1) Does the concentration of pollutants in fish, shellfish, or other marine organisms used for human consumption bioaccumulate to levels that are harmful to human health?
- (2) Does the concentration of pollutants in marine life bioaccumulate to levels that degrade marine communities?
- (3) Are the concentrations of pollutants in fish and other marine organisms changing over time?
- (4) Is the health of fish changing over time?
- (5) Are the populations of selected species of fish and invertebrates changing over time?

The Discharger may request to fulfill the fish and macroinvertebrate monitoring requirements through a regional monitoring program described in section V.B of this MRP.

#### 1. Fish and Invertebrate Trawls

a. **Demersal Fish and Invertebrate Trawl Frequency and Locations.** Fish and invertebrate trawls shall be conducted to assess the structure of demersal fish and megabenthic invertebrate communities, while the presence of priority pollutants in fish shall be analyzed from species captured using both trawling and rig fishing techniques. Single community trawls for fish and invertebrates shall be conducted once per permit term at the three biological transect (trawl) stations T3, T4, and T5 listed in Table E-1. These trawl stations represent one area 50 feet downcoast of Discharge Point No. 001 (station T3), one area 1 mile downcoast of Discharge Point No. 001 (station T4), and one area 1 mile upcoast of Discharge Point No. 001 (station T5). The Discharger shall notify the San Diego Water Board of the intent to initiate the fish and invertebrate trawls, no later than 30 days before the survey.

Results from the fish and invertebrate trawls are due no later than 180 days prior to the expiration date of this Order.

- b. **Fish and Invertebrate Trawl Method.** Trawls shall be conducted using a Marinovich 7.62-meter (25-foot) head rope otter trawl, using the guidance specified in the most recent field manual developed for the Southern California Bight Regional Monitoring Program. Captured organisms shall be identified at all stations.
  - In order to minimize negative impacts that may occur due to unsuccessful trawling efforts associated with unusual environmental conditions, the requirement to conduct trawls during any given period may be postponed or waived at the discretion of the Executive Officer of the San Diego Water Board upon receipt of written justification provided by the Discharger. Examples of such unusual events include the presence of large populations of red tuna crabs (*Pleuroncodes planipes*) associated with El Niño and the occurrence of large squid egg masses that prevent hauling in the trawl nets.
- c. Fish and Invertebrate Community Structure Analysis. All demersal fishes and megabenthic invertebrates collected by trawls shall be identified by species if possible. For fish, community structure analysis shall consist of determining the standard length and total wet weight, total number of individuals per species, the total numerical abundance of all fish, species richness, species diversity (H'), and multivariate pattern analyses (e.g., ordination and classification analyses). The presence of any physical abnormalities or disease symptoms (e.g., fin erosion, external lesions, and tumors) or external parasites shall also be recorded. For invertebrates, community structure shall be summarized as the total number of individuals per species, the total numerical abundance of all invertebrates, species richness, and species diversity (H').
- d. **Fish Liver Tissue Chemical Analysis.** Chemical analyses of fish liver tissues shall be performed once per permit term on target species collected at or near the trawl stations. The three trawl stations are classified into three zones for the purpose of collecting sufficient numbers of fish for tissue analyses. Trawl Zone 1 represents the nearfield zone, defined as the area within a 0.5-km radius of trawl station T3; Trawl Zone 2 is considered the down coast zone, defined as the area within a 1-km radius of trawl station T4; and Trawl Zone 3 is considered the up coast zone, and is defined as the area centered within a 1-km radius of trawl station T5.
  - Liver tissues shall be analyzed during each survey from fishes collected in each of the above three trawl zones. No more than a maximum of five 10-minute (bottom time) trawls shall be required per zone in order to acquire sufficient numbers of fish for composite samples; these trawls may occur anywhere within a defined zone. If sufficient numbers of trawl zone target species cannot be, or are unlikely to be, captured by trawling, fish for tissue analysis from these areas may be collected using alternative methods such as those described below under Rig Fishing in section IV.D.2.b of this MRP (e.g., hook and line, baited lines). Three replicate composite samples shall be prepared from each trawl zone, with each composite consisting of tissues from at least three individual fish of the same species. These liver tissues shall be analyzed for the constituents listed in the Table E-9.
- e. **Fish Targeted for Chemical Analysis.** The species of fish targeted for tissue analysis from the trawl sites shall be primarily flatfish including, but not limited to, Pacific sanddab (Citharichthys sordidus), longfin sanddab (Citharichthys

xanthostigma), bigmouth sole (Hippoglossina stomata), California tonguefish (Symphurus atricaudus) and hornyhead turbot (Pleuronichthys verticalis). If sufficient numbers of these primary flatfish species are not present in a zone, secondary target species such as the longspine combfish (Zaniolepis latipinnis), California scorpionfish (Scorpaena guttata), California lizardfish (Synodus lucioceps) may be collected as necessary.

### 2. Rig Fishing

- a. **Rig Fishing Frequency.** Fish muscle tissues shall be analyzed once during the permit term from fishes collected in each of the three rig fishing zones described below in order to monitor the uptake of pollutants in selected species. The Discharger shall notify the San Diego Water Board of the intent to initiate sample collection, no later than 30 days before sampling. Results from the fish muscle tissue analyses are due no later than 180 days prior to the expiration date of this Order.
- b. **Rig Fishing Method and Location.** The fish shall be collected by hook and line or by setting baited lines from within zones surrounding rig fishing stations RF1, RF2, and RF3 listed in Table E-1. Rig Fishing Zone 2 is the nearfield area centered within a 0.5-km radius of station RF2; Rig Fishing Zone 1 represents the northern farfield area centered within 1-km radius of station RF1; and Rig Fishing Zone 3 represents the southern farfield area centered within a 1-km radius of station RF3. There are no depth requirements for these three rig fishing zones with regards to the collection of fishes for tissue analysis. Fish samples shall be identified to species, with number of individuals per species, standard length and wet weight recorded. Physical abnormalities or disease symptoms (e.g., fin rot, lesions, and tumors) and external parasites shall be recorded and itemized.
- c. Rig Fishing Targeted Species. The species of fish targeted for tissue analysis from the rig fishing stations shall be representative of those caught by recreational and/or commercial fishery activities in the region. The species targeted for muscle tissue analysis shall be primarily rockfish (Sebastes spp.), excluding species restricted by the California Department of Fish and Wildlife. If sufficient numbers of rockfish are not present or cannot be caught in a particular zone, secondary target species (e.g., scorpionfish and lingcod) may be collected and analyzed as necessary.
- d. **Rig Fishing Collection.** Three replicate composite samples of the target species shall be obtained from each zone, with each composite consisting of a minimum of three individual fish. Muscle tissue shall be chemically analyzed for the same set of constituents as trawl-caught fish specified in Table E-9.

Table E-9. List of Parameters to Characterize Fish Tissue<sup>1</sup>

Parameter	Units	Type of Sample	Minimum Sampling Frequency	
Total Lipids	mg/kg	Composite	1/Permit Term	
Aluminum	mg/kg	Composite	1/Permit Term	
Antimony	mg/kg	Composite	1/Permit Term	
Arsenic	mg/kg	Composite	1/Permit Term	
Cadmium	mg/kg	Composite	1/Permit Term	
Chromium	mg/kg	Composite	1/Permit Term	
Copper	mg/kg	Composite	1/Permit Term	

Parameter	Units	Type of Sample	Minimum Sampling
Iron	mg/kg	Composite	Frequency 1/Permit Term
Lead	mg/kg	Composite	1/Permit Term
Manganese	mg/kg	Composite	1/Permit Term
Mercury	mg/kg	Composite	1/Permit Term
Nickel	mg/kg	Composite	1/Permit Term
Selenium	mg/kg	Composite	1/Permit Term
Silver	mg/kg	Composite	1/Permit Term
Tin	mg/kg	Composite	1/Permit Term
Zinc	mg/kg	Composite	1/Permit Term
PCBs	ng/kg	Composite	1/Permit Term
2,4-DDD	ng/kg	Composite	1/Permit Term
4,4-DDD	ng/kg	Composite	1/Permit Term
2,4-DDE	ng/kg	Composite	1/Permit Term
4,4-DDE	ng/kg	Composite	1/Permit Term
2,4-DDT	ng/kg	Composite	1/Permit Term
4,4-DDT	ng/kg	Composite	1/Permit Term
Aldrin	ng/kg	Composite	1/Permit Term
Alpha-Chlordane	ng/kg	Composite	1/Permit Term
Dieldrin	ng/kg	Composite	1/Permit Term
Endosulfan	ng/kg	Composite	1/Permit Term
Endrin	ng/kg	Composite	1/Permit Term
Gamma-BHC	ng/kg	Composite	1/Permit Term
Heptachlor	ng/kg	Composite	1/Permit Term
Heptachlor Epoxide	ng/kg	Composite	1/Permit Term
Hexachlorobenzene	ng/kg	Composite	1/Permit Term
Mirex	ng/kg	Composite	1/Permit Term
Trans-Nonachlor	ng/kg	Composite	1/Permit Term
Acenaphthene	µg/kg	Composite	1/Permit Term
Acenaphthylene	μg/kg	Composite	1/Permit Term
Anthracene	μg/kg	Composite	1/Permit Term
Benzo(a)anthracene	μg/kg	Composite	1/Permit Term
Benzo(o)fluoranthene	μg/kg	Composite	1/Permit Term
Benzo(k)fluoranthene	μg/kg	Composite	1/Permit Term
Benzo(ghi)pyrelene	μg/kg	Composite	1/Permit Term
Benzo(a)pyrene	μg/kg μg/kg	Composite	1/Permit Term
Benzo(e)pyrene	μg/kg	Composite	1/Permit Term
Biphenyl	μg/kg	Composite	1/Permit Term
Chrysene	μg/kg	Composite	1/Permit Term
Dibenzo(ah)anthracene	μg/kg	Composite	1/Permit Term
Fluoranthene	μg/kg	Composite	1/Permit Term
Fluorene	μg/kg	Composite	1/Permit Term
Ideno(123cd)pyrene	μg/kg	Composite	1/Permit Term
Naphthalene	μg/kg	Composite	1/Permit Term
1-Methylnaphthalene	μg/kg	Composite	1/Permit Term
2-Methylnaphthalene	μg/kg	Composite	1/Permit Term
2,6-Dimethylnaphthalene	μg/kg	Composite	1/Permit Term
2,3,5-Trimethylnaphthale	μg/kg	Composite	1/Permit Term
Perylene	μg/kg	Composite	1/Permit Term
Phenanthrene	μg/kg	Composite	1/Permit Term
1-Methylphenanthene	μg/kg	Composite	1/Permit Term
Pyrene	μg/kg	Composite	1/Permit Term
i yrono	µg/ng	Composite	I/I CITIIL I GIIII

# E. California Environmental Data Exchange Network

In addition to submitting self-monitoring reports (SMRs), the Discharger shall also ensure that all the receiving water monitoring results are submitted to the California Environmental Data Exchange Network (CEDEN) no later than 90 days after the completion of monitoring. If the receiving water monitoring is conducted jointly with other dischargers to the OOO, the Discharger shall coordinate the submittal of the receiving water monitoring results with other agencies discharging through the OOO to ensure data is not duplicated in CEDEN. A statement certifying that all monitoring results have been timely uploaded into CEDEN shall be submitted annually by March 1 of each year. Only monitoring results from the following requirements shall be reported in CEDEN:

- 1. Shoreline, nearshore, and offshore water quality (sections IV.A and IV.B of this MRP);
- 2. Sediment assessment for physical and chemistry properties (section IV.C.1 of this MRP);
- Sediment toxicity (section IV.C.2 of this MRP);
- 4. Benthic community condition (section IV.C.3 of this MRP);
- 5. Demersal fish and macroinvertebrate trawls (section IV.D.1 of this MRP); and
- Rig fishing (section IV.D.2 of this MRP).

# F. Receiving Water Status and Trends

- 1. Receiving Water Monitoring Report. The Discharger shall submit a receiving water monitoring report, prepared individually or jointly with other discharges to the OOO, once no later than 180 days prior to the expiration date of this Order. The receiving water monitoring report shall cover the following requirements:
  - a. Shoreline, nearshore, and offshore water quality (sections IV.A and IV.B of this MRP);
  - Sediment assessment for physical and chemistry properties (section IV.C.1 of this MRP);
  - Sediment toxicity (section IV.C.2 of this MRP);
  - d. Benthic community condition (section IV.C.3 of this MRP);
  - e. Demersal fish and macroinvertebrate trawls (section IV.D.1 of this MRP);
  - f. Rig fishing (section IV.D.2 of this MRP); and
  - g. Plume tracking (section VI.B of this MRP).
- 2. The report shall include, as a minimum, the following information:
  - A description of climatic and receiving water characteristics at the time of sampling (weather observations, floating debris, discoloration, wind speed and direction, swell or wave action, time of sampling, tide height, etc.);
  - b. A description of sampling stations, including, if such information is available, differences unique to each station (e.g., station location, sediment grain size, distribution of bottom sediments, rocks, shell litter, calcareous worm tubes, etc.);
  - c. A description of the sample collection and preservation procedures used in the survey;

<sup>&</sup>lt;sup>1</sup> See Attachment A for definitions of abbreviations and a glossary of common terms used in this Order.

- d. A description of the specific method used for laboratory analysis;
- e. An in-depth discussion, evaluation (e.g., detailed statistical analyses), interpretation and tabulation of the data including interpretations and conclusions as to whether applicable receiving water limitations in this Order have been attained at each station;
- f. A narrative summary of general observations, including any abnormal conditions; and
- g. An in-depth discussion addressing the questions proposed in each section of the Receiving Water Monitoring Requirements of this MRP.
- 3. **State of the Ocean Report.** The Discharger, either individually or collectively with other discharges to the OOO, shall present an oral report to the San Diego Water Board summarizing the conclusions of the receiving water monitoring report. The State of the Ocean Report shall be given once no later than 180 days prior to the expiration date of this Order. If an oral report cannot be scheduled for a San Diego Water Board meeting, the San Diego Water Board may approve submission of a written State of the Ocean Report. The State of the Ocean Report shall include, at minimum, the following elements:
  - a. Description of the monitoring effort completed;
  - b. The status and trends of receiving water quality conditions; and
  - c. Plans for future monitoring efforts.

#### V. REGIONAL MONITORING REQUIREMENTS

Regional ocean water monitoring provides information about the sources, fates, and effects of anthropogenic contaminants in the coastal marine environment necessary to make assessments over large areas. The large-scale assessments provided by regional monitoring describe and evaluate cumulative effects of all anthropogenic inputs and enable better decision-making regarding protection of beneficial uses of ocean waters. Regional monitoring data assists in the interpretation of core monitoring studies by providing a more accurate and complete characterization of reference conditions and natural variability. Regional monitoring also leads to methods standardization and improved quality control through inter-calibration exercise. The coalitions implementing regional monitoring enable sharing of technical resources, trained personnel, and associated costs. Focusing these resources on regional issues and developing a broader understanding of pollutants effects in ocean waters enables the development of more rapid and effective response strategies. Based on all of these considerations the San Diego Water Board supports regional approaches to monitoring ocean waters.

The Discharger shall, as directed by the San Diego Water Board, participate with other regulated entities, other interested parties, and the San Diego Water Board in development and implementation of new and improved monitoring and assessment programs for ocean waters in the San Diego Region and discharges to those waters. These programs shall be developed and implemented so as to answer the following questions:

- (1) What are the status and trends of conditions in ocean waters in the San Diego Region with regard to beneficial uses? For example:
  - i. Are fish and shellfish safe to eat?
  - ii. Is water quality safe for swimming?
  - iii. Are ecosystems healthy?

- (2) What are the primary stressors causing or contributing to conditions of concern?
- (3) What are the major sources of the stressors causing or contributing to conditions of concern?
- (4) Are the actions taken to address such stressors and sources effective (i.e., environmental outcomes)?

Development and implementation of new and improved monitoring and assessment programs for ocean waters will be guided by the following:

- 1. The Ocean Plan;
- 2. San Diego Water Board Resolution No. R9-2012-0069, Resolution in Support of A Regional Monitoring Framework;
- 3. San Diego Water Board staff report entitled *A Framework for Monitoring and Assessment in the San Diego Region*; and
- 4. Other guidance materials, as appropriate.

### A. Kelp Bed Canopy Monitoring Requirements

Kelp consists of a number of species of brown algae. Along the central and southern California coast, giant kelp (*Macrocystis pyrifera*) is the largest species colonizing rocky, and in some cases sandy, subtidal habitats. Giant kelp is an important component of coastal and island communities in southern California, providing food and habitat for numerous animals. Monitoring of the kelp beds is necessary to answer the following questions:

- (1) What is the maximum areal extent of the coastal kelp bed canopies each year?
- (2) What is the variability of the coastal kelp bed canopy over time?
- (3) Are coastal kelp beds disappearing? If yes, what are factors that could contribute to the disappearance?
- (4) Are new coastal kelp beds forming?

The Discharger shall participate with other Southern California ocean dischargers in an ongoing regional survey of coastal kelp beds in the Southern California Bight. The intent of these surveys is to provide an indication of the health of these kelp beds, recognizing that the extent of kelp bed canopies may change due to a variety of influences.

Kelp beds shall be monitored by means of vertical aerial infrared photography to determine the maximum areal extent of the canopies of coastal kelp beds each year. Surveys shall be conducted as close as possible to when kelp bed canopies are at their greatest extent during the year. The entire San Diego Region coastline, from the international boundary to the San Diego Region/Santa Ana Region boundary shall be photographed on the same day.

Annually by October 1, the Discharger shall submit to the San Diego Water Board a report which summarizes the data, analyses, assessment, and images produced by the surveys. The report is a joint collaboration among multiple ocean dischargers in the Southern California (e.g., Regional 9 Kelp Survey Consortium member agencies). In addition to the kelp bed canopies, the images shall show onshore reference points, locations of all ocean outfalls and diffusers, artificial reefs, areas of known hard-bottom substrate (i.e., rocky reefs), and depth contours at intervals of 30-feet mean lower low water (MLLW). The report shall also be made available in a user-friendly format on a website that is readily available to the public.

The surveys shall be conducted on a "continuous improvement" basis, as needed improvements shall be made in monitoring, analysis, assessment, and/or documentation. For example, these could include:

- 1. More sophisticated analysis of patterns, correlations, and cycles that may be related to the extent of kelp bed canopies; or
- 2. Projects to improve understanding of influences on kelp beds or of how the extent of the canopies of various kelp beds has changed since the early 20th century.

# B. Southern California Bight Monitoring Program Participation Requirements

The Discharger is required to participate in the Southern California Bight Regional Monitoring Program coordinated by the Southern California Coastal Water Research Project (SCCWRP), or any other coordinator named by the San Diego Water Board, pursuant to Water Code sections 13267 and 13383, and 40 CFR section 122.48. The intent of the Southern California Bight Regional Monitoring Program is to maximize the efforts of all monitoring partners using a more cost-effective monitoring design and to best utilize the pooled scientific resources of the Southern California Bight.

During these coordinated sampling efforts, a portion of the Discharger's receiving water sampling and analytical effort, as defined in section IV of this MRP, may be reallocated to provide a regional assessment of the impact of the discharge of wastewater to the Southern California Bight. In that event, the San Diego Water Board shall notify the Discharger in writing that a portion of the requirements to perform the receiving water sampling and analytical effort defined in section IV of this MRP is suspended for the duration of the reallocation. Anticipated modifications to the monitoring program will be coordinated so as to provide a more comprehensive picture of the ecological and statistical significance of monitoring results and to determine cumulative impacts of various pollution sources. The level of resources in terms of sampling and analytical effort redirected from the receiving water monitoring program required under section IV of this MRP shall approximately equal the level of resources provided to implement the regional monitoring and assessment program, unless the San Diego Water Board and the Discharger agree otherwise. The specific scope and duration of the receiving water monitoring program reallocation and redirection shall be determined in writing by the San Diego Water Board, in consultation with the Discharger.

#### VI. SPECIAL STUDIES REQUIREMENTS

#### A. Climate Change Action Plan

The Discharger shall prepare and submit a Climate Change Action Plan (CCAP) within three years of the effective date of this Order. The Discharger may make use of existing climate-change-related plans to comply with this requirement. Changing climate conditions may fundamentally alter the way wastewater facilities are designed and operated. Climate change research indicates the overarching driver of change is increased atmospheric carbon dioxide (CO<sub>2</sub>) from human activity. The increased CO<sub>2</sub> emissions trigger changes to climatic patterns, which increase the intensity of sea level rise and coastal storm surges ( $\Delta$  Sea Level), lead to more erratic rainfall and local weather patterns ( $\Delta$  Weather Patterns), trigger a gradual warming of freshwater and ocean temperatures ( $\Delta$  Water Temperature), and trigger changes to ocean water chemistry ( $\Delta$  Water pH). The CCAP shall identify projected regional impacts on the Facilities and operations due to climate change if current trends continue. The CCAP shall also identify steps being taken or planned to address greenhouse gas emissions attributable to wastewater treatment plants, solids handling, and effluent discharge processes. The CCAP shall also identify steps being taken or planned to address flooding and sea level

rise risks; volatile rain period impacts (both dry and wet weather); challenges in accommodating high and low wastewater flows; impacts on process design parameters due to higher BOD<sub>5</sub>, ammonia (as N), and TSS influent concentrations; impacts on wastewater treatment operations and quality; the potential need to adjust NPDES permit conditions and the Discharger's pollution control program; the financing needed to pay for planned actions; schedules to update the CCAP as more information on climate change and its effect become more available; and any other factors as appropriate.

## B. Plume Tracking Monitoring Program

Plume tracking is a single study or ongoing program designed to assess dispersion and fate of the wastewater plume discharged from the OOO. The Plume Tracking Monitoring Program (PTMP) may be conducted either alone or in collaboration with other agencies discharging through the OOO (e.g., Fallbrook Public Utility District, City of Oceanside, Genentech, as well as agencies that discharge through the Encina and San Elijo ocean outfalls). The PTMP shall be designed to address, at minimum, the following questions:

- (1) Are the current monitoring locations and methods adequate to determine whether the wastewater plume is encroaching on water recreational areas, including, but not limited to, areas used for swimming, scuba diving, surfing, and fishing? If not, what monitoring locations and/or methods are more appropriate?
- (2) How does the brine discharge from the AWT; Genentech, Inc.; the City of Oceanside's Mission Basin Groundwater Purification Facility; Fallbrook's Santa Margarita Groundwater Treatment Plant, along with increased recycled water use and decreased outfall discharge flows, affect the dynamics of the wastewater plume and initial dilution?
- (3) Does the wastewater plume have the potential to interact with wastewater plumes from other ocean outfalls or other sources of pollution, such as storm water?
- (4) What is the fate of the wastewater plume in typical and atypical oceanographic conditions, and when and under what conditions is the wastewater plume no longer distinguishable from ambient receiving water?
- (5) What parameters are most useful for assessing the presence of the wastewater plume?
- (6) What is the variability in the degree of initial dilution that occurs under typical and atypical oceanographic conditions?
- (7) At what distance is the wastewater plume no longer distinguishable from the ambient receiving water?

The Discharger shall develop and submit the following:

- Conceptual Site Model. The Discharger shall construct a conceptual site model (CSM) based on available site-specific data such as the effluent quality at OOO, occurrence of waste constituents in the receiving water and sediment, and direction and magnitude of surface and subsurface currents. The CSM shall include three-dimensional spatial extent and temporal variability of the waste constituents in the receiving water; and the location and exposure points of actual and potential receptors (humans and marine life).
  - The CSM shall be refined and updated as data becomes available. The initial CSM shall include a discussion of the level of uncertainty of conclusions, outline data gaps in the initial CSM, and describe the additional work needed to complete the CSM. Updates to

the CSM shall be included in the plume tracking semiannual progress reports required in section VI.B.4 of this MRP. The initial CSM shall be submitted to the San Diego Water Board with the work plan described in section VI.B.2 of this MRP.

- 2. **Plume Tracking Monitoring Program (PTMP) Work Plan.** The Discharger shall prepare and submit to the San Diego Water Board within 180 days of the effective date of this Order, a PTMP Work Plan designed to guide the collection of information to produce the PTMP described in section VI.B.3 of this MRP. The PTMP Work Plan shall include, but is not limited to, the following:
  - Conceptual Site Model;
  - b. Evaluation of available technologies that may assist with the PTMP;
  - c. Specific questions that will be answered with the PTMP;
  - d. A description of the approach to be taken for conducting a feasibility analysis for:
    - Installation and operation by the Discharger of a permanent, real-time oceanographic mooring system located near the terminal diffuser structure of the OOO;
    - ii. Utilizing advanced oceanographic sampling technologies such as an autonomous underwater vehicle (AUV) or remotely operated towed vehicle (ROTV) either alone or in conjunction with an OOO real-time mooring; and
    - iii. An alternative method identified during the evaluation of available technologies that may assist with the PTMP.
  - e. How the work on the PTMP will be divided amongst the participating agencies; and
  - f. Schedule for completion of all activities and submission of a final PTMP as described in section VI.B.3 below.

The Discharger shall present the submitted PTMP Work Plan at the next available San Diego Water Board meeting for the Board to consider the PTMP Work Plan for approval. The Discharger shall implement the PTMP Work Plan to develop the final PTMP as directed by the San Diego Water Board sixty (60) days after Board approval of the PTMP Work Plan. The Discharger shall notify the San Diego Water Board of the intent to initiate the proposed actions included in the PTMP Work Plan; and comply with any conditions set by the San Diego Water Board.

- 3. **Plume Tracking Monitoring Program (PTMP).** The Discharger shall, in consultation with the San Diego Water Board, prepare and submit a final PTMP, prepared in accordance with the approved PTMP Work Plan, to evaluate dispersion and fate of the wastewater plume discharged from the OOO. The PTMP shall include, but is not limited to, the following elements:
  - a. A feasibility analysis, including an assessment of advantages, disadvantages, cost, usefulness, and effectiveness of the following:
    - i. Installation and operation by the Discharger of a permanent, real-time oceanographic mooring system located near the terminal diffuser structure of the OOO. The mooring system shall be designed to measure, at minimum, direction and velocity of subsurface currents, and ocean stratification. If determined to be feasible, this element shall also include:

- (a) A plan for implementation of the OOO real-time mooring system, including data acquisition and processing; and
- (b) Provision for networking the OOO system to be compatible with similar systems being deployed by other dischargers in the San Diego Region, as well as a third-party system operated by the University of California, San Diego, Scripps Institution of Oceanography in the coastal waters off the City of Del Mar.
- ii. Utilizing advanced oceanographic sampling technologies such as an AUV or ROTV either alone or in conjunction with an OOO real-time mooring system.
- iii. An alternative approach proposed by the Discharger to answer the questions posed above for the PTMP, if applicable.
- b. A detailed description of recommended actions;
- c. A monitoring plan to implement the recommended actions; and
- d. A detailed description and schedule for completion of all activities planned to implement the recommendations in the PTMP, and the schedule for submission of the final results of the PTMP as described in section VI.B.5 of this MRP.

The PTMP shall be submitted in accordance with the timeframe outlined in the approved PTMP Work Plan described in section VI.B.2 of this MRP.

- 4. **PTMP Implementation.** The Discharger shall initiate implementation of the PTMP within sixty (60) days after submission in accordance with the schedule contained in the PTMP, unless otherwise directed by the San Diego Water Board. The Discharger shall notify the San Diego Water Board of the intent to initiate the proposed actions included in the PTMP; and comply with any conditions set by the San Diego Water Board. The Discharger shall submit semiannual progress reports on implementation of the PTMP to the San Diego Water Board on February 1 and August 1 of each year.
- 5. **Plume Tracking Monitoring Reports.** The final results of the PTMP shall be submitted with the Receiving Water Monitoring Report and be included in the State of the Ocean report required in section IV.F of this MRP. The Receiving Water Monitoring Report shall include in-depth discussion, evaluation, interpretation, and tabulation of the project data. Report interpretations and conclusions shall include the state of the receiving waters around the OOO and the estimated locations of the OOO plume during the study.
- 6. Receiving Water Monitoring Recommendations Report. The Discharger shall submit a Receiving Water Monitoring Recommendations Report that includes recommendations for future shoreline, nearshore, and offshore monitoring locations. At minimum, the Discharger shall propose monitoring locations for monitoring stations S6, S7, N6, and N7. The Discharger shall also evaluate the feasibility of event-based monitoring, including collecting samples during certain oceanographic conditions at locations where the plume is most likely to occur. The Receiving Water Monitoring Recommendations Report shall be submitted to the San Diego Water Board no later than 180 days prior to the expiration date of this Order, unless an extension is granted by the San Diego Water Board.

#### VII. REPORTING REQUIREMENTS

# A. General Monitoring and Reporting Requirements

- 1. The Discharger shall comply with all Standard Provisions (Attachment D) related to monitoring, reporting, and recordkeeping.
- 2. The Discharger shall report all instances of noncompliance not reported under sections V.E, V.G, and V.H of the Standard Provisions (Attachment D) at the time monitoring reports are submitted.

# B. Self-Monitoring Reports (SMRs)

- 1. The Discharger shall electronically submit SMRs using the State Water Board's California Integrated Water Quality System (CIWQS) Program website at <a href="http://www.waterboards.ca.gov/water\_issues/programs/ciwqs/">http://www.waterboards.ca.gov/water\_issues/programs/ciwqs/</a>. The CIWQS website will provide additional information for SMR submittal in the event there will be a planned or unplanned service interruption for electronic submittal. SMRs must be signed and certified as required by section V of the Standards Provisions (Attachment D). The Discharger shall maintain sufficient staffing and resources to ensure it submits SMRs that are complete and timely. This includes provision for training and supervision of individuals on how to prepare and submit SMRs.
- 2. The Discharger shall report in the SMR the results for all monitoring specified in this MRP under sections III through IV. The Discharger shall submit SMRs including the results of all required monitoring using USEPA-approved test methods or other test methods specified in this Order. SMRs are to include all new monitoring results obtained since the last SMR was submitted. If the Discharger monitors any pollutant more frequently than required by this Order, the results of this monitoring shall be included in the calculations and reporting of the data submitted in the SMR.
- 3. Monitoring periods and reporting for all required monitoring shall be completed according to the following schedule:

**Table E-10. Monitoring Periods and Reporting Schedule** 

Sampling Frequency	Monitoring Period Begins On	Monitoring Period	SMR Due Date	
Continuous	Permit effective date	All	First day of second calendar month following month of sampling.	
Daily	Permit effective date	(Midnight through 11:59 PM) or any 24-hour period that reasonably represents a calendar day for purposes of sampling.	First day of second calendar month following month of sampling.	
Weekly	Sunday following permit effective date or on permit effective date if on a Sunday	Sunday through Saturday	First day of second calendar month following month of sampling.	
Monthly	First day of calendar month following permit effective date or on permit effective date if that date is first day of the month	1 <sup>st</sup> day of calendar month through last day of calendar month	First day of second calendar month following month of sampling.	

Sampling Frequency	Monitoring Period Begins On	Monitoring Period	SMR Due Date
Quarterly	Closest of January 1, April 1, July 1, or October 1 following (or on) permit effective date	January 1 through March 31 April 1 through June 30 July 1 through September 30 October 1 through December 31	May 1 August 1 November 1 February 1
Semiannually	Closest of January 1 or July 1 following (or on) permit effective date	January 1 through June 30 July 1 through December 31	August 1 February 1
Once during the permit term	Permit effective date	Permit term	No later than 180 days prior to the expiration date of this Order

4. **Reporting Protocols.** The Discharger shall report with each sample result the applicable reported Minimum Level (reported ML, also known as the Reporting Level, or RL) and the current Method Detection Limit (MDL), as determined by the procedure in 40 CFR part 136.

The Discharger shall report the results of analytical determinations for the presence of chemical constituents in a sample using the following reporting protocols:

- Sample results greater than or equal to the reported ML shall be reported as measured by the laboratory (i.e., the measured chemical concentration in the sample).
- b. Sample results less than the reported ML, but greater than or equal to the laboratory's MDL, shall be reported as "Detected, but Not Quantified," or DNQ. The estimated chemical concentration of the sample shall also be reported.
  - For the purposes of data collection, the laboratory shall write the estimated chemical concentration next to DNQ. The laboratory may, if such information is available, include numerical estimates of the data quality for the reported result. Numerical estimates of data quality may be percent accuracy (± a percentage of the reported value), numerical ranges (low to high), or any other means considered appropriate by the laboratory.
- Sample results less than the laboratory's MDL shall be reported as "Not Detected," or ND.
- d. Dischargers are to instruct laboratories to establish calibration standards so that the ML value (or its equivalent if there is differential treatment of samples relative to calibration standards) is the lowest calibration standard. At no time is the Discharger to use analytical data derived from extrapolation beyond the lowest point of the calibration curve.
- 5. Compliance Determination. Compliance with effluent limitations for reportable pollutants shall be determined using sample reporting protocols defined above and in Attachment A of this Order. For purposes of reporting and administrative enforcement by the San Diego Water Board and State Water Board, the Discharger shall be deemed out of compliance with effluent limitations if the concentration of the reportable pollutant in the monitoring sample is greater than the effluent limitation and greater than or equal to the reported ML.

- 6. **Multiple Sample Data.** When determining compliance with a measure of central tendency (arithmetic mean, geometric mean, median, etc.) of multiple sample analyses and the data set contains one or more reported determinations of DNQ or ND, the Discharger shall compute the median in place of the arithmetic mean in accordance with the following procedure:
  - a. The data set shall be ranked from low to high, ranking the reported ND determinations lowest, DNQ determinations next, followed by quantified values (if any). The order of the individual ND or DNQ determinations is unimportant.
  - b. The median value of the data set shall be determined. If the data set has an odd number of data points, then the median is the middle value. If the data set has an even number of data points, then the median is the average of the two values around the middle unless one or both of the points are ND or DNQ, in which case the median value shall be the lower of the two data points where DNQ is lower than a value and ND is lower than DNQ.
- 7. The Discharger shall submit SMRs in accordance with the following requirements:
  - a. The Discharger shall arrange all reported data in a tabular format. The data shall be summarized to clearly illustrate whether the facility is operating in compliance with interim and/or final effluent limitations. The Discharger is not required to duplicate the submittal of data that is entered in a tabular format within CIWQS. When electronic submittal of data is required and CIWQS does not provide for entry into a tabular format within the system, the Discharger shall electronically submit the data in a tabular format as an attachment.
  - b. The Discharger shall attach a cover letter to the SMR. The information contained in the cover letter shall clearly identify violations of the waste discharge requirements; discuss corrective actions taken or planned; and the proposed time schedule for corrective actions. Identified violations must include a description of the requirement that was violated and a description of the violation.
  - c. The Discharger shall add all violations of the waste discharge requirements in CIWQS under the "Violations" tab.

#### C. Discharge Monitoring Reports (DMRs)

The DMRs are USEPA reporting requirements. The Discharger shall electronically certify and submit DMRs together with SMRs using Electronic Self-Monitoring Reports (eSMR) module eSMR 2.5 or any upgraded version. Electronic DMRs submittal shall be in addition to electronic SMR submittal. Information about electronic DMRs submittal is available at the DMR website at:

http://www.waterboards.ca.gov/water issues/programs/discharge monitoring.

#### D. Other Reports

The following reports are required under Special Provisions (sections VI.A and VI.C of this Order), sections I, III, IV, V, and VI of this MRP, and the California Code of Regulations (CCR). The reports shall be submitted to the San Diego Water Board using the State Water Board's CIWQS program website, unless otherwise noted. The reports must be signed and certified as required by section V of the Standards Provisions (Attachment D). The CIWQS website will provide additional information for SMR submittal in the event of a planned or unplanned service interruption for electronic submittal.

**Table E-11. Other Reports** 

Report	Location of requirement	Due Date		
ROWD (for reissuance)	Table 3 and Section VI.A.2.b	No later than 180 days before the Order expiration date <sup>1</sup>		
Treatment Plant Capacity Report	Section VI.C.5.a	Four years prior to reaching plant design capacity¹		
Annual Industrial Waste Survey	Section VI.C.5.b.ii	Annually no later than March 1		
Annual Biosolids Report	Section VI.C.5.c.viii	Annually no later than February 19		
DMR-QA Study	Section I.G of this MRP	Annually no later than December 31 <sup>2</sup>		
Initial Investigation TRE Work Plan	Section III.C.6 of this MRP	Within 90 days of the effective date of this Order		
Sediment Monitoring Work Plan	Section IV.C.4 of this MRP	Within 180 days of the effective date of this Order		
CEDEN	Section IV.E of this MRP	Annually no later than March 1		
Receiving Water Monitoring Report	Sections IV.F.1 and IV.F.2 of this MRP	No later than 180 days prior to the expiration date of this Order		
State of the Ocean Report	Section IV.F.3 of this MRP	No later than 180 days prior to the expiration date of this Order		
Kelp Bed Canopy Report	Section V.A of this MRP	Annually no later than October 1		
CCAP	Section VI.A of this MRP	No later than three years of the effective date of this Order		
Plume Tracking Monitoring Program Work Plan	Section VI.B.2 of this MRP	Within 180 days of the effective date of this Order		
Plume Tracking Monitoring Program	Section VI.B.3 of this MRP	As specified in the Plume Tracking Monitoring Plan Work Plan		
Plume Tracking Semiannual Progress Report	Section VI.B.4 of this MRP	After implementation of PTMP January 1 through June 30: due August 1 July 1 through December 31: due February 1		
Receiving Water Monitoring Recommendations Report	Section VI.B.6 of this MRP	No later than 180 days prior to the expiration date of this Order		
Sanitary Sewer Overflow (SSO) Reports	Section III.A.2, Table H-2	See Section III.A.2, Table H-2		
Collection System Questionnaire	Section III.A.2, Table H-2	Every 12 Months		

Submit in person or by mail to the San Diego Water Board office (2375 Northside Drive. Suite 100, San Diego, CA 92108) or by email at <a href="mailto:SanDiego@waterboards.ca.gov">SanDiego@waterboards.ca.gov</a>.

<sup>&</sup>lt;sup>2</sup> See section I.H. of this MRP for instructions on how to submit the study.

# ATTACHMENT F - FACT SHEET

## **CONTENTS**

I.		mit Information	
II.	Fac	ility Description	F-4
	A.	Description of Wastewater and Biosolids Treatment and Controls	F-5
	B.	Discharge Points and Receiving Waters	F-6
	C.	Summary of Existing Requirements and Self-Monitoring Report (SMR) Data	F-7
	D.	Compliance Summary	F-10
	E.	Planned Changes	
III.		licable Plans, Policies, and Regulations	
	, ър А.	Legal Authorities	
	В.	California Environmental Quality Act (CEQA)	
	C.	State and Federal Laws, Regulations, Policies, and Plans	
	D.	Impaired Water Bodies on the CWA section 303(d) List	
	E.	Other Plans, Polices, and Regulations	
IV.		ionale for Effluent Limitations and Discharge Specifications	
	Α.	Discharge Prohibitions	
	В.	Technology-Based Effluent Limitations (TBELs)	
		1. Scope and Authority	
		Applicable Technology-Based Effluent Limitations	
	C.	Water Quality-Based Effluent Limitations (WQBELs)	
	•	1. Scope and Authority	
		Applicable Beneficial Uses and Water Quality Criteria and Objectives	
		Determining the Need for WQBELs	
		4. WQBEL Calculations	
		5. Whole Effluent Toxicity (WET)	
	D.	Final Effluent Limitation Considerations	
		Anti-Backsliding Requirements	
		2. Antidegradation Policies	
		Stringency of Requirements for Individual Pollutants	
	E.	Interim Effluent Limitations – Not Applicable	
	F.	Land Discharge Specifications – Not Applicable	
	G.	Recycling Specifications – Not Applicable	
V.	Rati	ionale for Receiving Water Limitations	
VI.		ionale for Provisions	
	A.	Standard Provisions	F-34
	B.	Special Provisions	F-34
		1. Reopener Provisions	F-34
		2. Special Studies, Technical Reports, and Additional Monitoring Requirements	F-35
		3. Best Management Practices and Pollution Prevention	
		4. Construction, Operation, and Maintenance Specifications	
		5. Special Provisions for Wastewater Facilities	
		6. Other Special Provisions – Not Applicable	
		7. Compliance Schedules – Not Applicable	
VII.	Rati	ionale for Monitoring and Reporting Requirements	
	A.	Core Monitoring Requirements	
	B.	Receiving Water Monitoring	

		Surf Zone Water Quality Monitoring Requirements	
		2. Near Shore and Offshore Water Quality Monitoring Requirements	F-40
		3. Benthic Monitoring Requirements	F-41
		4. Fish and Macroinvertebrate Monitoring Requirements	F-42
		5. Groundwater – Not Applicable	F-43
	C.	Regional Monitoring Requirements	F-43
		1. Kelp Bed Canopy Monitoring Requirements	F-43
		2. Southern California Bight Regional Monitoring Program Participation Requirements .	F-44
	D.	Special Studies Requirements	
	E.	Other Monitoring Requirements	F-45
VIII.	Publ	lic Participation	
	A.	Notification of Interested Parties	
	B.	Written Comments	
	C.	Public Hearing	
	D.	Reconsideration of Waste Discharge Requirements	
	E.	Information and Copying	
	F.	Register of Interested Persons	
	G.	Additional Information	F-47
		TABLES	
Tabl	e F-1	1. Facility Information	F-3
Tabl	e F-2	2. Historic Effluent Limitations and Monitoring Data at EFF-001 <sup>1</sup>	F-7
		B. Historic Effluent Limitations and Monitoring Data at EFF-002 <sup>1</sup>	
		1. Historic Effluent Limitations and Monitoring Data at EFF-003 <sup>1</sup>	
Tabl	e F-5	5. Basin Plan Beneficial Uses	F-12
Tabl	e F-6	6. Ocean Plan Beneficial Uses	F-12
		7. Factors Considered Pursuant to 40 CFR section 125.3(d)	
		B. Summary of TBELs Based on Secondary Treatment Standards <sup>1</sup>	
		9. Summary of TBELs on Table 2 of the Ocean Plan <sup>1</sup>	
		10. RPA Results Summary <sup>1</sup>	
		11. Pollutants Having Background Concentrations <sup>1</sup>	
		12. Example Parameter Water Quality Objectives <sup>1</sup>	
		13. Summary of WQBELs at Monitoring Location EFF-003 <sup>1</sup>	
Tabl	e F-1	14. Summary of Performance Goals at Monitoring Location EFF-003 <sup>1</sup>	F-26

#### ATTACHMENT F - FACT SHEET

As described in section II.B of this Order, the California Regional Water Quality Control Board, San Diego Region (San Diego Water Board) incorporates this Fact Sheet as findings of the San Diego Water Board supporting the issuance of this Order. This Fact Sheet includes the legal requirements and technical rationale that serve as the basis for the requirements of this Order.

This Order has been prepared under a standardized format to accommodate a broad range of discharge requirements for Dischargers in California. Only those sections or subsections of this Order that are specifically identified as "not applicable" have been determined not to apply to this Discharger. Sections or subsections of this Order not specifically identified as "not applicable" are fully applicable to this Discharger.

#### I. PERMIT INFORMATION

The following table summarizes administrative information related to the Facility.

**Table F-1. Facility Information** 

WDID	9 000001182				
Discharger	Marine Corps Base, Camp Pendleton				
Name of Facility	Southern Regional Tertiary Treatment Plant and Advanced Water Treatment Plant at Haybarn Canyon				
Facility Address	Southern Regional Tertiary Treatment Plant (SRTTP)	Building 200831 Camp Pendleton, CA 92055 San Diego County			
Tacility Address	Advanced Water Treatment Plant at Haybarn Canyon (AWT)	Building 2470B1 Camp Pendleton, CA 92055 San Diego County			
Facility Contact, Title and Phone	Joel Heywood, Assistant Director for Operations and Maintenance				
Authorized Person to Sign and Submit Reports	John O. Simpson, Director, Water Resources Division, (760) 725-1059 Joel Heywood, Assistant Director for Operations and Maintenance				
Mailing Address	Building 2291 Box 555013, Camp Pendleton, CA 92055				
Billing Address	Same as mailing address				
Type of Facility	Wastewater treatment facility for military base 4952) and groundwater treatment facility	e (federal facility, SIC No.			
Major or Minor Facility	Major				
Threat to Water Quality	1				
Complexity	Α				
Pretreatment Program	No – source control program				
Recycling Requirements	Producer and distributor (regulated under separate waste discharge requirements (WDRs))				
Facility Permitted Flow	SRTTP and AWT: 3.6 million gallons per day	(MGD)			
Facility Design Flow	SRTTP: 7.5 MGD	-			
Watershed	Pacific Ocean				
Receiving Water	Pacific Ocean				
Receiving Water Type	Ocean waters				

- **A.** The Marine Corps Base, Camp Pendleton (Discharger) is the owner and operator of the SRTTP and the associated pump stations/land outfalls; together these facilities comprise a federally-owned wastewater treatment facility. The Discharger also owns and operates the AWT, which treats groundwater for municipal potable water supply, and the associated pump stations/land outfalls with the AWT brine discharge. The SRTTP, the AWT, and the associated pump stations/land outfalls are collectively referred to as the Facilities.
  - For the purposes of this Order, references to the "discharger" or "permittee" in applicable federal and State laws, regulations, plans, or policy are held to be equivalent to references to the Discharger herein.
- B. The Facilities discharge tertiary-treated wastewater and waste brine to the Pacific Ocean, a water of the United States. The Discharger was previously regulated by Order No. R9-2013-0112 and National Pollutant Discharge Elimination System (NPDES) Permit No. CA0109347 adopted on November 13, 2013 and expired on December 31, 2018. Attachment B provides a map of the area around the Facilities. Attachment C provides flow schematics of the Facilities.
- C. The Discharger filed a report of waste discharge (ROWD) and submitted an application for reissuance of its WDRs and NPDES permit on June 11, 2018. The application was deemed complete on July 25, 2018. The San Diego Water Board conducted a site visit on November 29, 2016 for the SRTTP; on February 15, 2017 for the SRTTP's sewage collection system; and on October 18, 2018 for the AWT, to observe operations and collect additional data to develop permit limitations and requirements for waste discharge.
- D. Regulations at title 40 of the Code of Federal Regulations (40 CFR) section 122.46 limit the duration of NPDES permits to a fixed term not to exceed five years. Accordingly, Table 3 of this Order limits the duration of the discharge authorization. However, pursuant to California Code of Regulations (CCR), title 23, section 2235.4, the terms and conditions of an expired permit are automatically continued pending reissuance of the permit if the Discharger complies with all federal NPDES requirements for continuation of expired permits.

## II. FACILITY DESCRIPTION

The SRTTP treats wastewater from the southern portion of the Marine Corps Base, Camp Pendleton (MCBCP). The source of the influent into the SRTTP is primarily domestic in nature from residences, commercial areas, and offices. The SRTTP service area has an estimated population of 60,758 which includes active duty military residents; dependents residing on-base; military personnel either training on the installation or working on the installation but living off-base; and civilian staff and visitors.

The Discharger identified two major industrial discharges to the SRTTP: the 21 Area Oily Waste System and the 31 Area Mess Hall Building 3120. Minor industrial sources have been identified as the Naval Hospital Camp Pendleton, dental clinics, food service establishments, non-closed loop wash racks, self-regenerating water softeners, and the North County Transit District Stuart Mesa Maintenance Facility. Irregular discharges into the SRTTP's sanitary sewer system are managed through the MCBCP's source control program. Such discharges can include groundwater from construction activities, treated groundwater from cleanup sites, grey water generated during military field exercises, and hydrostatic test waters.

The Discharger withdraws groundwater from within the Ysidora Hydrologic Area for treatment at the South Water System Iron/Manganese Water Treatment Plant 240162 (IM Plant 24). After the IM Plant 24, the Discharger further treats the groundwater at the AWT for potable water consumption.

### A. Description of Wastewater and Biosolids Treatment and Controls

# 1. Southern Regional Tertiary Treatment Plant (SRTTP)

The SRTTP headworks consists of the coarse bar screens, influent pump station wetwell, flow meter, fine drum screens, grit collectors, drain pump station to receive the SRTTP return flows, and (if necessary, to neutralize phosphorous) alum feed system. As an added design enhancement, if the influent pump station should go down for any reason, flow will automatically be diverted to the Lemon Grove Impoundment Basins for containment to prevent a spill.

The effluent from the grit collectors gravity-flows into secondary treatment (sequencing batch reactors, SBR). The SBRs operate in four different sequences or steps which are fill, react/compressed air, settle, and decant. A methanol feed system is available to provide supplemental carbon to the SBRs through a dedicated line at each SBR.

The SRTTP's tertiary treatment process includes three flow equalization basins (total storage capacity of one million gallons), filter feed pumps, disk filters, sodium hypochlorite generation system, disinfection contact basins, and recycled water pumps and metering facilities. The Discharger sends the disinfected tertiary-treated wastewater into the MCBCP's recycled water distribution system for landscape irrigation under the Master Recycling Permit Order No. R9-2018-0023¹. The MCBCP has four designated reuse sites: 11 Area Sport Activity Field – Mission hydrologic subarea (HSA) 903.10, Horse Pasture – Mission HSA 903.10, Marine Memorial Golf Course Mission HSA 903.10, and Front Gate – Lower Ysidora HSA 902.10. The Discharger also pumps the disinfected tertiary-treated wastewater to the Red Beach disposal area and the new Ysidora Flats injection field to function as a seawater intrusion barrier under the Master Recycling Permit Order No. R9-2018-0023. The Discharger also uses the tertiary-treated wastewater in the SRTTP's industrial/process water system.

Between the disk filters and the disinfection contact basins, the SRTTP has an overflow weir structure that can send the filtered/unchlorinated flow to the Oceanside Ocean Outfall Pump Station (OOOPS). However, during daily peak flow operating conditions when effluent demands exceed the SRTTP's discharge flow limit through the OOOPS and when sufficient recycled water demand is not available, the overflow weir structure sends some or all of the filtered/unchlorinated flow to Lemon Grove Impoundment Basins. From the Lemon Grove Impoundment Basins, during daily low flow periods, the Discharger can send the flow to the drain pump station/headworks, disk filters, disinfection contact basins, or the overflow weir structure/OOOPS.

The Discharger pumps grit and debris from the grit collectors to the grit classifiers located adjacent to the influent pump station. In the grit classifiers, grit and debris is washed to remove organics and then discharged to a roll-off container for disposal in the MCBCP Las Pulgas Landfill. The grit slurry supernatant is returned to the drain pump station/headworks. The SRTTP's biosolids processing facilities include a waste activated sludge holding tank, three aerobic digesters for sludge stabilization, gravity belt thickener for sludge thickening, centrifuges for sludge dewatering, and an onsite biosolids storage facility. If the sludge is non-hazardous, the Discharger send the biosolids to the municipal landfill.

Order No. R9-2018-0023, Master Recycling Permit for the United States Marine Corps Base Camp Pendleton, Southern Regional Tertiary Treatment Plant, San Diego County, adopted by the San Diego Water Board on May 9, 2018.

The SRTTP design capacity is 7.5 MGD. From January 2014 to June 2019, the average influent flow to the SRTTP was 2.0 MGD and the average effluent flow from the SRTTP to the Oceanside Ocean Outfall (OOO) was 1.6 MGD. From January 2014 to June 2019, the Discharger sent an annual average 0.4 MGD to reuse sites for irrigation.

# 2. Advanced Water Treatment Plant at Haybarn Canyon (AWT)

The treatment systems for the AWT consists of liquid granulated activated carbon (LGAC), which is currently non-operational; cartridge filters/reverse osmosis (RO), which treats a portion of the groundwater to achieve a total dissolved solids concentration of less than 350 milligram per liter (mg/L); and corrosion control (CCT) chemical injection systems.

The brine pump station at the AWT sends the RO concentrate (waste brine) from the RO trains to the OOOPS through a 16-inch diameter land outfall that runs along Vandegrift Boulevard for approximately seven miles. The AWT also includes a 3-million-gallon emergency Brine Storage Reservoir to be used if the Discharger is unable to send the waste brine to the OOOPS. If waste brine is sent to the Brine Storage Reservoir, the waste brine is later released from the Brine Storage Reservoir directly to the 16-inch diameter land outfall, downstream from the effluent sampling point (Monitoring Location EFF-003).

The AWT has a potable water production design capacity of 8.64 MGD which results in less than 2 MGD of waste brine. The Discharge requested a maximum brine flow of 1.73 MGD. From January 2014 to June 2019, the average brine flow from the AWT to the OOO ranged from 0 to 0.38 MGD. In 2018, the Discharger produced an average 4.5 MGD of potable water from the AWT.

#### B. Discharge Points and Receiving Waters

The filtered/unchlorinated secondary-treated wastewater from the SRTTP and the waste brine from the AWT commingle at the OOOPS, which is located at the SRTTP. From the OOOPS, a 16-inch ductile iron land outfall conveys the effluent to the OOO, where the land outfall connects to the OOO on South Pacific Street just north of the mouth of the Loma Alta Creek. The Discharger is responsible for the operation and maintenance of the land outfall up to the border of the City of Oceanside on Harbor Boulevard at Carmello Street. The City of Oceanside (City) maintains the land outfall within the city limits.

At the OOO, the effluent from the Discharger commingles with the effluent from the City's San Luis Rey Water Reclamation Facility; the City's La Salina Wastewater Treatment Plant; the City's Mission Basin Groundwater Purification Facility; Genentech Inc.; and the Fallbrook Public Utility District's Fallbrook Water Reclamation Plant.<sup>2</sup>

<sup>&</sup>lt;sup>2</sup> Wastewater and waste brine from the City is regulated by separate WDRs, Order No. R9-XXXX-XXXX, NPDES No. CA0107433, Waste Discharge Requirements for the City Of Oceanside, San Luis Rey Water Reclamation Facility, La Salina Wastewater Treatment Plant, and Mission Basin Groundwater Purification Facility Discharges to the Pacific Ocean via the Oceanside Ocean Outfall.

Waste brine from Genentech, Inc. is regulated by separate WDRs, Order No. R9-XXXX-XXXX, NPDES No. CA0109193, Waste Discharge Requirements for Genentech Inc., Discharge to the Pacific Ocean via the Oceanside Ocean Outfall).

Effluent from the Fallbrook Water Reclamation Plant is regulated by separate WDRs, Order No. R9-XXXX-XXXX, NPDES No. CA0108031, Waste Discharge Requirements for the Fallbrook Public Utility District Wastewater Treatment Plant No. 1 Discharge to the Pacific Ocean via the Oceanside Ocean Outfall).

The City owns and operates the OOO which starts just north of the mouth of the Loma Alta Creek and east of South Pacific Street. The OOO extends southwesterly approximately 8,850 feet offshore to a depth of approximately 100 feet. The OOO is a steel pipe with a 1-inch-thick cement mortar interior lining and 2.75-inch-thick cement mortar outer jacket. In the letter dated May 1, 2014, the City reported that the average effective internal diameter of the OOO, considering the muck and sediment buildup, is 34.3 inches. The OOO terminates with a 230-foot diffuser collinear with the rest of the outfall and extends to a depth of approximately 108 feet. The diffuser has fourteen 5-inch-diameter ports and ten 4-inch-diameter ports. The terminus of the diffuser is located at Latitude 33° 09' 46" North, Longitude 117° 23' 29" W.

As the owner/operator, the City has the ability to control discharges to the OOO. The City has a contract with the Fallbrook Public Utility District to discharge an average annual flowrate of 2.7 MGD of treated wastewater from the Fallbrook Water Reclamation Plant through the OOO, subject to WDRs contained in Order No. R9-XXXX-XXXX (NPDES No. CA0108031). The City has a contract with the Discharger to discharge up to 3.6 MGD of disinfected secondary-treated and tertiary-treated wastewater from the Southern Regional Tertiary Treatment Plant and waste brine from the Advanced Water Treatment Plant at Haybarn Canyon to the Pacific Ocean through the OOO, subject to WDRs contained in this Order. As of 2008, the City has a contract with Genentech Inc. to discharge a wastewater flow up to 1.396 MGD to the San Luis Rey Water Reclamation Facility and to discharge brine flow up to 0.85 MGD to the OOO, subject to WDRs contained in Order No. R9-XXXX-XXXX.. In the letter dated May 1, 2014, the City reported that, due to the muck, sediment, and biological growth buildup in the OOO resulting in high friction losses in the OOO, the capacity of the OOO is 41.5 MGD.

# C. Summary of Existing Requirements and Self-Monitoring Report (SMR) Data

Effluent limitations contained in Order No. R9-2013-0112 for discharges from the Facilities and representative monitoring data obtained at Monitoring Locations EFF-001 (Discharge Point No. 001), EFF-002, EFF-003 are as follows:

Table F-2. Historic Effluent Limitations and Monitoring Data at EFF-001<sup>1</sup>

		Effluent Limitation <sup>2,3</sup>			Monitoring Data (From January 2014 To June 2019)				
Parameter	Units	Six-Month Median	30-Day Average	Maximum Daily	Instantaneous Maximum	Highest Six-Month Median Discharge	Highest 30-Day Average Discharge	Highest Maximum Daily Discharge	Highest Instantaneous Maximum
Flow	MGD		3.64				2.64		
Chronic Toxicity <sup>5</sup>	Chronic Toxicity Unit (TUc)			88				<21.9	

Parameter	Units	Effluent Limitation <sup>2,3</sup>				Monitoring Data (From January 2014 To June 2019)			
		Six-Month Median	30-Day Average	Maximum Daily	Instantaneous Maximum	Highest Six-Month Median Discharge	Highest 30-Day Average Discharge	Highest Maximum Daily Discharge	Highest Instantaneous Maximum
Copper, Total Recoverable	microgram per liter (µg/L)	9.00E+01	1	8.82E+02	2.47E+03	8.26E+00	1	1.11E+01	1.11E+01
	pound per day (lbs/day)	2.70E+00	I	2.65E+01	7.40E+01	4.7E-01	1	1.9E-01	1.2E-01
Total Chlorine	μg/L	1.76E+02	-	7.04E+02	5.28E+03	<1.0E+02	-	4.6E+03	4.6E+03
Residual	lbs/day	5.28E+00		2.11E+01	1.59E+02	<2.9E+00		6.3E+00	8.2E+01
Endrin	μg/L	1.76E-01		3.52E-01	5.28E-01	<1.0E-02		<9.7E-03	<1.0E-02
LIIdilli	lbs/day	5.28E-03		1.06E-02	1.59E-02	<1.2E-04		<1.2E-04	<1.2E-04
HCH	μg/L	3.52E-01		7.04E-01	1.06E+00	<1.0E-02		<9.7E-03	<1.1E-02
11011	lbs/day	1.06E-02		2.11E-02	3.17E-02	2.2E-04		2.2E-04	2.2E-04
Aldrin	μg/L		1.94E-03				<2.5E-03		
	lbs/day		5.81E-05				<2.8E-05		
Beryllium, Total	μg/L		2.90E+00				<1.0E-01		
Recoverable	lbs/day		8.72E-02				<1.1E-03		
Dieldrin	μg/L		3.52E-03				<5.1E-03		
	lbs/day		1.06E-04				<5.6E-05		
Heptachlor	µg/L		4.40E-03				<5.1E-03		
11412	lbs/day		1.32E-04 1.76E-03				<5.6E-05 <5.1E-03		
Heptachlor Epoxide	μg/L lbs/day		5.28E-05				<5.1E-03 <5.6E-05		
•	•		1.85E-02				<5.0E-05		
Hexachloro- benzene	μg/L lbs/day		5.55E-04				<5.1E-01 <5.1E-03		
Polynuclear	µg/L		7.74E-01				<5.1E-03		
Aromatic Hydrocarbons (PAHs)	lbs/day		2.33E-02				<5.6E-02		
Polychlorinated	μg/L		1.67E-03				<2.5E-01		
Biphenyls (PCBs)	lbs/day		5.02E-05				<2.1E-03		
TCDD	μg/L		3.43E-07				8.96E-08		
equivalents	lbs/day		1.03E-08				1.2E-12		
Toyonhono	μg/L		1.85E-02				<1.1E-02		
Toxaphene	lbs/day		5.55E-04				<3.9E-04		

<sup>&</sup>lt;sup>1</sup> See Attachment A for definitions of abbreviations and a glossary of common terms used in this Order.

- <sup>2</sup> Mass emission rate (MER) effluent limitations are based on the permitted flow rate for the Facilities (3.6 MGD).
- <sup>3</sup> Scientific "E" notation is used to express certain values. In scientific "E" notation, the number following the "E" indicates that position of the decimal point in the value. Negative numbers after the "E" indicate that the value is less than 1, and positive numbers after the "E" indicate that the value is greater than 1. In this notation a value of 6.1 E-02 represents 6.1 x 10<sup>-2</sup> or 0.061, 6.1E+02 represents 6.1 x 10<sup>2</sup> or 610, and 6.1E+00 represents 6.1 x 10<sup>0</sup> or 6.1.
- <sup>4</sup> Applied as an Average Monthly
- Chronic toxicity expressed as Chronic Toxicity Units (TUc) = 100/NOEL, where NOEL (No Observed Effect Level) is expressed as the maximum percent effluent or receiving water that causes no observable effect on a test organism.

Table F-3. Historic Effluent Limitations and Monitoring Data at EFF-002<sup>1</sup>

Parameter	Units	E	ffluent Lim	itation <sup>2</sup>	Monitoring Data (From January 2014 To June 2019)			
		Average Monthly	Average Weekly	Instantaneous Maximum	Highest Average Monthly Discharge	Highest Average Weekly Discharge	Highest Instantaneous Maximum	
Biochemic al Oxygen	milligram per liter (mg/L)	30	45		3.81	6.28		
Demand (5-Day @	lbs/day	901	1,351		63	91		
(3-Day @ 20°C) (BOD₅)	% Removal	85³			83 <sup>3</sup>			
Total	mg/L	30	45		4.4	9.8		
Suspended	lbs/day	901	1,351		46	110		
Solids (TSS)	% Removal	85³			89 <sup>3</sup>			
рН	standard units	-	1	$6.0 - 9.0^4$			$6.6 - 7.9^4$	
Oil and	mg/L	25	40	75	<1.31	<1.31	<1.31	
Grease	lbs/day	361	557	1,082	<6	<14	<6	
Settleable Solids	milliliter per liter (ml/L)	1.0	1.5	3.0	<0.2	0.34	26	
Turbidity	nephelometric turbidity unit (NTU)	75	100	225	3.25	53.7	53.7	

<sup>&</sup>lt;sup>1</sup> See Attachment A for definitions of abbreviations and a glossary of common terms used in this Order.

Table F-4. Historic Effluent Limitations and Monitoring Data at EFF-003<sup>1</sup>

	Units	Effluent Limitation <sup>2</sup>			Monitoring Data (From January 2014 To June 2019)		
Parameter		Average Monthly	Average Weekly	Instantaneous Maximum	Highest Average Monthly Discharge	Highest Average Weekly Discharge	Highest Instantaneous Maximum
TSS	mg/L	60			1.3		
	lbs/day	866			7.6		
рН	standard units			$6.0 - 9.0^3$			$6.4 - 8.2^3$

<sup>&</sup>lt;sup>2</sup> MER effluent limitations are based on the permitted flow rate for the Facilities (3.6 MGD).

<sup>&</sup>lt;sup>3</sup> Lowest average monthly percent removal.

<sup>&</sup>lt;sup>4</sup> Minimum and maximum value.

	Units	Effluent Limitation <sup>2</sup>			Monitoring Data (From January 2014 To June 2019)		
Parameter		Average Monthly	Average Weekly	Instantaneous Maximum	Highest Average Monthly Discharge	Highest Average Weekly Discharge	Highest Instantaneous Maximum
Oil and Grease	mg/L	25	40	75	6.51	6.51	6.51
	lbs/day	361	557	1,082	16.3	16.3	16.3
Settleable Solids	ml/L	1.0	1.5	3.0	<0.2	<0.2	<0.2
Turbidity	NTU	75	100	225	0.3	3.74	3.74

<sup>&</sup>lt;sup>1</sup> See Attachment A for definitions of abbreviations and a glossary of common terms used in this Order.

# D. Compliance Summary

As of August 2019, the Discharger has reported the following violations of Order No. R9-2013-0112.

- 1. Order No. R9-2013-0112, section III.A prohibits the discharge of waste from the Facilities to a location other than the OOO (Discharge Point No. 001), unless specifically regulated by this Order or separate WDRs.
  - a. On April 20, 2015, 25 gallons of tertiary-treated wastewater spilled from air relief valve (ARV) no. 3 at the MCBCP. The ARV was disassembled, inspected, cleaned, and returned to service that same day.
  - On July 10, 2017, 1,496 gallons of tertiary-treated wastewater spilled from ARV No. 1 at the MCBCP. A cracked seal was repaired, and the valve was returned to service July 11, 2107
- 2. Order No. R9-2013-0112, section IV.A.1.a, Table 5, states that the instantaneous maximum effluent limitation for settleable solids is 3.0 ml/L at Monitoring Location EFF-002. The Discharger exceeded this limitation with reported values of 8.5 to 26 ml/L in December 2015. To address this issue, the Discharger increased the air loading and added polymer to improve solids settling within the sequence batch reactor.
- 3. As required by Order No. R9-2013-0112, section VI.C.2.b,iv, the Discharger is required to include a detailed summary of spills in the monthly self-monitoring report (SMR) for the month in which the spill occurred. If no spills occurred during the calendar month, the Discharger is required to report no spills in the monthly SMR for that calendar month. On October 31, 2016, the Discharger had not included any spill logs in its monthly SMRs.
- 4. Order No. R9-2013-0112, Attachment D, section I.D states, "The Discharger shall at all times properly operate and maintain all facilities and systems of treatment and control (and related appurtenances) which are installed or used by the Discharger to achieve compliance with the conditions of this Order." On February 25, 2015, 7,000 gallons of digester sludge spilled at the SRTTP Digester No. 3. The spill was recovered. The Discharger developed a standard operating procedure (SOP) for temporary pumping operations and conducted training to avoid future occurrences.
- 5. Order No. R9-2013-0112, Attachment E, section III, Table E-2, states that BOD<sub>5</sub> and TSS shall be monitored five times per week at Monitoring Location INF-001. The

<sup>&</sup>lt;sup>2</sup> MER effluent limitations are based on a flow rate of 1.73 MGD.

<sup>&</sup>lt;sup>3</sup> Minimum and maximum value.

Discharger only reported three monitoring results for the week of May 11, 2014 at Monitoring Location INF-001 and thus did not meet the minimum monitoring requirements. The Discharger stated that this was the result of a power unit failure and replaced the power unit.

- 6. Order No. R9-2013-0112, Attachment E, section IV.B, Table E-4, states that turbidity shall be monitored once per week at Monitoring Location EFF-002. During the following weeks, the Discharger did not include any turbidity monitoring results at Monitoring Location EFF-002 and thus did not meet the minimum monitoring requirements: December 6, 2015; May 8, 2016; June 5, 2016; and October 9, 2016.
- 7. Order No. R9-2013-0112, Attachment E, section X.B.3, Table E-15, states that the monthly SMRs are due the first day of the second calendar month following the month of sampling. The October 2016 monthly report was submitted past the due date of December 1, 2016 on December 7, 2016.

# E. Planned Changes

As noted in its ROWD, the Discharger has no planned changes to the Facilities during the term of this Order.

## III. APPLICABLE PLANS, POLICIES, AND REGULATIONS

The requirements contained in this Order are based on the requirements and authorities described in this section.

# A. Legal Authorities

This Order serves as WDRs pursuant to article 4, chapter 4, division 7 of the California Water Code (Water Code) (commencing with section 13260). This Order is also issued pursuant to section 402 of the federal Clean Water Act (CWA) and implementing regulations adopted by the U. S. Environmental Protection Agency (USEPA) and chapter 5.5, division 7 of the Water Code (commencing with section 13370). It shall serve as an NPDES permit authorizing the Discharger to discharge into waters of the United States at the discharge location described in Table 2 subject to the WDRs in this Order.

### B. California Environmental Quality Act (CEQA)

Under Water Code section 13389, this action to adopt an NPDES permit is exempt from the provisions of chapter 3 of CEQA, (commencing with section 21100) of division 13 of the Public Resources Code.

## C. State and Federal Laws, Regulations, Policies, and Plans

1. **Water Quality Control Plan.** The San Diego Water Board adopted a *Water Quality Control Plan for the San Diego Basin* (Basin Plan) on September 8, 1994 that designates beneficial uses, establishes water quality objectives, and contains implementation programs and policies to achieve those objectives for the Pacific Ocean and other receiving waters addressed through the plan. Subsequent revisions to the Basin Plan have also been adopted by the San Diego Water Board and approved by the State Water Board. Beneficial uses applicable to the Pacific Ocean specified in the Basin Plan are summarized in Table F-5 below:

Discharge Point

Receiving Water Name

Beneficial Use(s)

Industrial service supply (IND); navigation (NAV); water contact recreation (REC-1); non-contact recreation (REC-2); commercial and sport fishing (COMM); preservation of biological habitats of special significance (BIOL); wildlife habitat (WILD); rare, threatened, or endangered species (RARE); marine habitat (MAR); aquaculture (AQUA); migration of aquatic organisms (MIGR); spawning, reproduction, and/or early development (SPWN); and shellfish harvesting (SHELL).

Table F-5. Basin Plan Beneficial Uses

In order to protect the beneficial uses, the Basin Plan establishes water quality objectives and a program of implementation. Requirements of this Order implement the Basin Plan.

2. California Ocean Plan. The State Water Board adopted the *Water Quality Control Plan for Ocean Waters of California, California Ocean Plan* (Ocean Plan) in 1972 and amended it in 1978, 1983, 1988, 1990, 1997, 2000, 2005, 2009, 2012, 2015, and 2018. The State Water Board adopted the latest amendment on August 7, 2018, the USEPA approved the amendments on March 22, 2019, and it became effective on March 22, 2019. The Ocean Plan is applicable, in its entirety, to point source discharges to the ocean. The Ocean Plan identifies beneficial uses of ocean waters of the State to be protected as summarized in Table F-7 below:

 Discharge Point
 Receiving Water
 Beneficial Uses

 001
 Pacific Ocean
 IND; REC-1; REC-2, including aesthetic enjoyment; NAV; COMM; mariculture; preservation and enhancement of designated Areas of Special Biological Significance (ASBS); rare and endangered species; MAR; fish migration; fish spawning; and SHELL.

Table F-6. Ocean Plan Beneficial Uses

In order to protect the beneficial uses, the Ocean Plan establishes water quality objectives and a program of implementation. Requirements of this Order implement the Ocean Plan.

- 3. Alaska Rule. On March 30, 2000, USEPA revised its regulation that specifies when new and revised State and tribal water quality standards (WQS) become effective for CWA purposes (40 CFR section 131.21, 65 Fed. Reg. 24641 (April 27, 2000)). Under the revised regulation (also known as the Alaska Rule), new and revised standards submitted to USEPA after May 30, 2000, must be approved by USEPA before being used for CWA purposes. The final rule also provides that standards already in effect and submitted to USEPA by May 30, 2000, may be used for CWA purposes, whether or not approved by USEPA.
- 4. **Antidegradation Policy.** Federal regulation 40 CFR section 131.12 requires that the State water quality standards include an antidegradation policy consistent with the federal policy. The State Water Board established California's antidegradation policy in State Water Board Resolution 68-16, *Statement of Policy with Respect to Maintaining High Quality of Waters in California*. Resolution 68-16 is deemed to incorporate the federal antidegradation policy where the federal policy applies under federal law. Resolution 68-16 requires that existing water quality be maintained unless degradation is

justified based on specific findings. The San Diego Water Board's Basin Plan implements, and incorporates by reference, both the State and federal antidegradation policies. The permitted discharge must be consistent with the antidegradation provision of 40 CFR section 131.12 and State Water Board Resolution 68-16.

- 5. **Anti-Backsliding Requirements.** Sections 402(o) and 303(d)(4) of the CWA and federal regulations at 40 CFR section 122.44(I) restrict backsliding in NPDES permits. These Anti-backsliding provisions require that effluent limitations in a reissued permit must be as stringent as those in the previous permit, with some exceptions in which limitations may be relaxed.
- 6. Endangered Species Act Requirements. This Order does not authorize any act that results in the taking of a threatened or endangered species or any act that is now prohibited, or becomes prohibited in the future, under either the California Endangered Species Act (Fish and Game Code, sections 2050 to 2097) or the federal Endangered Species Act (16 U.S.C.A. sections 1531 to 1544). This Order requires compliance with effluent limitations, receiving water limits, and other requirements to protect the beneficial uses of waters of the State, including protecting rare and endangered species. The Discharger is responsible for meeting all requirements of the applicable Endangered Species Act.
- 7. **Sewage Sludge and Biosolids.** This Order does not authorize any act that results in violation of requirements administered by USEPA to implement 40 CFR part 503, *Standards for the Use or Disposal of Sewage Sludge*. These standards regulate the final use or disposal of sewage sludge that is generated during the treatment of domestic sewage in a municipal wastewater treatment facility. The Discharger is responsible for meeting all applicable requirements of 40 CFR part 503 that are under USEPA's enforcement authority.

# D. Impaired Water Bodies on the CWA section 303(d) List

In August 2018, USEPA-approved the list of impaired water bodies, prepared by the State Water Board pursuant to CWA section 303(d), which are not expected to meet applicable water quality standards after implementation of technology-based effluent limitations (TBELs) for point sources. The 303(d) list for waters in the Pacific Ocean in the vicinity of the OOO include:

- 1. 0.3 miles of Pacific Ocean shoreline, San Luis Rey Hydrologic Unit (HU), at San Luis Rey River mouth for indicator bacteria (enterococcus for REC-1 and total coliform for SHELL);
- 2. 0.3 miles of Pacific Ocean shoreline, San Luis Rey HU, Oceanside Pier for trash; and
- 3. 0.3 miles of Pacific Ocean shoreline, Loma Alta HSA, at Loma Alta Creek mouth for indicator bacteria and trash

Currently, there is no effective total maximum daily load (TMDL) to address the specific impairments listed above. The San Diego Water Board is addressing the water quality impairments and will develop appropriate regulatory actions for each impairing pollutant in each listed waterbody. These actions may include the adoption of a TMDL.

## E. Other Plans, Polices, and Regulations

1. **Secondary Treatment Regulations.** Part 133 of 40 CFR establishes the minimum levels of effluent quality to be achieved by secondary treatment. These limitations,

established by the USEPA, are incorporated into this Order, except where more stringent limitations are required by other applicable plans, policies, or regulations.

2. Storm Water. Pursuant to Order No 2014-0057-DWQ, NPDES Permit No. CAS000001, General Permit for Storm Water Discharges Associated with Industrial Activities (Storm Water Order), sewerage treatment plants are classified (per Occupational Safety and Health Administration) as Standard Industrial Classification (SIC) code 4952 or Sewerage Systems. SIC code 4952 (<a href="https://www.waterboards.ca.gov/water-issues/programs/stormwater/sicnum.shtml">https://www.waterboards.ca.gov/water-issues/programs/stormwater/sicnum.shtml</a>) falls within the Regulated SIC Code for enrollment under the Storm Water Order. The eligibility for enrollment under the Order is not based on treatment design flow or capacity of the sewerage treatment plants. It is the industrial activity that is regulated. The SRTTP have the SIC code 4952 and is enrolled under the Storm Water Order.

#### IV. RATIONALE FOR EFFLUENT LIMITATIONS AND DISCHARGE SPECIFICATIONS

The CWA requires point source dischargers to control the amount of conventional, non-conventional, and toxic pollutants that are discharged into the waters of the United States The control of pollutants discharged is established through effluent limitations and other requirements in NPDES permits. There are two principal bases for effluent limitations in the Code of Federal Regulations: 40 CFR section 122.44(a) requires that permits include applicable technology-based limitations and standards; and 40 CFR section 122.44(d) requires that permits include water quality-based effluent limitations (WQBELs) to attain and maintain applicable numeric and narrative water quality criteria to protect the beneficial uses of the receiving water.

### A. Discharge Prohibitions

This Order retains the discharge prohibitions from Order No. R9-2013-0112 as described below. Discharges from the Facilities to surface waters in violation of prohibitions contained in this Order are violations of the CWA and therefore are subject to third party lawsuits. Discharges from the Facilities to land in violation of prohibitions contained in this Order are violations of the Water Code and are not subject to third party lawsuits under the CWA because the Water Code does not contain provisions allowing third party lawsuits.

- Order No. R9-2013-0112 contained Discharge Prohibition III.A, which clearly defined what types of discharges are prohibited. This prohibition has been retained in this Order as Discharge Prohibitions III.A and III.B.
- Order No. R9-2013-0112 contained Discharge Prohibitions III.B and III.C, which required compliance with the discharge prohibitions of the Ocean Plan and Basin Plan, respectively. These prohibitions have been retained in this Order as Discharge Prohibitions III.C and III.D.

## B. Technology-Based Effluent Limitations (TBELs)

#### 1. Scope and Authority

Section 301(b) of the CWA and implementing USEPA permit regulations at 40 CFR section 122.44 require that permits include conditions meeting applicable technology-based requirements at a minimum, and any more stringent effluent limitations necessary to meet applicable water quality standards. TBELs are based on several levels of control, including:

a. Best practicable treatment control technology (BPT) represents the average of the best existing performance by well-operated facilities within an industrial category or

- subcategory. BPT standards apply to toxic, conventional, and non-conventional pollutants.
- b. Best available technology economically achievable (BAT) represents the best existing performance of treatment technologies that are economically achievable within an industrial point source category or subcategory. BAT standards apply to toxic and nonconventional pollutants.
- c. Best conventional pollutant control technology (BCT) represents the control from existing industrial point sources of conventional pollutants including BOD<sub>5</sub>, TSS, total coliform, pH, and oil and grease. The BCT standard is established after considering the relationship between the cost of attaining a reduction in effluent discharge and the benefits that would result, and also the cost effectiveness of additional industrial treatment beyond BPT.
- d. New source performance standards (NSPS) represent the best available demonstrated control technology standards. The intent of NSPS guidelines is to set limitations that represent state-of-the-art treatment technology for new sources. The Discharger is in the planning phase for new equipment for the Industrial Plant. The new equipment will treat the same wastewater and, thus, will not be a new source subject to NSPS requirements.

The CWA requires USEPA to develop effluent limitations, guidelines, and standards (ELGs) representing application of BPT, BAT, BCT, and NSPS. CWA section 402(a)(1) and 40 CFR section 125.3 authorize the use of Best Professional Judgment (BPJ) to derive TBELs on a case-by-case basis where ELGs are unavailable for certain industrial categories or pollutants of concern. Where BPJ is used, specific factors outlined in 40 CFR section 125.3 must be considered. Because the SRTTP is designed and used to treat sanitary waste, secondary treatment standards for BOD<sub>5</sub>, TSS, and pH established at 40 CFR part 133 are appropriate and represent BPT and BCT. Based on BPJ, this Order retains the TBELs from Order No. R9-2013-0112 for BOD<sub>5</sub>, TSS, and pH.

Table F-7. Factors Considered Pursuant to 40 CFR section 125.3(d)

Factors	Considerations
The reasonableness of costs relative to	The cost of imposing these limitations is
the benefits derived.	reasonable given that the Discharger can
	comply without modifying its existing process.
The comparison of the cost and level of	The facility provides secondary treatment of
reduction of such pollutants from the	municipal and industrial wastewater; therefore,
discharge from a federally owned	the cost of continuing its operations is
treatment works to the cost and level of	comparable to the cost of operating a
reduction of such pollutants from publicly-	comparable POTW that treats sanitary
owned treatment works (POTW).	wastewater.
Ago of aguinment and facilities	The limitations can be met with existing
Age of equipment and facilities.	equipment and facilities.
Process ampleyed	The limitations can be met with the existing
Process employed.	process.
Engineering aspects of various controls.	The existing controls are capable of meeting
Engineering aspects of various controls.	the limitations.
Process changes	No process changes are necessary to meet the
Process changes.	limitations.
Non water quality environmental impacts	Because no process changes are necessary,
Non-water quality environmental impacts.	no non-water quality impacts are foreseeable.

Thus, the discharge authorized by this Order must meet minimum federal technology-based requirements based on Secondary Treatment Standards at 40 CFR part 133. Discharges must also meet TBELs based on Ocean Plan Table 2.

In compliance with 40 CFR sections 122.45(f)(1) and 423.15, mass-based limitations have also been established in this Order for conventional, nonconventional, and toxic pollutants, with some exceptions. Section 122.45(f)(2) of 40 CFR allows pollutants that are limited in terms of mass to additionally be limited in terms of other units of measurement. This Order includes effluent limitations expressed in terms of mass and concentration. In addition, pursuant to the exceptions to mass-based limitations provided in 40 CFR section 122.45(f)(1), some effluent limitations are not expressed in terms of mass, such as pH and temperature.

Mass-based effluent limitations were calculated using the following equation: lbs/day = flow (MGD) x pollutant concentration (mg/L) x 8.34

## 2. Applicable Technology-Based Effluent Limitations

a. **Federal Regulations.** Part 133 of 40 CFR establishes the minimum weekly and monthly average level of effluent quality attainable by secondary treatment for BOD₅ and TSS. Consistent with Order No. R9-2013-0112, this Order includes effluent limitations for BOD₅ and TSS.

Section 133.102 of 40 CFR, in describing the minimum level of effluent quality attainable by secondary treatment, states that the 30-day average percent removal of  $BOD_5$  and TSS shall not be less than 85 percent. Consistent with Order No. R9-2013-0112, this Order contains limitations requiring an average of 85 percent removal of  $BOD_5$  and TSS over each calendar month.

The secondary treatment regulations at 40 CFR part 133 also require that pH be maintained between 6.0 and 9.0 standard units.

These TBELs based on secondary treatment standards are applicable to the SRTTP prior to commingling with any other wastewater. Thus, compliance with these effluent limitations must be determined at Monitoring Location EFF-002, upstream of the location where these wastewaters commingle with other wastewaters.

Section 122.45(d) of 40 CFR require that all permit limitations be expressed, unless impracticable, as average monthly effluent limitations (AMELs) and average weekly effluent limitations (AWELs) for wastewater facilities. TBELs based on secondary treatment standards for BOD<sub>5</sub>, TSS, and pH are summarized in Table F-8 below, applying AMELs in lieu of 30-day average and AWELs in lieu of 7-day average.

Table F-8. Summary of TBELS Based on Secondary Treatment Standard	as'
---	-----

		Effluent Limitations					
Parameter	Units	Average Monthly	Average Weekly	Instantaneous Minimum	Instantaneous Maximum		
BOD <sub>5</sub>	mg/L	30	45				
BOD5	% Removal	≥85					
TSS	mg/L	30	45				
133	% Removal	≥85					
pН	standard units			6.0	9.0		

See Attachment A for definitions of abbreviations and a glossary of common terms used in this Order.

b. **Ocean Plan.** The Ocean Plan is applicable, in its entirety, to point source discharges to the ocean. Therefore, the discharge of wastewater to the Pacific Ocean at Discharge Point No. 001 is subject to the Ocean Plan.

The Ocean Plan establishes water quality objectives, general requirements for management of waste discharged to the ocean, effluent quality requirements for waste discharges, discharge prohibitions, and general provisions. Further, Table 2 of the Ocean Plan establishes TBELs for POTWs and industrial facilities for which effluent limitation guidelines (ELGs) have not been established. As stated in section IV.B.1 of this fact sheet, because the SRTTP is designed and used to treat sanitary waste, numeric effluent limitations based on Table 2 of the Ocean Plan are being carried over from Order No. R9-2013-0112 for the SRTTP, at Monitoring Location EFF-002. Because the ELGs have not been established for waste brine, numeric effluent limitations based on Table 2 of the Ocean Plan are being carried over from Order No. R9-2013-0112 for the AWT, at Monitoring Location EFF-003.

Because secondary treatment standards contain effluent limitations for TSS that are more stringent than Table 2 of the Ocean Plan, the more stringent effluent limitations for TSS will be applied to discharges from the SRTTP.

Table 2 of the Ocean Plan requires dischargers to, as a monthly average, achieve a percent removal of 75 percent for suspended solids from the influent stream before discharging wastewater to the Pacific Ocean, except that the effluent limitation to be met shall not be less than 60 mg/L. The brine discharge generated at the AWT is considered an industrial discharge and is subject to Table 2 limits prior to commingling with other wastewater. The TBELs from the Ocean Plan are summarized in Table F-9:

Table F-9. Summary of TBELs on Table 2 of the Ocean Plan
--

Parameter	Units	Effluent Limitations					
Parameter	Ullits	Average Monthly	Average Weekly	Instantaneous Maximum			
Oil and Grease	mg/L	25	40	75			
TOO	mg/L	60 <sup>2</sup>					
TSS	% Removal	2					
Settleable Solids	ml/L	1.0	1.5	3.0			
Turbidity	NTU	75	100	225			
рН	standard units	Within the limits of 6.0 to 9.0 at all times					

<sup>&</sup>lt;sup>1</sup> See Attachment A for definitions of abbreviations and a glossary of common terms used in this Order.

c. **Effluent Flow.** The effluent limitations for flow have been carried over from Order No. R9-2013-0112.

<sup>&</sup>lt;sup>2</sup> Table 2 of the Ocean Plan requires that the Discharger shall, as a monthly average, remove 75 percent of suspended solids from the influent stream before discharging wastewater to the Pacific Ocean, except that the effluent limitation to be met shall not be less than 60 mg/L. Applicable only to the discharge of brine from the AWT.

## C. Water Quality-Based Effluent Limitations (WQBELs)

# 1. Scope and Authority

CWA section 301(b) and 40 CFR section 122.44(d) require that permits include limitations more stringent than applicable federal technology-based requirements where necessary to achieve applicable water quality standards.

Section 122.44(d)(1)(i) of 40 CFR requires that permits include effluent limitations for all pollutants that are or may be discharged at levels that have the reasonable potential to cause or contribute to an exceedance of a water quality standard, including numeric and narrative objectives within a standard. Where reasonable potential has been established for a pollutant, but there is no numeric criterion or objective for the pollutant, WQBELs must be established using: (1) USEPA criteria guidance under CWA section 304(a), supplemented where necessary by other relevant information; (2) an indicator parameter for the pollutant of concern; or (3) a calculated numeric water quality criterion, such as a proposed State criterion or policy interpreting the State's narrative criterion, supplemented with other relevant information, as provided in 40 CFR section 122.44(d)(1)(vi).

The process for determining reasonable potential and calculating WQBELs when necessary is intended to protect the designated uses of the receiving water as specified in the Basin Plan and Ocean Plan, and achieve applicable water quality objectives and criteria contained in other State plans and policies, or any applicable water quality criteria contained in the Ocean Plan.

## 2. Applicable Beneficial Uses and Water Quality Criteria and Objectives

The Basin Plan and Ocean Plan designate beneficial uses, establish water quality objectives, and contain implementation programs and policies to achieve those objectives for all waters.

- a. **Basin Plan.** The beneficial uses specified in the Basin Plan applicable to the Pacific Ocean are summarized in section III.C.1 of this Fact Sheet.
  - The Basin Plan water quality objective for dissolved oxygen applicable to ocean waters is stated as follows: "The dissolved oxygen concentration in ocean waters shall not at any time be depressed more than 10 percent from that which occurs naturally, as the result of the discharge of oxygen demanding waste materials."
  - The Basin Plan states, "The pH value shall not be changed at any time more than 0.2 pH units from that which occurs naturally."
- b. Ocean Plan. The beneficial uses specified in the Ocean Plan for the Pacific Ocean are summarized in section III.C.2 of this Fact Sheet. The Ocean Plan also includes water quality objectives for the ocean receiving water for bacterial characteristics, physical characteristics, chemical characteristics, biological characteristics, and radioactivity.

Table 1 of the Ocean Plan includes the following water quality objectives for toxic pollutants and whole effluent toxicity:

i. Six-month median, daily maximum, and instantaneous maximum objectives for 21 chemicals and chemical characteristics, including total chlorine residual and chronic toxicity, for the protection of marine aquatic life.

- ii. 30-day average objectives for 20 non-carcinogenic chemicals for the protection of human health. These have been applied as AMELs.
- iii. 30-day average objectives for 42 carcinogenic chemicals for the protection of human health. These have been applied as AMELs.
- iv. Daily maximum objectives for acute and chronic toxicity.

## 3. Determining the Need for WQBELs

The San Diego Water Board evaluated the need for effluent limitations for nonconventional and toxic pollutant parameters, based on water quality objectives in Table 1 of the Ocean Plan. The evaluation was performed in accordance with 40 CFR section 122.44(d) and guidance for statistically determining the "reasonable potential" for a discharged pollutant to exceed an objective, as outlined in the revised Technical Support Document for Water Quality-based Toxics Control (TSD: EPA/505/2-90-001, 1991) and the Ocean Plan Reasonable Potential Analysis (RPA) Amendment that was adopted by the State Water Board on April 21, 2005. The statistical approach combines knowledge of effluent variability (as estimated by a coefficient of variation) with the uncertainty due to a limited amount of effluent data to estimate a maximum effluent value at a high level of confidence. This estimated maximum effluent value is based on a lognormal distribution of daily effluent values. Projected receiving water values (based on the estimated maximum effluent value or the reported maximum effluent value and minimum probably initial dilution) can then be compared to the appropriate objective to determine potential for an exceedance of that objective and the need for an effluent limitation. According to the Ocean Plan amendment, the RPA can yield three endpoints: 1) Endpoint 1, an effluent limitation is required and monitoring is required; 2) Endpoint 2, an effluent limitation is not required and the San Diego Water Board may require monitoring; and 3) Endpoint 3, the RPA is inconclusive, monitoring is required, and an existing effluent limitation may be retained or a permit reopener clause may be included to allow inclusion of an effluent limitation if future monitoring warrants the inclusion. Endpoint 3 is typically the result when there are fewer than 16 data points and all are censored data (i.e., below quantitation or method detection levels for an analytical procedure).

The implementation provisions for Table 1 of the Ocean Plan specify that the minimum initial dilution (Dm) is the lowest average initial dilution within any single month of the year. Dilution estimates are to be based on observed waste flow characteristics, observed receiving water density structure, and the assumption that no currents, of sufficient strength to influence the initial dilution process, flow across the discharge structure.

In 2005, the State Water Board had determined the Dm ratio for the OOO to be 87 parts seawater to 1 part wastewater (87:1). This determination was based on a total flow rate of 29.055 MGD from the Facilities; the City of Oceanside; the Fallbrook Public Utility District; and Genentech Inc. In the ROWD, the Discharger did not note any significant changes that would alter the previously determined dilution characteristics. Therefore, the previous Dm of 87 to 1 will be retained in this Order and applied to WQBELs established herein.

Conventional pollutants were not considered as part of the RPA. TBELs for these pollutants are included in this Order as described in section IV.B of this Fact Sheet.

This Order does not include effluent limitations for bacterial indicators for the following reasons:

- The discharge point (Discharge Point No. 001) is located at the terminus of the OOO, located 8,800 feet offshore at a depth of 100 feet.
- The dilution factor is 87.
- The San Diego Water Board is not aware of any shellfish harvesting within the zone of initial dilution of the OOO.
- There are no kelp beds within the zone of initial dilution of the OOO.
- The Discharger discharges tertiary treated (filtered) unchlorinated wastewater from the SRTTP.

Using the RPcalc 2.0 software tool developed by the State Water Board for conducting reasonable potential analyses, the San Diego Water Board has conducted the RPA for the constituents listed in Table F-10 below. For constituents that do not display reasonable potential, this Order includes desirable maximum effluent concentrations which were derived using effluent limitation determination procedures described below and are referred to in this Order as "performance goals." A narrative limit statement to comply with all Ocean Plan objectives requirements is provided for those parameters not displaying reasonable potential. The Discharger is required to monitor for these constituents as stated in the Monitoring and Reporting Program (MRP, Attachment E) of this Order in order to gather data for use in RPAs for future permit reissuances.

Effluent data provided in the Discharger's monitoring reports for the Facilities from January 2014 through October 2018 were used in the RPA. A Dm ratio of 87:1 was considered in this evaluation.

A summary of the RPA results is provided below:

Table F-10. RPA Results Summary<sup>1</sup>

Parameter	Units	N <sup>2</sup>	MEC <sup>3,4</sup>	MEC <sup>3,4</sup> Most Stringent Criteria		RPA Endpoint⁵
Arsenic, Total Recoverable	μg/L	7	7.1	86	37	2
Cadmium, Total Recoverable	μg/L	7	<0.2	1 <sup>6</sup>	0	3
Chromium (VI), Total Recoverable	μg/L	7	<0.1	2 <sup>6</sup>	0	3
Copper, Total Recoverable	μg/L	19	10.4	36	27	2
Lead, Total Recoverable	μg/L	7	<0.1	<b>2</b> <sup>6</sup>	0	3
Mercury, Total Recoverable	μg/L	7	<0.1	0.046	$0.0005^7$	3
Nickel, Total Recoverable	μg/L	7	7	5 <sup>6</sup>	0	2
Selenium, Total Recoverable	μg/L	7	1.3	15 <sup>6</sup>	0	3
Silver, Total Recoverable	μg/L	7	<0.2	0.76	0.16 <sup>7</sup>	3
Zinc, Total Recoverable	μg/L	7	106	20 <sup>6</sup>	87	2
Cyanide, Total	μg/L	7	<0.005	1 <sup>6</sup>	0	3
Total Chlorine Residual	μg/L	1,738	200	<b>2</b> <sup>6</sup>	0	1
Ammonia Nitrogen, Total (as N)	μg/L	57	10,250	600 <sup>6</sup>	0	2
Acute Toxicity	TUa	19	0.41	0.38	0	2
Chronic Toxicity	TUc	35	35.7	18	0	1 <sup>11</sup>
Phenolic Compounds <sup>1</sup>	μg/L	7	<b>&lt;</b> 5	30 <sup>6</sup>	0	3
Chlorinated Phenolics <sup>1</sup>	μg/L	7	<5	1 <sup>6</sup>	0	3
Endosulfan <sup>1</sup>	μg/L	7	<0.0097	$0.009^{6}$	0	3
Endrin	μg/L	19	<0.0097	$0.002^{6}$	0	2
HCH <sup>1</sup>	μg/L	76	<0.0097	0.0046	0	2

Parameter	Units	N <sup>2</sup>	MEC <sup>3,4</sup>	Most Stringent Criteria	Background	RPA Endpoint⁵
Radioactivity	pCi/L	7	24	9	0	
Acrolein	μg/L	7	<2	220 <sup>10</sup>	0	3
Antimony	μg/L	7	<0.5	1,200 <sup>10</sup>	0	3
Bis(2-chloroethoxyl) Methane	μg/L	7	<5	<b>4.4</b> <sup>10</sup>	0	3
Bis(2-chloroisopropyl) Ether	μg/L	7	<0.55	1,200 <sup>10</sup>	0	3
Chlorobenzene	μg/L	7	<1	570 <sup>10</sup>	0	3
Chromium (III), Total Recoverable	μg/L	7	19	190,000 <sup>10</sup>	0	3
Di-n-butyl Phthalate	μg/L	7	<5	3,50010	0	3
Dichlorobenzenes <sup>1</sup>	µg/L	7	<1	5,100 <sup>10</sup>	0	3
Diethyl Phthalate	μg/L	7	<5	33,000 <sup>10</sup>	0	3
Dimethyl Phthalate	μg/L	7	<5	820,000 <sup>10</sup>	0	3
4,6-dinitro-2-methylphenol	µg/L	13	<5	22010	0	3
2,4-dinitrophenol	µg/L	12	<5	4.010	0	3
Ethylbenzene	μg/L	7	<1	4,100 <sup>10</sup>	0	3
Fluoranthene	μg/L	7	<5	15 <sup>10</sup>	0	3
Hexachlorocyclopentadiene	μg/L	7	<5	58 <sup>10</sup>	0	3
Nitrobenzene	μg/L	7	<5	4.910	0	3
Thallium, Total Recoverable	μg/L	7	<0.2	2 <sup>10</sup>	0	3
Toluene	µg/L	7	<1	85,000 <sup>10</sup>	0	3
Tributyltin	μg/L	7	<0.0013	0.001410	0	3
1,1,1-trichloroethane	μg/L	7	<1	540,000 <sup>10</sup>	0	3
Acrylonitrile	μg/L	7	<2	0.10 <sup>10</sup>	0	3
Aldrin	μg/L	19	<0.0025	0.00002210	0	3
Benzene	μg/L	7	<1	5.9 <sup>10</sup>	0	3
Benzidine	μg/L	7	<20	0.00006910	0	3
Beryllium, Total Recoverable	μg/L	19	<0.1	0.03310	0	3
Bis(2-chloroethyl) Ether	μg/L	7	<0.51	0.045 <sup>10</sup>	0	3
Bis(2-ethylhexyl) Phthalate	μg/L	7	46	3.5 <sup>10</sup>	0	3
Carbon Tetrachloride	μg/L	7	<1	0.9010	0	3
Chlordane <sup>1</sup>	μg/L	7	<0.011	0.00002310	0	3
Chlorodibromomethane	μg/L	7	<1	8.6 <sup>10</sup>	0	3
Chloroform	μg/L μg/L	6	<1	130 <sup>10</sup>	0	3
DDT <sup>1</sup>	μg/L μg/L	7	<0.01	0.0001710	0	3
1,4-dichlorobenzene	μg/L	7	<1	18 <sup>10</sup>	0	3
3,3-dichlorobenzidine	μg/L	7	<2.5	0.008110	0	3
1,2-dichloroethane	μg/L	7	<1	28 <sup>10</sup>	0	3
1,1-dichloroethylene	μg/L	7	<1	0.9 <sup>10</sup>	0	3
Dichlorobromomethane	μg/L	7	<1	6.2 <sup>10</sup>	0	3
Dichloromethane	μg/L	7	<2	450 <sup>10</sup>	0	3
1,3-dichloropropene	μg/L	7	<1	8.9 <sup>10</sup>	0	3
Dieldrin	μg/L	19	<0.0051	0.0000410	0	3
2,4-dinitrotoluene	μg/L	10	<5	2.610	0	3
1,2-diphenylhydrazine	μg/L	7	<5 <5	0.16 <sup>10</sup>	0	3
Halomethanes <sup>1</sup>	μg/L	7	<2	130 <sup>10</sup>	0	3
Heptachlor	μg/L	19	<0.0051	0.00005 <sup>10</sup>	0	3
Heptachlor Epoxide	μg/L	19	<0.0049	0.00003	0	3
Hexachlorobenzene	μg/L	19	<0.51	0.0002	0	3
Hexachlorobutadiene	μg/L	7	<5	14 <sup>10</sup>	0	3
Hexachloroethane	μg/L	7	<5	2.5 <sup>10</sup>	0	3
Isophorone	μg/L	7	<5 <5	730 <sup>10</sup>	0	3
isopiiorono	_ ⊬9/∟	'	٠,	7 00		J

Parameter	Units	N <sup>2</sup>	MEC <sup>3,4</sup>	Most Stringent Criteria	Background	RPA Endpoint⁵
N-nitrosodimethylamine	μg/L	7	<5	7.310	0	3
N-nitrosodi-N-propylamine	μg/L	7	<5	0.3810	0	3
N-nitrosodiphenylamine	μg/L	7	<5	2.5 <sup>10</sup>	0	3
PAHs <sup>1</sup>	μg/L	19	<5	0.008810	0	3
PCBs <sup>1</sup>	μg/L	19	<0.24	$0.000019^{10}$	0	3
TCDD equivalents <sup>1</sup>	μg/L	19	0.00000012	$0.0000000039^{10}$	0	3
1,1,2,2-tetrachoroethane	μg/L	7	<1	2.310	0	3
Tetrachloroethylene	μg/L	7	<1	2.010	0	3
Toxaphene	μg/L	19	<0.026	0.0002110	0	3
Trichloroethylene	μg/L	7	<1	2710	0	3
1,1,2-trichloroethane	μg/L	7	<1	9.4 <sup>10</sup>	0	3
2,4,6-trichlorophenol	μg/L	13	<5	0.2910	0	3
Vinyl Chloride	μg/L	7	<1	36 <sup>10</sup>	0	3

- <sup>1</sup> See Attachment A for definitions of abbreviations and a glossary of common terms used in this Order.
- <sup>2</sup> Number of data points available for the RPA.
- If there is a detected value, the highest reported value is summarized in the table. If there are no detected values, the lowest MDL is summarized in the table.
- <sup>4</sup> Note that the reported MEC does not account for dilution. The RPA does account for dilution; therefore, it is possible for a parameter with an MEC in exceedance of the most stringent criteria not to present a reasonable potential (i.e. Endpoint 2).
- <sup>5</sup> End Point 1 Reasonable potential determined, limit required, monitoring required. End Point 2 – Discharger determined not to have reasonable potential, monitoring may be established. End Point 3 – RPA was inconclusive, carry over previous limitations if applicable, and establish monitoring.
- <sup>6</sup> Based on the Six-Month Median in the Table 1 of the Ocean Plan.
- <sup>7</sup> Background concentrations contained in Table 3 of the Ocean Plan.
- <sup>8</sup> Based on the Daily Maximum in Table 1 of the Ocean Plan.
- 9 Not to exceed limits specified in title 17, division 1, chapter 5, subchapter 4, group 3, article 3, section 30253 of the CCR. Levels of radioactivity that exceed the applicable criteria are not expected in the discharge.
- <sup>10</sup> Based on 30-Day Average in Table 1 of the Ocean Plan.
- 11 This Order retains chronic toxicity effluent limitations based on BPJ, Step 13 of the Ocean Plan RPA. Because discharges into wastewater facilities are ever changing, the effluent from wastewater facilities is inconsistent and may have a mixture of known and unknown pollutants that could have synergistic or additive toxic effects on receiving waters. The mixture of known and unknown pollutants may come from nonresidential and residential sources in the Discharger's service areas. Even though the toxicity monitoring data for the past several years have not exceeded the chronic toxicity effluent limitation, increased and/or unknown pollutants could be introduced into the Discharger's wastewater facilities from nonresidential and/or residential sources in the future that have synergistic or additive toxic effects. Additionally, if a toxic effect is discovered in the receiving water, the results of the whole effluent testing (WET) may be useful for identifying the source of the toxicity.

Except as discussed below, for parameters for which Endpoint 2 was concluded, reasonable potential was not established based on data collected during the previous permit cycle. For these parameters, performance goals have been established. Consistent with 40 CFR sections 303(d)(4) and 402(o), this Order replaces the effluent limitations for copper, endrin, and HCH from Order No. R9-2013-0112 with performance goals.

For parameters for which Endpoint 3 was concluded, reasonable potential was inconclusive. For parameters for which Endpoint 3 was concluded and previous effluent limitations had not been established in Order No. R9-2013-0112, performance goals have been retained. For parameters for which Endpoint 3 was concluded and previous effluent limitations had been established in Order No. R9-2013-0112, effluent limitations have been retained. Endpoint 3 was determined for aldrin, beryllium, dieldrin, heptachlor,

heptachlor epoxide, hexachlorobenzene, PAHs, PCBs, TCDD equivalents, and toxaphene. Effluent limitations for these parameters have been carried over from Order No. R9-2013-0112.

Reasonable potential to cause or contribute to an exceedance of water quality objectives contained within the Ocean Plan (i.e., Endpoint 1) was determined for total chlorine residual. Effluent limitations for this parameter have been retained from Order No. R9-2013-0112.

The MRP (Attachment E) is designed to obtain additional information for these constituents to determine if reasonable potential exists for these constituents in future permit renewals and/or updates.

## 4. WQBEL Calculations

a. From the Table 1 water quality objectives of the Ocean Plan, effluent limitations and performance goals are calculated according to the following equation for all pollutants, except for acute toxicity (if applicable) and radioactivity:

Ce = Co + Dm (Co - Cs) where,

Ce = the effluent limitation ( $\mu$ g/L)

Co = the water quality objective to be met at the completion of initial dilution (µg/L)

Cs = background seawater concentration

Dm = minimum probable initial dilution expressed as parts seawater per part wastewater

- b. Initial dilution (Dm) has been determined to be 87 to 1 by the San Diego Water Board through the application of USEPA's dilution model, Visual Plumes.
- c. Table 3 of the Ocean Plan establishes background concentrations for some pollutants to be used when determining reasonable potential (represented as "Cs"). In accordance with Table 1 implementing procedures, Cs equals zero for all pollutants not established in Table 3. The background concentrations provided in Table 3 are summarized in Table F-11 below:

Table F-11. Pollutants Having Background Concentrations<sup>1</sup>

Pollutant	Background Seawater Concentration
Arsenic, Total Recoverable	3 μg/L
Copper, Total Recoverable	2 μg/L
Mercury, Total Recoverable	0.0005 μg/L
Silver, Total Recoverable	0.16 µg/L
Zinc, Total Recoverable	8 μg/L

See Attachment A for definitions of abbreviations and a glossary of common terms used in this Order.

d. As an example, effluent limitations for total chlorine residual are determined as follows:

Water quality objectives from the Ocean Plan for total chlorine residual are:

Table F-12. Example Parameter Water Quality Objectives<sup>1</sup>

Parameter	Units	Six-Month Median	Daily Maximum	Instantaneous Maximum
Total Chlorine Residual	μg/L	2	8	60

<sup>&</sup>lt;sup>1</sup> See Attachment A for definitions of abbreviations and a glossary of common terms used in this Order.

Using the equation, Ce = Co + Dm (Co - Cs), effluent limitations/performance goals are calculated as follows.

## **Total Chlorine Residual:**

Ce = 2 + 87 (2 - 0) = 176 (Six-Month Median) Ce = 8 + 87 (8 - 0) = 704 (Daily Maximum) Ce = 60 + 87 (60 - 0) = 5,280 (Instantaneous Maximum)

Based on the implementing procedures described above, effluent limitations and performance goals have been calculated for all parameters in Table 1 of the Ocean Plan and incorporated into this Order.

e. Section 122.45(f)(1) of the 40 CFR requires effluent limitations be expressed in terms of mass, with some exceptions, and 40 CFR section 122.45(f)(2) allows pollutants that are limited in terms of mass to additionally be limited in terms of other units of measurement. However, section III.C.4.j of the Ocean Plan requires that mass limitations be established for all parameters in Table 1 of the Ocean Plan. This Order includes effluent limitations expressed in terms of mass and concentration. In addition, pursuant to the exceptions to mass limitations provided in 40 CFR section 122.45(f)(1), some effluent limitations are not expressed in terms of mass, such as pH and temperature, and when the applicable standards are expressed in terms of concentration (e.g., CTR criteria and MCLs) and mass limitations are not necessary to protect the beneficial uses of the receiving water.

Mass-based effluent limitations were calculated using the following equation: lbs/day = permitted flow (MGD) x pollutant concentration (mg/L) x 8.34

f. Based on the results of the RPA and BPJ, a summary of the WQBELs established in this Order are provided in Table F-13 below:

Table F-13. Summary of WQBELs at Monitoring Location EFF-003<sup>1</sup>

		Water (	Water Quality-Based Effluent Limitations <sup>2,3</sup>					
Parameter	Unit	Six-Month Median	Average Monthly	Maximum Daily	Instantaneous Maximum			
Chronic Toxicity (Test of Significant Toxicity) <sup>4,5</sup>	"Pass"/"Fail"			"Pass"				
Total Chlorine Residual	microgram per liter (µg/L)	1.76E+02		7.04E+02	5.28E+03			
Total Chlorine Residual	pounds per day (lbs/day)	5.28E+00		2.11E+01	1.59E+02			
Aldrin	μg/L		1.94E-03	-				
Alulii	lbs/day		5.81E-05	-				
Porullium Total Pocovorable	μg/L		2.90E+00	ı				
Beryllium, Total Recoverable	lbs/day		8.72E-02	-				
Dieldrin	μg/L		3.52E-03	-				
Dielaiiii	lbs/day		1.06E-04	-				
Hantashlar	μg/L		4.40E-03	-				
Heptachlor	lbs/day		1.32E-04					
Heptachlor Epoxide	μg/L		1.76E-03	-				
neptacilioi Epoxide	lbs/day		5.28E-05	1				
Hexachlorobenzene	μg/L		1.85E-02					
Hexacilloloberizerie	lbs/day		5.55E-04					
PAHs	μg/L		7.74E-01	ŀ				
РАПЪ	lbs/day		2.33E-02	ı				
Polychlorinated Biphenyls	μg/L		1.67E-03					
(PCBs)	lbs/day		5.02E-05					
TCDD aguivalente	μg/L		3.43E-07					
TCDD equivalents	lbs/day		1.03E-08					
Toyonhono	μg/L		1.85E-02					
Toxaphene	lbs/day		5.55E-04					

<sup>&</sup>lt;sup>1</sup> See Attachment A for definitions of abbreviations and a glossary of common terms used in this Order.

Scientific "E" notation is used to express certain values. In scientific "E" notation, the number following the "E" indicates that position of the decimal point in the value. Negative numbers after the "E" indicate that the value is less than 1, and positive numbers after the "E" indicate that the value is greater than 1. In this notation a value of 6.1 E-02 represents 6.1 x  $10^{-2}$  or 0.061, 6.1E+02 represents 6.1 x  $10^{2}$  or 610, and 6.1E+00 represents 6.1 x  $10^{0}$  or 6.1.

The mass emission rate (MER) limitation, in lbs/day, was calculated based on the following equation: MER (lbs/day) = 8.34 x Q x C, where Q is the permitted flow for the Facilities (3.6 MGD) and C is the concentration (mg/L).

<sup>&</sup>lt;sup>4</sup> As specified in section VII.L of this Order and section III.C of the MRP (Attachment E).

The chronic toxicity effluent limitation is protective of both the numeric acute and chronic toxicity Ocean Plan water quality objectives. The effluent limitation will be implemented using Short-term Methods for Estimating the Chronic Toxicity of Effluents and Receiving Waters to West Coast Marine and Estuarine Organisms (EPA/600/R-95/136, 1995); current USEPA guidance in the National Pollutant Discharge Elimination System Test of Significant Toxicity Implementation Document (EPA 833-R-10-003, June 2010) (https://www3.epa.gov/npdes/pubs/wet\_final\_tst\_implementation2010.pdf); and USEPA Regions 8, 9, and 10, Toxicity Training Tool (January 2010).

g. A summary of the performance goals is provided below.

Table F-14. Summary of Performance Goals at Monitoring Location EFF-003<sup>1</sup>

Table F-14. Sullilla				nance Goal <sup>2</sup>	
Parameter	Units	Six-Month Median	Average Monthly	Maximum Daily	Instantaneous Maximum
OBJE	CTIVES FOR WA	ATER CONTA	CT RECREAT	ION	<b>,</b>
Fecal Coliform	colony forming units (CFU)/100 mL		1.76E+04 <sup>3</sup>		3.52E+04 <sup>4</sup>
Enterococci	CFU/100 mL		2.64E+03 <sup>5</sup>		9.68E+03 <sup>6</sup>
OBJECTI	VES FOR PROTE	CTION OF MA	ARINE AQUA	TIC LIFE	
Arsenic, Total Recoverable	μg/L	4.43E+02	-	2.56E+03	6.78E+03
Cadmium, Total Recoverable	μg/L	8.80E+01		3.52E+02	8.80E+02
Chromium (VI), Total Recoverable <sup>3</sup>	μg/L	1.76E+02		7.04E+02	1.76E+03
Copper, Total Recoverable	μg/L	9.00E+01		8.82E+02	2.47E+03
Lead, Total Recoverable	μg/L	1.76E+02		7.04E+02	1.76E+03
Mercury, Total Recoverable	μg/L	3.48E+00		1.40E+01	3.52E+01
Nickel, Total Recoverable	μg/L	4.40E+02		1.76E+03	4.40E+03
Selenium, Total Recoverable	μg/L	1.32E+03		5.28E+03	1.32E+04
Silver, Total Recoverable	μg/L	4.77E+01		2.32E+02	6.02E+02
Zinc, Total Recoverable	μg/L	1.06E+03		6.34E+03	1.69E+04
Cyanide, Total	μg/L	8.80E+01		3.52E+02	8.80E+02
Ammonia Nitrogen, Total (as N)	μg/L	5.28E+04		2.11E+05	5.28E+05
Phenolic Compounds (non-chlorinated) <sup>1</sup>	μg/L	2.64E+03		1.06E+04	2.64E+04
Chlorinated Phenolics <sup>1</sup>	μg/L	8.80E+01		3.52E+02	8.80E+02
Endosulfan <sup>1</sup>	μg/L	7.92E-01		1.58E+00	2.38E+00
Endrin	μg/L	1.76E-01		3.52E-01	5.28E-01
HCH (BHC) <sup>1</sup>	μg/L	3.52E-01		7.04E-01	1.06E+00
Radioactivity	picocuries per liter (pCi/L)	5, subchap CCR, refere	ter 4, group 3, nce to section ges to any inc	article 3, section 30253 is prosp	ivision 1, chapter on 30253 of the ective, including sions of federal ect.
OBJECTIVES FOR	R PROTECTION (	OF HUMAN H	EALTH - NON	ICARCINOGE	NS
Acrolein	μg/L		1.94E+04		
Antimony	μg/L		1.06E+05		
Bis(2-chloroethoxy) Methane	μg/L		3.87E+02		
Bis(2-chloroisopropyl) Ether	μg/L		1.06E+05		
Chlorobenzene	μg/L		5.02E+04		
Chromium (III), Total Recoverable <sup>3</sup>	μg/L		1.67E+07		
Di-n-butyl Phthalate	μg/L		3.08E+05		
Dichlorobenzenes <sup>1</sup>	μg/L		4.49E+05		
Diethyl Phthalate	μg/L		2.90E+06		
Dimethyl Phthalate	μg/L		7.22E+07		

Parameter	Units	Performance Goal <sup>2</sup>				
		Six-Month Median	Average Monthly	Maximum Daily	Instantaneous Maximum	
4,6-dinitro-2-methylphenol	μg/L		1.94E+04			
2,4-dinitrophenol	μg/L		3.52E+02			
Ethylbenzene	μg/L		3.61E+05			
Fluoranthene	μg/L		1.32E+03			
Hexachlorocyclopentadiene	μg/L		5.10E+03			
Nitrobenzene	μg/L		4.31E+02			
Thallium, Total Recoverable	μg/L		1.76E+02			
Toluene	μg/L		7.48E+06			
Tributyltin	μg/L		1.23E-01			
1,1,1-trichloroethane	μg/L		4.75E+07			
OBJECTIVES F	OR PROTECTI	ON OF HUMAN	HEALTH - C	ARCINOGENS		
Acrylonitrile	μg/L		8.80E+00			
Benzene	μg/L		5.19E+02			
Benzidine	μg/L		6.07E-03			
Bis(2-chloroethyl) Ether	μg/L		3.96E+00			
Bis(2-ethlyhexyl) Phthalate	μg/L		3.08E+02			
Carbon Tetrachloride	μg/L		7.92E+01			
Chlordane <sup>1</sup>	μg/L		2.02E-03			
Chlorodibromomethane (Dibromochloromethane)	μg/L		7.57E+02			
Chloroform	μg/L		1.14E+04			
Dichlorodiphenyltrichloroethane (DDT) <sup>1</sup>	μg/L		1.50E-02			
1,4-dichlorobenzene	μg/L		1.58E+03			
3,3'-dichlorobenzidine	μg/L		7.13E-01			
1,2-dichloroethane	μg/L		2.46E+03			
1,1-dichloroethylene	μg/L		7.92E+01			
Dichlorobromomethane	μg/L		5.46E+02			
Dichloromethane	μg/L		3.96E+04			
1,3-dichloropropene	μg/L		7.83E+02			
2,4-dinitrotoluene	μg/L		2.29E+02			
1,2-diphenylhydrazine	μg/L		1.41E+01			
Halomethanes <sup>1</sup>	μg/L		1.14E+04			
Hexachlorobutadiene	μg/L		1.23E+03			
Hexachloroethane	μg/L		2.20E+02			
Isophorone	μg/L		6.42E+04			
N-nitrosodimethylamine	μg/L		6.42E+02			
N-nitrosodi-N-propylamine	μg/L		3.34E+01			
N-nitrosodiphenylamine	μg/L		2.20E+02			
1,1,2,2-tetrachloroethane	μg/L		2.02E+02			
Tetrachloroethylene (Tetrachloroethene)	μg/L		1.76E+02			

Parameter	Units	Performance Goal <sup>2</sup>			
		Six-Month Median	Average Monthly	Maximum Daily	Instantaneous Maximum
Trichloroethylene (Trichloroethene)	μg/L		2.38E+03		
1,1,2-trichloroethane	μg/L		8.27E+02		
2,4,6-trichlorophenol	μg/L		2.55E+01	-	
Vinyl Chloride	μg/L		3.17E+03	1	

<sup>&</sup>lt;sup>1</sup> See Attachment A for definitions of abbreviations and a glossary of common terms used in this Order.

## 5. Whole Effluent Toxicity (WET)

- a. The WET testing protects receiving waters from the aggregate toxic effect of a mixture of pollutants in the effluent. Because of the nature of discharges into the wastewater facilities, it is possible that toxic constituents could be present in the Facilities effluent or could have synergistic or additive effects.
- b. For chronic toxicity, Order No. R9-2013-0112 contained an effluent limitation of 88 TUc. During the term of Order No. R9-2013-0112, the highest reported effluent chronic toxicity was 35.7 TUc (February 9, 2014). However, as stated in section IV.C.3 of this Fact Sheet, this Order adds an effluent limitation for chronic toxicity based on BPJ, Step 13 of the RPA procedures from the Ocean Plan.

Order No. R9-2013-0112 initially contained monthly monitoring for chronic toxicity. After one year of monthly monitoring, the San Diego Water Board Executive Officer determined that the effluent complied with the effluent limitation for chronic toxicity in Order No. R9-2013-0112 and provided written notification to decrease the minimum test frequency for chronic toxicity from monthly to quarterly.<sup>3</sup> This Order retains quarterly effluent monitoring for chronic toxicity.

For this Order, chronic toxicity in the discharge is evaluated using USEPA's 2010 Test of Significant Toxicity (TST) hypothesis testing approach at the discharge "instream" waste concentration (IWC), as described in section VII.L of this Order and section III.C of the MRP (Attachment E). The TST statistical approach is described in the *National Pollutant Discharge Elimination System Test of Significant Toxicity Implementation Document* (EPA 833-R-10-003, 2010), Appendix A, Figure A-1 and Table A-1. The TST null hypothesis shall be "mean discharge IWC response ≤ 0.75 × mean control response." A test that rejects this null hypothesis shall be reported as "Pass." A test that does not reject this null hypothesis shall be reported as "Fail." The chronic toxicity effluent limitation is expressed as "Pass" for each maximum daily individual result. The Discharger shall also report the "Percent Effect" as part of chronic toxicity result.

<sup>&</sup>lt;sup>2</sup> Scientific "E" notation is used to express certain values. In scientific "E" notation, the number following the "E" indicates that position of the decimal point in the value. Negative numbers after the "E" indicate that the value is less than 1, and positive numbers after the "E" indicate that the value is greater than 1. In this notation a value of 6.1 E-02 represents 6.1 x 10-2 or 0.061, 6.1E+02 represents 6.1 x 102 or 610, and 6.1E+00 represents 6.1 x 100 or 6.1.

<sup>&</sup>lt;sup>3</sup> Dischargers may, at their option, apply this performance goal as a total chromium performance goal.

<sup>&</sup>lt;sup>3</sup> By letter dated March 3, 2016, the San Diego Water Board Executive Officer approved the Discharger's request to reduce the required sampling frequency for chronic toxicity effluent monitoring from monthly to quarterly.

This Order contains a reopener to require the San Diego Water Board to modify the effluent limitations for toxicity, if necessary, to make it consistent with any new policy, law, or regulation.

- c. For acute toxicity, Order No. R9-2013-0112 established performance goals and quarterly effluent monitoring. An acute toxicity test is conducted over a short time period and measures mortality. A chronic toxicity test is conducted over a short or a longer period of time and may measure mortality, reproduction, and growth. A chemical at a low concentration could have chronic effects but no acute effects until the chemical was at a higher concentration. Thus, chronic toxicity is a more stringent requirement than acute toxicity. To ensure the aggregated impacts of pollutants present within the Discharger's effluent does not result in the presence of toxicity within the receiving water, this Order maintains effluent limitations for chronic toxicity. This Order removes acute toxicity performance goals. Removal of numeric acute toxicity performance goals does not constitute backsliding because chronic toxicity is a more stringent requirement than acute toxicity.
- Section III.F of the Ocean Plan provides for more stringent requirements if necessary to protect the designated beneficial uses of ocean waters. Diamond et al. (2013) examined the side-by-side comparison of No Observed Effect Concentration (NOEC) and TST results using California chronic toxicity test data (including data from wastewater facilities) for the West Coast marine methods and test species required under this Order. See Table 1 (method types 1 through 5) on page 1103 in Diamond J., Denton D., Roberts J., Zheng L. 2013. Evaluation of the Test of Significant Toxicity for Determining the Toxicity of Effluents and Ambient Water Samples. Environ Toxicol Chem 32:1101-1108. This comparison shows that while the TST and NOEC statistical approaches perform similarly most of the time, the TST performs better in identifying toxic and nontoxic samples, a desirable characteristic for chronic toxicity testing conducted under this Order. This examination also signals that the test methods' false positive rate (β no higher than 0.05 at a mean effect of 10%) and false negative rate ( $\alpha$  no higher than 0.05 (0.25) for topsmelt) at a mean effect of 25%) are indeed low. This highlights that using the TST in this Order - in conjunction with other Ocean Plan requirements (West Coast WET method/test species for monitoring and limiting chronic toxicity, the IWC representing the critical condition for water quality protection, the initial dilution procedure, and a single test for compliance)—provides increased assurance that statistical error rates are more directly addressed and accounted for in decisions regarding chronic toxicity in the discharge. As a result, and in accordance with Ocean Plan section III.F, the San Diego Water Board is exercising its discretion to use the TST statistical approach for this discharge.

In January 2010, USEPA published a guidance document entitled; *USEPA Regions* 8, 9 and 10 Toxicity Training Tool, which among other things discusses permit limitation expression for chronic toxicity. The document acknowledges that NPDES regulations at 40 CFR section 122.45(d) require that all permit limits be expressed, unless impracticable, as an AWEL and AMEL for POTWs. Because the SRTTP is federal owned, it is not a POTW. However, the SRTTP is designed and operated to treat sanitary wastewater to secondary treatment standards. As such, recommendations and guidance for POTWs are reasonable for the SRTTP. Following section 5.2.3 of the Technical Support Document (TSD), the use of an AWEL and AMEL are not appropriate for WET. In lieu of an AWEL and AMEL for POTWs, USEPA recommends establishing a maximum daily effluent limitation

ORDER NO. R9-2019-0167 NPDES NO. CA0109347

(MDEL) for toxic pollutants and pollutants in water quality permitting, including WET. This is appropriate for two reasons. The basis for the average weekly and average monthly requirements for POTWs derives from secondary treatment regulations and is not related to the requirement to ensure achievement of water quality standard. Moreover, an average weekly and monthly requirement comprising up to seven and 31 daily samples, respectively, could average out daily peak toxic concentrations for WET and, therefore, the discharge's potential for causing acute and chronic effects would be missed. It is impracticable to use an AWEL and AMEL, because short-term spikes of toxicity levels that would be permissible under the 7-day and 31-day average scheme, respectively, would not be adequately protective of all beneficial uses. The MDEL is the highest allowable value for the discharge measured during a calendar day or 24-hour period representing a calendar day.

Later in June 2010, USEPA published another guidance document titled, National Pollutant Discharge Elimination System Test of Significant Toxicity Implementation Document (EPA 833-R-10-003, June 2010), in which they recommend the following: "Permitting authorities should consider adding the TST approach to their implementation procedures for analyzing valid WET data for their current NPDES WET Program." The TST approach is another statistical option for analyzing valid WET test data. Use of the TST approach does not result in any changes to USEPA's WET test methods. Section 9.4.1.2 of USEPA's Short-term Methods for Estimating the Chronic Toxicity of Effluents and Receiving Waters to West Coast Marine and Estuarine Organisms (EPA/600/R-95/136, 1995), current USEPA Guidance in the National Pollutant Discharge Elimination System Test of Significant Toxicity Implementation Document (EPA 833-R-10-003, June 2010), recognizes that, "the statistical methods in this manual are not the only possible methods of statistical analysis." The TST approach can be applied to acute (survival) and chronic (sublethal) endpoints and is appropriate to use for both freshwater and marine USEPA WET test methods.

The USEPA's WET testing program and acute and chronic WET methods rely on the measurement result for a specific test endpoint, not upon achievement of specified concentration-response patterns to determine toxicity. USEPA's WET methods do not require achievement of specified effluent or ambient concentrationresponse patterns prior to determining that toxicity is present.<sup>4</sup> Nevertheless, USEPA's acute and chronic WET methods require that effluent and ambient concentration-response patterns generated for multi-concentration acute and chronic toxicity tests be reviewed—as a component of test review following statistical analysis—to ensure that the calculated measurement result for the toxicity test is interpreted appropriately. (EPA-821-R-02-012, section 12.2.6.2; EPA-821-R-02-013, section 10.2.6.2). In 2000, USEPA provided guidance for such reviews to ensure that test endpoints for determining toxicity based on the statistical approaches utilized at the time the guidance was written (NOEC), percent waste giving 50 percent survival of test organisms (lethal concentration 50, LC 50), effects concentration at 25 percent (EC25) were calculated appropriately (EPA 821-B-00-004).

USEPA designed its 2000 guidance as a standardized step-by step review process that investigates the causes for ten commonly observed concentration-response

٠

See, Supplementary Information in support of the Final Rule establishing WET test methods at 67 Fed. Reg. 69952, 69963, Nov. 19, 2002.

ORDER NO. R9-2019-0167 NPDES NO. CA0109347

patterns and provides for the proper interpretation of the test endpoints derived from these patterns for NOECs, LC 50, and EC25, thereby reducing the number of misclassified test results. The guidance provides one of three determinations based on the review steps: that calculated effect concentrations are reliable and should be reported, that calculated effect concentrations are anomalous and should be explained, or that the test was inconclusive and should be repeated with a newly collected sample. The standardized review of the effluent and receiving water concentration-response patterns provided by USEPA's 2000 guidance decreased discrepancies in data interpretation for NOEC, LC 50, and EC25 test results, thereby lowering the chance that a truly nontoxic sample would be misclassified and reported as toxic.

Appropriate interpretation of the measurement result from USEPA's TST statistical approach ("Pass"/"Fail") for effluent and receiving water samples is, by design, independent from the concentration-response patterns of the toxicity tests for those samples. Therefore, when using the TST statistical approach, application of USEPA's 2000 guidance on effluent and receiving waters concentration-response patterns will not improve the appropriate interpretation of TST results as long as all Test Acceptability Criteria (TAC) and other test review procedures—including those related to quality assurance for effluent and receiving water toxicity tests, reference toxicity tests, and control performance (mean, standard deviation, and coefficient of variation)—described by the WET test methods manual and TST guidance, are followed. The 2000 guidance may be used to identify reliable, anomalous, or inconclusive concentration-response patterns and associated statistical results to the extent that the guidance recommends review of test procedures and laboratory performance already recommended in the WET test methods manual. The guidance does not apply to single-concentration (IWC) and control statistical t-tests and does not apply to the statistical assumptions on which the TST is based. The San Diego Water Board will not consider a concentration-response pattern as sufficient basis to determine that a TST t- test result for a toxicity test is anything other than valid. absent other evidence. In a toxicity laboratory, unexpected concentration-response patterns should not occur with any regular frequency and consistent reports of anomalous or inconclusive concentration-response patterns or test results that are not valid will require an investigation of laboratory practices.

Any Data Quality Objectives or Standard Operating Procedure used by the toxicity testing laboratory to identify and report valid, invalid, anomalous, or inconclusive effluent or receiving water toxicity test measurement results from the TST statistical approach which include a consideration of concentration-response patterns and/or Percent Minimum Significant Differences (PMSDs) must be submitted for review by the San Diego Water Board, in consultation with USEPA, and the State Water Board's Quality Assurance Officer and Environmental Laboratory Accreditation Program (ELAP) (40 CFR section 122.44(h)). As described in the bioassay laboratory audit directives to the San Jose Creek Water Quality Laboratory from the State Water Board dated August 7, 2014, and from the USEPA dated December 24, 2013, the PMSD criteria only apply to compliance for NOEC and the sublethal endpoints of the NOEC, and therefore are not used to interpret TST results.

#### D. Final Effluent Limitation Considerations

## 1. Anti-Backsliding Requirements

NPDES permits must conform with Anti-backsliding requirements discussed in section III.C.5 of this Fact Sheet. These Anti-backsliding provisions require effluent limitations in a reissued permit to be as stringent as those in the previous permit, with some exceptions where limitations may be relaxed. This permit complies with all applicable federal and State Anti-backsliding regulations.

The effluent limitations in this Order are at least as stringent as the effluent limitations in Order No. R9-2013-0112, with the exception of effluent limitations for copper, endrin, and HCH. This Order removes the effluent limitations for these parameters. This removal of effluent limitations is consistent with the anti-backsliding requirements of the CWA and federal regulations.

CWA section 402(o)(1) and 303(d)(4). CWA section 402(o)(1) prohibits the establishment of less stringent WQBEL's "except in compliance with section 303(d)(4)." CWA section 303(d)(4) has two parts: paragraph (A) which applies to nonattainment waters and paragraph (B) which applies to attainment waters. For waters where standards are not attained, CWA section 304(d)(4)(A) specifies that any effluent limitation based on a TMDL or other WLA may be revised only if the cumulative effect of all such revised effluent limitations based on such TMDL's or WLA's will assure the attainment of such water quality standards. For attainment waters, CWA section 303(d)(4)(B) specifies that a limitation based on a water quality standard may be relaxed where the action is consistent with the antidegradation policy.

The receiving water in the vicinity of the discharge is considered an attainment water for copper, endrin, and HCH because the receiving water is not listed as impaired on the 303(d) list for these parameters.<sup>5</sup> As discussed in section IV.D.2, below, removal of the effluent limitations for copper, endrin, and HCH comply with federal and state antidegradation requirements. Thus, the removal of these effluent limitations from Order No. R9-2013-0112 meets the exception in CWA section 303(d)(4)(B).

As described further in section IV.D.2 of this Fact Sheet, updated information that was not available at the time Order No. R9-2013-0112 was issued indicates that copper, endrin, and HCH do not exhibit reasonable potential to cause or contribute to an exceedance of applicable water quality objectives in the receiving water. The updated information that supports the removal of effluent limitations for copper, endrin, and HCH includes the following: Effluent and receiving water monitoring data collected between April 2013 and June 2018 indicates that copper, endrin, and HCH in the discharge does not exhibit reasonable potential to cause or contribute to an exceedance of the Ocean Plan objective for copper, endrin, and HCH.

## 2. Antidegradation Policies

The WDRs for the Discharger must conform with antidegradation requirements discussed in section III.C.4 of this Fact Sheet. The antidegradation policies require that beneficial uses and the water quality necessary to maintain those beneficial uses in the receiving waters of the discharge shall be maintained and protected, and, if existing water quality is better than the quality required to maintain beneficial uses, the existing

<sup>&</sup>lt;sup>5</sup> "The exceptions in Clean Water Act section 303(d)(4) address both waters in attainment with water quality standards and those not in attainment, i.e. waters on the section 303(d) impaired waters list." State Water Board Order WQ 2008-0006, Berry Petroleum Company, Poso Creek/McVan Facility.

water quality shall be maintained and protected unless allowing a lowering of water quality is necessary to accommodate important economic and social development or consistent with maximum benefit to the people of California. When a significant lowering of water quality is allowed by the San Diego Water Board, an antidegradation analysis is required in accordance with the State Water Board's Administrative Procedures Update (July 2, 1990), *Antidegradation Policy Implementation for NPDES Permitting*.

This Order complies with the antidegradation provision of 40 CFR section 131.12 and State Water Board Resolution No. 68-16.

This Order removes effluent limitations for copper, endrin, and HCH based on updated information, as described in sections IV.C.3 and IV.D.1 of this Fact Sheet. The removal of WQBEL's for copper, endrin, and HCH will not result in a decrease in the level of treatment or control, or a reduction in water quality. Therefore, the San Diego Water Board finds that the removal of the effluent limitations for copper, endrin, and HCH does not result in an allowed increase in pollutants or any additional degradation of the receiving water. Thus, the removal of effluent limitations is consistent with the antidegradation provisions of 40 CFR section 131.12 and the State Antidegradation Policy.

## 3. Stringency of Requirements for Individual Pollutants

This Order contains both technology-based and WQBELs for individual pollutants. The TBELs consist of restrictions on BOD<sub>5</sub>, TSS, oil and grease, settleable solids, turbidity, and pH. Restrictions on these pollutants are discussed in section IV.B of this Fact Sheet. This Order's technology-based pollutant restrictions implement the minimum, applicable federal technology-based requirements. These limitations are not more stringent than required by the CWA.

WQBELs have been derived to implement water quality objectives that protect beneficial uses. Both the beneficial uses and the water quality objectives have been approved pursuant to federal law and are the applicable federal water quality standards. The procedures for calculating the individual WQBELs are based on the Ocean Plan, which was approved by USEPA on February 14, 2006 and has since been further amended. All beneficial uses and water quality objectives contained in the Basin Plan were approved under State law and submitted to and approved by USEPA prior to May 30, 2000. Any water quality objectives and beneficial uses submitted to USEPA prior to May 30, 2000, but not approved by USEPA before that date, are nonetheless "applicable water quality standards for purposes of the CWA" pursuant to 40 CFR section 131.21(c)(1). Collectively, this Order's restrictions on individual pollutants are no more stringent than required to implement the requirements of the CWA.

- E. Interim Effluent Limitations Not Applicable
- F. Land Discharge Specifications Not Applicable
- G. Recycling Specifications Not Applicable

#### V. RATIONALE FOR RECEIVING WATER LIMITATIONS

Receiving water limitations of this Order are derived from the water quality objectives for ocean waters established by the Basin Plan and the Ocean Plan.

Prior to 2009, the San Diego Water Board interpreted the Bacterial Characteristics Water-contact Standards of the Ocean Plan to apply only in the zone bounded by the shoreline and a distance 1,000 feet from the shoreline or the 30-foot depth contour, whichever is further from the shoreline,

and within kelp beds. The Ocean Plan provides that these Bacteriological Standards also apply in designated areas outside this zone used for water contact sports, as determined by the Regional Water Boards (i.e., all waters designated with the contact water recreation (REC-1) beneficial use). These designated areas must be specifically defined in the Basin Plan. Because the San Diego Water Board has designated the ocean waters with the REC-1 beneficial use in the Basin Plan, the Ocean Plan Bacterial Standards apply throughout State of California territorial marine waters in the San Diego Region, which extend from surface to bottom, out to three nautical miles from the shoreline. This interpretation has been confirmed by USEPA.

The Ocean Plan Bacterial Standards for total coliform, fecal coliform, and enterococcus were exceeded approximately 79 times at the offshore receiving water monitoring locations (including the offshore monitoring locations used as a reference) between 2011 and 2019. However, there is currently not enough information to confirm that the discharge from the Discharger was the cause of these exceedances in the receiving waters. Also, the Discharger discharges tertiary treated (filtered) unchlorinated wastewater from the SRTTP.

This Order includes the new bacterial provisions contained in the 2018 amendment to the Ocean Plan adopted by the State Water Board on August 7, 2018, approved by the USEPA on March 22, 2019, and effective on March 22, 2019.

#### VI. RATIONALE FOR PROVISIONS

#### A. Standard Provisions

Standard Provisions, which apply to all NPDES permits in accordance with 40 CFR section 122.41, and additional conditions applicable to specified categories of permits in accordance with 40 CFR section 122.42, are provided in the Standard Provisions (Attachment D).

Sections 122.41(a)(1) and (b) through (n) of 40 CFR establish conditions that apply to all State-issued NPDES permits. These conditions must be incorporated into the permits either expressly or by reference. If incorporated by reference, a specific citation to the regulations must be included in the order. Section 123.25(a)(12) of 40 CFR allows the State to omit or modify conditions to impose more stringent requirements. In accordance with 40 CFR section 123.25, this Order omits federal conditions that address enforcement authority specified in 40 CFR sections 122.41(j)(5) and (k)(2) because the enforcement authority under the Water Code is more stringent. In lieu of these conditions, this Order incorporates by reference Water Code section 13387(e).

### **B.** Special Provisions

#### 1. Reopener Provisions

This Order may be re-opened and modified, revoked and reissued, or terminated for cause in accordance with the provisions of 40 CFR parts 122, 123, 124, and 125. The San Diego Water Board may reopen the permit to modify permit conditions and requirements. Causes for modification include, but are not limited to, revisions to effluent limitations, receiving water requirements, and monitoring and reporting requirements; participation in the Southern California Coastal Water Research Project (SCCWRP) monitoring program or other regional or water body monitoring coalition as determined by the San Diego Water Board; revisions to sludge use or disposal practices; or adoption of new or revised regulations, water quality control plans, or policies by the State Water Board or the San Diego Water Board, including revisions to the Basin Plan or Ocean Plan.

## 2. Special Studies, Technical Reports, and Additional Monitoring Requirements

## a. Spill Prevention and Response Plans

The CWA largely prohibits any discharge of pollutants from point sources to waters of the United States except as authorized under an NPDES permit. In general, any point source discharge of sewage effluent to waters of the United States must comply with technology-based, secondary treatment standards, at a minimum, and any more stringent requirements necessary to meet applicable water quality standards and other requirements. The unpermitted discharge of wastewater to waters of the United States is illegal under the CWA. Further, the Basin Plan prohibits discharges of waste to land, except as authorized by WDRs or the terms described in Water Code section 13264. The Basin Plan also prohibits the unauthorized discharge of treated or untreated sewage to waters of the State or to a storm water conveyance system. Further, Discharge Prohibitions III.A and III.B of this Order prohibits the discharge of waste from the Facilities to a location other than Discharge Point No. 001.

Sanitary collection and treatment systems experience periodic failures resulting in discharges that may affect waters of the United States and/or State. There are many factors which may affect the likelihood of a spill. To ensure appropriate funding, management, and planning to reduce the likelihood of a spill, and to increase the level of response if a spill does occur, this Order requires the Discharger to maintain and implement Spill Prevention and Response Plans.

# b. Spill Reporting Requirements

To determine compliance with Discharge Prohibitions III.A and III.B and provide appropriate notification to the general public for the protection of public health, spill reporting requirements have been established in section VI.C.2.b of this Order.

## 3. Best Management Practices and Pollution Prevention

The Pollutant Minimization Program is based on the requirements of the section III.C.9 of the Ocean Plan

## 4. Construction, Operation, and Maintenance Specifications

- a. This Order carries over provisions from Order No. R9-2013-0112 to ensure that new treatment facilities and expansions of existing treatment facilities are completely constructed and operable prior to initiation of the discharge from the new or expanded facilities.
- b. This Order carries over a provision from Order No. R9-2013-0112 to ensure the Facilities are protected against the impact of storm events.
- c. This Order adds a provision to ensure the Facilities are protected against regional impacts due to climate change (e.g., sea level rise and floods).
- d. This Order adds a provision based on the requirements of 40 CFR section 122.41(e) to ensure the Facilities have adequate power.

# 5. Special Provisions for Wastewater Facilities

## a. Ensuring Adequate Treatment Plant Capacity

Order No. R9-2013-0112 required the Discharger to submit a written report to the Executive Officer within 90 days after the monthly average influent flow rate equals

or exceeds 75 percent of the secondary treatment design capacity of the SRTTP. In lieu of a written report for each time the monthly average influent flow rate equals or exceeds 75 percent of the secondary treatment design capacity, the requirement has been changed to require the report be submitted four years prior to the time wastewater flows are projected to reach plant capacity, as stated in title 23, section 2232 of the CCR. The revised requirement states:

Four years prior to reaching the SRTTP design capacity, the Discharger shall submit a Treatment Plant Capacity Report to the San Diego Water Board showing how flow volumes will be prevented from exceeding existing capacity or how capacity will be increased.

If the San Diego Water Board finds that the technical report indicates adequate steps are not being taken to address the capacity problem, the San Diego Water Board will adopt a time schedule order or other enforcement order. Such action will be preceded by notice and a hearing.

## b. Source Control Program

A source control program is necessary to prevent the introduction of pollutants, which will interfere with treatment plant operations or sludge disposal, and prevent pass through of pollutants that exceed water quality objectives, standards, or permit limitations. The source control program requirements are carried over from Order No. R9-2013-0112.

## c. Sludge (Biosolids) Requirements

The use and disposal of biosolids within the U.S. is regulated under State and federal laws and regulations, including permitting requirements and technical standards included in 40 CFR part 503. The Discharger is required to comply with the standards and time schedules contained in 40 CFR part 503 for biosolids used or disposed of within the U.S.

Title 27, division 2, subdivision 1, section 20005 of the CCR establishes approved methods for the disposal of collected screenings, residual sludge, biosolids, and other solids removed from liquid wastes. Requirements to ensure the Discharger disposes of solids in compliance with State and federal regulations have been included in this Order.

The Discharger produces sludge that is hazardous for copper by California Department of Toxic Substances Control standards, but not per USEPA's Toxicity Characteristics Leaching Process (TCLP) limits. The Discharger has been shipping the sludge to a landfill in Arizona, where only USEPA's TCLP limits apply. The copper levels in the sludge also exceed the 40 CFR part 503 Table 3 standards for land application, and the sludge could only be land applied in Arizona following an extensive review of the receiving fields. Thus land application is not recommended. This permit requires 90-days pre-notification prior to changing the current disposal practice. If the sludge remains in California, the sludge must be disposed of in Kettleman Landfill.

## d. Collection System

Sanitary sewer overflows (SSOs) often contain high levels of suspended solids, pathogenic organisms, toxic pollutants, nutrients, oxygen-demanding organic compounds, oil and grease, and other pollutants. SSOs may cause a public

nuisance, particularly when raw untreated wastewater is discharged to areas with high public exposure, such as streets or surface waters used for drinking, fishing, or body contact recreation. SSOs may pollute surface or ground waters, threaten public health, adversely affect aquatic life, and impair the recreational use and aesthetic enjoyment of surface waters.

Minimum requirements to reduce, eliminate, and prevent SSOs are established as a condition of this Order and are included in Attachment H to this Order. Minimum SSO monitoring and reporting requirements have also been established in Attachment H to this Order.

# e. Requirements for Receipt of Anaerobically Digestible Material

Some wastewater facilities choose to accept organic material such as food waste, fats, oils, and grease into their anaerobic digesters for co-digestion to increase production of methane and other biogases for energy production and to prevent such materials from being discharged into the collection system, which could cause sanitary sewer overflows. The California Department of Resources Recycling and Recovery has proposed an exemption from requiring Process Facility/Transfer Station permits where this activity is regulated under WDRs or NPDES permits. The proposed exemption is restricted to anaerobically digestible material that has been prescreened, slurried, and processed/conveyed in a closed system to be codigested with regular wastewater sludge. The proposed exemption requires that a wastewater facility develop Standard Operating Procedures (SOPs) for the proper handling, processing, tracking, and management of the anaerobically digestible material before it is received by the wastewater facility.

The SOPs are required for wastewater facilities that accept hauled food waste, fats, oil, and grease for injection into anaerobic digesters. The development and implementation of SOPs for management of these materials is intended to allow the California Department of Resources Recycling and Recovery to exempt this activity from separate and redundant permitting programs. If the wastewater facility does not accept food waste, fats, oil, or grease for resource recovery purposes, it is not required to develop and implement SOPs.

### 6. Other Special Provisions - Not Applicable

#### 7. Compliance Schedules - Not Applicable

## VII. RATIONALE FOR MONITORING AND REPORTING REQUIREMENTS

CWA section 308 and 40 CFR sections 122.41(h), (j)-(/), 122.44(i), and 122.48 require that all NPDES permits specify monitoring and reporting requirements. Water Code sections 13267 and 13383 also authorize the San Diego Water Board to establish monitoring, inspection, entry, reporting, and recordkeeping requirements. The MRP (Attachment E of this Order) establishes monitoring, reporting, and recordkeeping requirements that implement federal and State requirements. The following provides the rationale for the monitoring and reporting requirements contained in the MRP for these Facilities. The burdens, including costs, of the MRP (Attachment E) required by this Order bear a reasonable relationship to the need for and benefits to be obtained from the MRP (Attachment E) to ensure compliance the Order, protect beneficial uses, and obtain other benefits as described in this Fact Sheet.

## A. Core Monitoring Requirements

## 1. Influent Monitoring

Influent monitoring is required to determine the effectiveness of the source control program, to assess the performance of treatment facilities, and to evaluate compliance with effluent limitations. Influent monitoring frequencies and sample types for flow, BOD<sub>5</sub>, TSS, and oil and grease have been retained from Order No. R9-2013-0112.

Refer to section III.A of the MRP (Attachment E).

### 2. Effluent Monitoring

Effluent monitoring is required to determine compliance with the conditions of this Order, to identify operational problems, to improve plant performance, and to conduct reasonable potential analyses for subsequent orders. Effluent monitoring also provides information on wastewater characteristics for use in interpreting water quality and biological data. Effluent monitoring requirements have been carried over from Order No. R9-2013-0112, with the following exceptions.

- a. This Order adds monthly monitoring requirements for specific electric conductivity to Monitoring Location EFF-001 to evaluate whether the dilution credit established in 2005 is still applicable and appropriate and to re-assess the dilution credit if the brine discharges from the AWT; Genentech Inc.; the City of Oceanside; and future brine discharges (along with increased recycled water use and decreased outfall discharge flows) changes effluent quality discharged at Discharge Point No. 001.
- b. This Order adds quarterly monitoring requirements for fecal coliform and enterococci to document the effluent's relationship with the receiving water monitoring data.
- c. This Order adds quarterly monitoring requirements for total nitrogen and total phosphorus to gather data on the contribution nutrients to the receiving water, which has implications for ocean acidification, hypoxia, and harmful algal blooms.
- d. As noted in section IV.C.5 of this Fact Sheet, this Order retains the reduced quarterly effluent monitoring for chronic toxicity.
- e. This Order decreases the monitoring frequency for copper, endrin, and HCH from quarterly to semiannually consistent with monitoring programs in other wastewater facility permits recently adopted by the San Diego Water Board for parameters without reasonable potential (see section IV.C.3 of this Fact Sheet for more information).
- f. For this Order, the Discharger may apply the performance goal for both chromium (VI) and chromium (III) as a total chromium performance goal. The Ocean Plan allows dischargers to meet the objective for chromium (VI) as a total chromium objective (footnote a, of Table 1 of the Ocean Plan). Total chromium includes both chromium (VI) and chromium (III) and applicable federal regulations in 40 CFR 136 under the CWA do not specify an analytical method for chromium (III)<sup>6</sup>. Thus, this Order allows the Discharger to also meet the objective for chromium (III) as a total chromium objective. If the Discharger only monitors for total chromium to meet the

<sup>&</sup>lt;sup>6</sup> In order to obtain a value for chromium (III), two separate methods must be used: one for total chromium determination and one for chromium (VI) determination. The value for chromium (III) is obtained by subtracting the chromium (VI) value from the total chromium value.

requirements for both chromium (VI) and chromium (III), the total chromium data will be used to determine if reasonable potential exists for both chromium (VI) and chromium (III) in future permit reissuances and/or updates.

Refer to section III.B of the MRP (Attachment E).

## 3. Whole Effluent Toxicity Testing Requirements

This Order contains chronic toxicity effluent limitations as described in section IV.C.5 of this Fact Sheet.

Consistent with the requirements of the Ocean Plan, section III.C.6 of the MRP (Attachment E) requires the Discharger to develop an Initial Investigation Toxicity Reduction Evaluation (TRE) Work Plan and submit the Initial Investigation TRE Work Plan within 90 days of the effective date of this Order. The Initial Investigation TRE Work Plan must describe steps the Discharger intends to follow if the effluent limitation for chronic toxicity is exceeded.

Section III.C.10 of the Ocean Plan requires a TRE if a discharge consistently exceeds an effluent limitation based on a toxicity objective in Table 1 of the Ocean Plan. To determine if the discharge consistently exceeds the toxicity effluent limitation, this Order requires the Discharger to notify the San Diego Water Board and to accelerate toxicity testing if the effluent limitation for chronic toxicity is exceeded in any one test. If any of the additional tests demonstrate toxicity, in accordance with section III.C.10 of the Ocean Plan, the Discharger is required to submit a Detailed TRE Work Plan in accordance with its submitted Initial Investigation TRE Work Plan and USEPA guidance<sup>7</sup> which shall include: further steps taken by the Discharger to investigate, identify, and correct the causes of toxicity; actions the Discharger will take to mitigate the effects of the discharge and prevent the recurrence of toxicity; and a schedule for these actions. The Discharger must also implement a Toxicity Identification Evaluation (TIE), as necessary, based upon the magnitude and persistence of toxicity effluent limitation exceedances. Once the source of toxicity is identified, the Discharger must take all reasonable steps to reduce the toxicity to meet the chronic toxicity effluent limitation identified in section IV.A of this Order.

The above accelerated monitoring (a minimum of four succeeding tests performed at 14-day intervals) is based on the probability of encountering at least one toxicity exceedance assuming a true, but unknown level of occurrence.

Within 30 days of completion of the TRE, the Discharger must submit the results of the TRE, including a summary of the findings, data generated, a list of corrective actions taken or planned to achieve consistent compliance with the toxicity effluent limitation of this Order and prevent recurrence of exceedances of those effluent limitation, and a time schedule for implementation of any planned corrective actions. The Discharger must implement any planned corrective actions in the TRE Final Report in accordance with the specified time schedule, unless otherwise directed in writing by the San Diego Water

<sup>&</sup>lt;sup>7</sup> See (a) TRE Guidance for Municipal Wastewater Treatment Plants (EPA 833-B-99-002, 1999); (b) Generalized Methodology for Conducting Industrial Toxicity Reduction Evaluations (EPA/600/2-88/070); Toxicity Identification Evaluation, Phase I (EPA/600/6-91/005F); (c) Methods for Aquatic Toxicity Identification Evaluations, Phase II (EPA/600/R-92/080); (d) Methods for Aquatic Toxicity Identification Evaluations, Phase III (EPA/600/R-92/081); and (e) Marine Toxicity Identification Evaluation (TIE): Phase I Guidance Document (EPA/600/R-96-054,1996).

Board. The corrective actions and time schedule must be modified at the direction of the San Diego Water Board.

Refer to section III.B of the MRP (Attachment E).

# B. Receiving Water Monitoring

The receiving water and sediment monitoring requirements set forth below are designed to measure the effects of the OOO discharge on the receiving water. These monitoring requirements will remain in effect on an interim basis, pending development of a new and updated monitoring and assessment program.

Refer to section IV of the MRP (Attachment E).

## 1. Surf Zone Water Quality Monitoring Requirements

Surf zone water quality monitoring is required to determine if the effluent is causing or contributing to exceedances of the water quality standards in the surf zone, the area where the ocean surface waves come closer to shore and break. For monitoring locations S1 through S5, monitoring for enterococcus bacteria has been changed to monitoring for enterococci bacteria; weekly monitoring for fecal coliform and enterococcus has been increased to five times per month; and weekly monitoring for total coliform has been decreased to three times per month. These changes reflect the new bacterial provisions contained in the 2018 amendment to the Ocean Plan. The 2018 amendment to the Ocean Plan also removes the requirement to conduct repeat sampling if a single sample exceeds any of the bacterial single sample maximum standards. Thus, this repeat sampling requirement has not been carried over from Order No. R9-2013-0112. Monitoring locations S6 and S7 were not specified in Order No. R9-2012-0004 and will be determined by the San Diego Water Board based on the results of the Plume Tracking Monitoring Program.

Refer to section IV.A of the MRP (Attachment E).

## 2. Nearshore and Offshore Water Quality Monitoring Requirements

Nearshore and offshore water quality monitoring is required to determine if the effluent is causing or contributing to exceedances of the water quality standards outside of the ZID, to determine the fate of the effluent plume, evaluate the contribution of the discharge to ocean acidification, and to gather data for future permit reissuances. Nearshore and offshore monitoring requirements have been carried over from Order No. R9-2011-0016 with the following exceptions:

- a. For nearshore monitoring requirements, this Order adds monitoring requirements for temperature, depth, dissolved oxygen, light transmittance, pH, and salinity to better understand the characteristics of the wastewater plume, evaluate compliance with receiving water limitations, and incorporate the requirements of Ocean Plan. This Order also adds monitoring requirements for nitrogen and phosphorus to evaluate the contribution of nutrients to the receiving water, which has implications for ocean acidification, hypoxia, and harmful algal blooms.
- b. For offshore monitoring requirements, this Order changes the pH monitoring from a grab sample at the surface to profile monitoring; the temperature, dissolved oxygen, and light transmittance monitoring from surface, mid-depth, and bottom to profile monitoring; and the conductivity surface, mid-depth, and bottom monitoring to salinity profile monitoring. These changes are also made to better understand the characteristics of the wastewater plume. This Order also adds monitoring

requirements for nitrogen and phosphorus to evaluate the contribution of nutrients to the receiving water, which has implications for ocean acidification, hypoxia, and harmful algal blooms.

- c. For nearshore and offshore monitoring requirements, monitoring for enterococcus bacteria has been changed to monitoring for enterococci and monitoring requirements for total coliform has been removed. These changes reflect the new bacterial provisions contained in the 2018 amendment to the Ocean Plan.
- This Order requires the Discharger to collect samples for the Human Marker HF183 concurrently with samples collected for fecal coliform at the offshore monitoring locations. The Human Marker HF183, derived from the 16S rRNA gene of Bacteroides, has been widely used to identify sewage pollution in coastal waters. For this Order, monitoring for the Human Marker HF813 is used to confirm the presence of human fecal material when the single sample maximum receiving water limitation for fecal coliform is exceeded. Analysis of the Human Marker HF183 is only required if the sample for fecal coliform exceeds the single sample maximum receiving water limitation. Results for the Human Marker HF183 is used for informational purposes only, there is no receiving water limitation for the Human Marker HF183. This requirement was included due to approximately 73 exceedances of bacteria receiving water limitations between the years 2011 through 2019 at the offshore monitoring locations located near the OOO (i.e., monitoring locations A1 through A5). During 2011 to 2019, only six exceedances of bacteria receiving water limitations occurred at the reference stations (i.e., monitoring locations B1 and B2).
- Monitoring frequency at nearshore and offshore stations has been reduced from monthly to quarterly to help offset the costs of additional monitoring requirements and the development of a Plume Tracking Monitoring Program.
- f. Monitoring locations N6 and N7 were not specified in Order No. R9-2011-0016 and will be determined by the San Diego Water Board based on the results of the Plume Tracking Monitoring Program.

Refer to sections IV.B of the MRP (Attachment E).

## 3. Benthic Monitoring Requirements

Sediments integrate constituents that are discharged to the ocean. Most particles that come from the OOO discharge, and any associated contaminants, will eventually settle to the seafloor where they are incorporated into the existing sediments. Sediments can accumulate these particles over the years until the point where sediment quality has degraded and beneficial uses are impaired.

Consistent with Appendix III, section 6 of the Ocean Plan, section IV.C of the MRP (Attachment E) requires periodic assessment of sediment quality to evaluate potential effects of the OOO discharge and compliance with narrative water quality standards specified in the Ocean Plan. The required assessment consists of the measurement and integration of three lines of evidence: 1) physical and chemical properties of seafloor sediments, 2) seafloor sediment toxicity to assess bioavailability and toxicity of sediment contaminants, and 3) ecological status of the biological communities (benthos) that live in or on the seafloor sediments.

The benthic community is strongly affected by sediment composition (e.g., sand, silt, and clay distributions), sediment quality (e.g., chemistry, toxicity), and water quality. Because

benthic macroinvertebrates (e.g., infauna) are dependent on their surroundings, they often serve as important biological indicators that reflect the overall conditions of the marine environment.

Benthic monitoring requirements have been updated from Order No. R9-2013-0112 to provide more detail on monitoring frequency, methods, and analyses. This Order adds monitoring requirements for selenium, iron, tin, aluminum, total nitrogen, total organic carbon, pesticides, DDT, PCBs, and PAHs to help determine if concentrations of pollutants in marine sediments are at levels that would degrade the benthic community. This Order removes the monitoring requirements for BOD, chemical oxygen demand, cyanide, and radioactivity. While the Ocean Plan requires annual monitoring for sediment chemistry, the San Diego Water Board reduced the frequency to once per permit term to offset costs of the Plume Tracking Monitoring Program and other monitoring requirements.

This Order also requires sediment toxicity analyses at each offshore station. Sediment toxicity is a measure of the response of invertebrates exposed to surficial sediments under controlled laboratory conditions. The sediment toxicity line of evidence is used to assess both pollutant-related biological effects and exposure and provides a measure of exposure to all pollutants present, including non-traditional or unmeasured chemicals.

To help facilitate collaboration with other agencies conducting receiving water sediment monitoring (e.g., dischargers to the Encina Ocean Outfall and/or San Elijo Ocean Outfall) or participation in a regional monitoring program, receiving water sediment monitoring may be conducted anytime within the permit term, with the results due no later than 180 days before the expiration of this Order. This Order requires the development of a Benthic Monitoring Work Plan, which includes a schedule for completion of sediment sampling and submission of the results, protocols for sediment sample collection and processing, and the proposed methods for analyzing the sediment data and integrating the three lines of evidence.

Refer to section IV.C of the MRP (Attachment E).

### 4. Fish and Macroinvertebrate Monitoring Requirements

Marine aquatic invertebrates are excellent indicators of ecosystem health because they are ubiquitous, abundant, diverse, and typically sedentary. The growth, survival, and reproduction of aquatic invertebrates are all sensitive to declines in environmental health, making analysis of assemblage structure a good ecosystem monitoring tool. Additionally, many pollutants discharged into receiving waters have the potential to bioaccumulate and persist in the tissues of aquatic organisms, including marine fishes. Chemical pollutants that bioaccumulate tend to magnify in concentration as they pass through the aquatic food chain. Fish monitoring data is required to assess the human health risks for individuals who may consume fish and to assess trends of contaminants levels in the receiving water over time.

Fish and invertebrate monitoring requirements have been updated from Order No. R9-2013-0112. This Order replaces the requirement to conduct diver surveys with a requirement to conduct benthic trawls at three trawling locations once per permit term. Benthic trawls are a standard method to evaluate the impact of ocean outfall discharges. Unlike diver surveys, benthic trawls are not restricted by depth, which allows evaluation of the benthic community at the same depth contour as the outfall. Additionally, benthic trawls allow for greater data comparability to other ocean outfalls in the San Diego region and the Southern California Bight.

Consistent with appendix III, section 9 of the Ocean Plan, this Order also requires the analyses of fish tissue samples once per permit term to determine if concentrations of pollutants are bioaccumulating to levels that are harmful to human health or degrade marine communities. The fish targeted for tissue analysis are: 1) flatfish, which have greater exposure to pollutants sources such as sediment and sediment-dwelling prey; and 2) rockfish, which are commonly targeted by commercial and recreational fishers. Flatfish tissue samples will be collected at or near the trawl stations. The three trawl stations are classified into three zones for the purpose of collecting sufficient numbers of fish for tissue analyses. Trawl Zone 1 represents the nearfield zone, defined as the area within a 0.5-km radius of trawl station T3: Trawl Zone 2 is considered the down coast zone, defined as the area within a 1-km radius of trawl station T4; and Trawl Zone 3 is considered the up coast zone, and is defined as the area centered within a 1-km radius of trawl station T5. The fish shall be collected by hook and line or by setting baited lines from within zones surrounding rig fishing stations RF1, RF2, and RF3 listed in Table E-1. Rig Fishing Zone 2 is the nearfield area centered within a 0.5-km radius of station RF2; Rig Fishing Zone 1 represents the northern farfield area centered within 1-km radius of station RF1; and Rig Fishing Zone 3 represents the southern farfield area centered within a 1-km radius of station RF3.

## 5. Groundwater - Not Applicable

## C. Regional Monitoring Requirements

Regional ocean water monitoring provides information about the sources, fates, and effects of anthropogenic contaminants in the coastal marine environment necessary to make assessments over large areas. The large-scale assessments provided by regional monitoring describe and evaluate cumulative effects of all anthropogenic inputs and enable better decision-making regarding protection of beneficial uses of ocean waters. Regional monitoring data assists in the interpretation of core monitoring studies by providing a more accurate and complete characterization of reference conditions and natural variability. Regional monitoring also leads to methods standardization and improved quality control through inter-calibration exercise. The coalitions implementing regional monitoring enable sharing of technical resources, trained personnel, and associated costs. Focusing these resources on regional issues and developing a broader understanding of pollutants effects in ocean waters enables the development of more rapid and effective response strategies. Based on all of these considerations the San Diego Water Board supports regional approaches to monitoring ocean waters.

The Discharger shall, as directed by the San Diego Water Board, participate with other regulated entities, other interested parties, and the San Diego Water Board in development and implementation of new and improved monitoring and assessment programs for ocean waters in the San Diego Region and discharges to those waters.

Refer to section V of the MRP (Attachment E).

## 1. Kelp Bed Canopy Monitoring Requirements

Kelp consists of a number of species of brown algae. Along the central and southern California coast, giant kelp (*Macrocystis pyrifera*) is the largest species colonizing rocky, and in some cases sandy, subtidal habitats. Giant kelp is an important component of coastal and island communities in southern California, providing food and habitat for numerous animals.

Refer to section V.A of the MRP (Attachment E).

# 2. Southern California Bight Regional Monitoring Program Participation Requirements

The Southern California Bight (Bight), defined as the concave bend of the shoreline extending from Point Conception to Punta Colonet in Mexico, is host to unique, biologically diverse marine ecosystems that have long been vulnerable to the impacts of human activity. The coastal zone of the Bight hosts nearly 22 million U.S. residents that engage in a wide variety of industrial, military, and recreational activities. Approximately 5,600 miles of watersheds, half of which is highly developed, drain into the Bight. The Southern California Bight Regional Monitoring Program brings together researchers and water-quality managers to pool their resources and work together to investigate the condition of marine ecosystems both spatially and temporally, and extend greater protections to the Bight's diverse habitats and natural resources.

The Discharger is required to participate in the Southern California Bight Regional Monitoring Program coordinated by SCCWRP, or any other coordinator named by the San Diego Water Board, pursuant to Water Code sections 13267 and 13383, and 40 CFR section 122.48. The intent of the Southern California Bight Regional Monitoring Program is to maximize the efforts of all monitoring partners using a more cost-effective monitoring design and to best utilize the pooled scientific resources of the Bight.

During these coordinated sampling efforts, the Discharger's receiving water sampling and analytical effort, as defined in section IV of the MRP (Attachment E), may be reallocated to provide a regional assessment of the impact of the discharge of municipal wastewater to the Bight. In that event, the San Diego Water Board shall notify the Discharger in writing that the requirement to perform the receiving water sampling and analytical effort defined in section IV of the MRP (Attachment E) is suspended for the duration of the reallocation. Anticipated modifications to the monitoring program will be coordinated so as to provide a more comprehensive picture of the ecological and statistical significance of monitoring results and to determine cumulative impacts of various pollution sources. The level of resources in terms of sampling and analytical effort redirected from the receiving water monitoring program required under section IV of the MRP (Attachment E) shall equal the level of resources provided to implement the regional monitoring and assessment program, unless the San Diego Water Board and the Discharger agree otherwise. The specific scope and duration of the receiving water monitoring program reallocation and redirection shall be determined and set by the San Diego Water Board, in consultation with the Discharger.

Refer to section V.B of the MRP (Attachment E).

## D. Special Studies Requirements

1. Climate Change Action Plan. Changing climate conditions may fundamentally alter the way wastewater facilities are designed and operated. Climate change research indicates the overarching driver of change is increased atmospheric carbon dioxide (CO<sub>2</sub>) from human activity. The increased CO<sub>2</sub> emissions trigger changes to climatic patterns, which increase the intensity of sea level rise and coastal storm surges (Δ Sea Level), lead to more erratic rainfall and local weather patterns (Δ Weather Patterns), trigger a gradual warming of freshwater and ocean temperatures (Δ Water Temperature), and trigger changes to ocean water chemistry (Δ Water pH). The changes to the sea level and weather patterns may affect the Facilities (e.g., flooding, increased influent flows during wet weather, and heat waves). The changes to the water temperature and pH may affect how the receiving waters reacts to the discharges.

The California Public Resources Code (Public Resources Code) recognizes that anthropogenic greenhouse gas emissions responsible for climate change are also driving major shifts in the chemical properties of the world's oceans (Public Resources Code section 35630(c)). Furthermore, Governor Newsom's Executive Order N-10-1920 directs state agencies to prepare a water resiliency portfolio that meets the needs of California's communities, economy, and environment. The State Water Board's Resolution No. 2017-0012, Comprehensive Response to Climate Change, and the San Diego Water Board's Resolution No. R9-2018-0051, Addressing Threats to Beneficial Uses from Climate Change, also require a proactive approach to climate change in all state and regional actions.

Based on all of these considerations, this Order requires the Discharger to prepare and submit a Climate Change Action Plan (CCAP) within three years of the effective date of this Order.

2. Plume Tracking Monitoring Program. This Order includes a requirement to implement a Plume Tracking Monitoring Program. Plume tracking is necessary to determine if the plume is moving towards the shore or surface where it may encroach upon water recreation areas. Additionally, plume direction and mixing have a direct effect on sediment loading as the direction of the plume determines where the discharged particles will eventually settle. While nearshore and offshore monitoring can identify if the plume is encroaching upon the water recreation area during typical oceanographic conditions, infrequent sampling at preset intervals is unable to capture atypical oceanographic conditions that may lead to abnormal plume behavior. The Plume Tracking Monitoring Program will be used to evaluate whether the monitoring methods and locations established in Order No. R9-2013-0112 and reinstated in this Order are still appropriate and applicable.

## E. Other Monitoring Requirements

Discharge Monitoring Report-Quality Assurance (DMR-QA) Study Program. Under the authority of section 308 of the CWA (33 U.S.C. section 1318), USEPA requires major and selected minor permittees under the NPDES Program to participate in the annual DMR-QA Study Program. The DMR-QA Study evaluates the analytical ability of laboratories that routinely perform or support self-monitoring analyses required by NPDES permits. There are two options to satisfy the requirements of the DMR-QA Study Program: (1) The Discharger can obtain and analyze a DMR-QA sample as part of the DMR-QA Study; or (2) Per the waiver issued by USEPA to the State Water Board, the Discharger can submit the results of the most recent Water Pollution Performance Evaluation Study from its own laboratories or its contract laboratories. A Water Pollution Performance Evaluation Study is similar to the DMR-QA Study. Thus, it also evaluates a laboratory's ability to analyze wastewater samples to produce quality data that ensure the integrity of the NPDES Program. The Discharger shall ensure that the results of the DMR-QA Study or the results of the most recent Water Pollution Performance Evaluation Study are submitted annually to the State Water Board. The State Water Board's Quality Assurance Program Officer will send the DMR-QA Study results or the results of the most recent Water Pollution Performance Evaluation Study to USEPA's DMR-QA Coordinator and Quality Assurance Manager.

Refer to section I.H of the MRP (Attachment E)

#### VIII. PUBLIC PARTICIPATION

The San Diego Water Board has considered the issuance of WDRs that will serve as an NPDES permit for the Facilities. As a step in the WDR adoption process, the San Diego Water Board staff

has developed tentative WDRs and has encouraged public participation in the WDR adoption process by providing a period of a minimum of 30 days for public review and comment on the Tentative Order.

#### A. Notification of Interested Parties

The San Diego Water Board notified the Discharger and interested agencies and persons of its intent to prescribe WDRs for the discharge and provided an opportunity to submit written comments and recommendations. Notification was provided by posting a Notice of Public Hearing and Comment and the tentative WDRs on the San Diego Water Board's website for the duration of the public comment period. The Tentative Order was posted on the San Diego Water Board website and emailed to the Discharger and all known interested parties on September 27, 2019.

The public also had access to the meeting agenda including all supporting documents and any changes in meeting dates and locations through the San Diego Water Board's website at: <a href="http://www.waterboards.ca.gov/sandiego/">http://www.waterboards.ca.gov/sandiego/</a>.

#### B. Written Comments

Interested persons were invited to submit written comments concerning tentative WDRs as provided through the notification process. Comments were due either in person or by mail to the Executive Office at the San Diego Water Board at 2375 Northside Drive, Suite 100, San Diego, CA 92108.

To be fully responded to by staff and considered by the San Diego Water Board, the written comments were due at the San Diego Water Board office by 5:00 p.m. on October 28, 2019.

#### C. Public Hearing

The San Diego Water Board held a public hearing on the tentative WDRs during its regular Board meeting on the following dates and time and at the following location:

Date: December 11, 2019 and February 12, 2020

Time: 9:00 AM

Location: San Diego Regional Water Quality Control Board, San Diego Water Board Meeting Room, 2375 Northside Drive, Suite 108, San Diego, California 92108

Interested persons were invited to attend. At the public hearing, the San Diego Water Board heard testimony, pertinent to the discharge, WDRs, and permit. For accuracy of the record, important testimony was requested in writing.

## D. Reconsideration of Waste Discharge Requirements

Any person aggrieved by this action of the San Diego Water Board may petition the State Water Board to review the action in accordance with Water Code section 13320 and CCR, title 23, sections 2050. The State Water Board must receive the petition by 5:00 p.m., within 30 calendar days of the date of adoption of this Order at the following address, except that if the thirtieth day following the date of this Order falls on a Saturday, Sunday, or State holiday, the petition must be received by the State Water Board by 5:00 p.m. on the next business day. Petitions may be sent in as follows:

By mail:

State Water Resources Control Board Office of Chief Counsel P.O. Box 100, 1001 I Street Sacramento, CA 95812-0100 In Person:

State Water Resources Control Board Office of Chief Counsel 1001 I Street Sacramento, California 95814 By email: By fax: waterqualitypetitions@waterboards.ca.gov (916) 341-5199

For instructions on how to file a petition for review, see: http://www.waterboards.ca.gov/public notices/petitions/water quality/wgpetition instr.shtml

## E. Information and Copying

The ROWD, other supporting documents, and comments received are on file and may be inspected at the address above at any time between 8:30 a.m. and 4:45 p.m., Monday through Friday. Copying of documents may be arranged through the San Diego Water Board by calling (619) 516-1990.

## F. Register of Interested Persons

Any person interested in being placed on the mailing list for information regarding the WDRs and NPDES permit should contact the San Diego Water Board, reference these Facilities, and provide a name, address, and phone number.

#### G. Additional Information

Requests for additional information or questions regarding this Order should be directed to Joann Lim by email at <u>Joann.Lim@waterboards.ca.gov</u> or by phone at (619) 521-3362.

# ATTACHMENT G – DISCHARGE PROHIBITIONS CONTAINED IN THE OCEAN PLAN AND BASIN PLAN

## I. Ocean Plan Discharge Prohibitions

- **A.** The Discharge of any radiological chemical, or biological warfare agent or high-level radioactive waste into the ocean is prohibited.
- **B.** Waste shall not be discharged to designated Areas of Special Biological Significance except as provided in chapter III.E. of the Ocean Plan.
- **C.** Pipeline discharge of sludge to the ocean is prohibited by federal law; the discharge of municipal and industrial waste sludge directly to the ocean, or into a waste stream that discharges to the ocean, is prohibited. The discharge of sludge digester supernatant directly to the ocean, or to a waste stream that discharges to the ocean without further treatment, is prohibited.
- **D.** The by-passing of untreated wastes containing concentrations of pollutants in excess of those of Table 1 or Table 2 [of the Ocean Plan] to the ocean is prohibited, except as allowed by Federal Standard Provisions I.G and I.H (Attachment D).
- **E.** The discharge of trash to surface waters of the State or the deposition of trash where it may be discharged into surface waters of the State is prohibited.

## II. Basin Plan Discharge Prohibitions

- **A.** The discharge of waste to waters of the State in a manner causing, or threatening to cause a condition of pollution, contamination or nuisance as defined in Water Code section 13050, is prohibited.
- **B.** The discharge of waste to land, except as authorized by WDRs of the terms described in Water Code section 13264 is prohibited.
- **C.** The discharge of pollutants or dredged or fill material to waters of the United States except as authorized by an NPDES permit or a dredged or fill material permit (subject to the exemption described in Water Code section 13376) is prohibited.
- **D.** Discharges of recycled water to lakes or reservoirs used for municipal water supply or to inland surface water tributaries thereto are prohibited, unless the San Diego Water Board issues an NPDES permit authorizing such a discharge; the proposed discharge has been approved by the State of California Department of Public Health and the operating agency of the impacted reservoir; and the discharger has an approved fail-safe long-term disposal alternative.
- **E.** The discharge of waste to inland surface waters, except in cases where the quality of the discharge complies with applicable receiving water quality objectives, is prohibited. Allowances for dilution may be made at the discretion of the San Diego Water Board. Consideration would include streamflow data, the degree of treatment provided and safety measures to ensure reliability of facility performance. As an example, discharge of secondary effluent would probably be permitted if streamflow provided 100:1 dilution capability.
- **F.** The discharge of waste in a manner causing flow, ponding, or surfacing on lands not owned or under the control of the discharger is prohibited, unless the discharge is authorized by the San Diego Water Board.

- **G.** The dumping, deposition, or discharge of waste directly into waters of the State, or adjacent to such waters in any manner which may permit it's being transported into the waters, is prohibited unless authorized by the San Diego Water Board.
- **H.** Any discharge to a storm water conveyance system that is not composed entirely of storm water is prohibited unless authorized by the San Diego Water Board. [The federal regulations, 40 CFR section 122.26(b)(13), define storm water as storm water runoff, snow melt runoff, and surface runoff and drainage. 40 CFR section 122.26(b)(2) defines an illicit discharge as any discharge to a storm water conveyance system that is not composed entirely of storm water except discharges pursuant to an NPDES permit and discharges resulting from firefighting activities.] [section 122.26 amended at 56 FR 56553, November 5, 1991; 57 FR 11412, April 2, 1992].
- **I.** The unauthorized discharge of treated or untreated sewage to waters of the State or to a storm water conveyance system is prohibited.
- **J.** The discharge of industrial wastes to conventional septic tank/subsurface disposal systems, except as authorized by the terms described in Water Code section 13264, is prohibited.
- **K.** The discharge of radioactive wastes amenable to alternative methods of disposal into the waters of the State is prohibited.
- **L.** The discharge of any radiological, chemical, or biological warfare agent into waters of the State is prohibited.
- **M.** The discharge of waste into a natural or excavated site below historic water levels is prohibited unless the discharge is authorized by the San Diego Water Board.
- **N.** The discharge of sand, silt, clay, or other earthen materials from any activity, including land grading and construction, in quantities which cause deleterious bottom deposits, turbidity or discoloration in waters of the State or which unreasonably affect, or threaten to affect, beneficial uses of such waters is prohibited.

#### ATTACHMENT H - SANITARY SEWER SYSTEM REQUIREMENTS

#### I. BASIN PLAN DISCHARGE PROHIBITIONS

Any sanitary sewer overflow (SSO) from a sanitary sewer system at any point upstream of a sewage treatment plant is prohibited to the extent permitted by federal law.

#### II. PROVISIONS

- **A.** The Discharger shall take all feasible steps to eliminate SSOs. In the event that an SSO does occur, the Discharger shall take all feasible steps to contain and mitigate the impacts of an SSO.
- **B.** In the event of an SSO, the Discharger shall take all feasible steps to prevent untreated or partially treated wastewater from discharging from storm drains into flood control channels or waters of the United States by blocking the storm drainage system and by removing the wastewater from the storm drains.
- **C.** All SSOs must be reported in accordance with section III below.
- **D.** In any enforcement action, the State and/or San Diego Water Board will consider the appropriate factors under the duly adopted State Water Board Enforcement Policy. And, consistent with the Enforcement Policy, the State and/or San Diego Water Board must consider the Discharger's efforts to contain, control, and mitigate SSOs when considering the California Water Code section 13327 factors. In assessing these factors, the State and/or San Diego Water Board will also consider whether:
  - 1. The Discharger has complied with the requirements of this Order, including requirements for reporting and developing and implementing a Sewer System Management Plan (SSMP).
  - 2. The Discharger can identify the cause or likely cause of the discharge event.
  - 3. There were no feasible alternatives to the discharge, such as temporary storage or retention of untreated wastewater, reduction of inflow and infiltration, use of adequate backup equipment, collecting and hauling of untreated wastewater to a treatment facility, or an increase in the capacity of the system as necessary to contain the design storm event identified in the SSMP. It is inappropriate to consider the lack of feasible alternatives, if the Discharger does not implement a periodic or continuing process to identify and correct problems.
  - 4. The discharge was exceptional, unintentional, temporary, and caused by factors beyond the reasonable control of the Discharger.
  - 5. The discharge could have been prevented by the exercise of reasonable control described in a certified SSMP for:
    - a. Proper management, operation, and maintenance;
    - Adequate treatment facilities, sanitary sewer system facilities, and/or components with an appropriate design capacity, to reasonably prevent SSOs (e.g., adequately enlarging treatment or collection facilities to accommodate growth, inflow and infiltration, etc.);

- c. Preventive maintenance (including cleaning and fats, oils, and grease (FOG) control);
- d. Installation of adequate backup equipment; and
- e. Inflow and infiltration prevention and control to the extent practicable.
- 6. The sanitary sewer system design capacity is appropriate to reasonably prevent SSOs.
- 7. The Discharger took all reasonable steps to stop and mitigate the impact of the discharge as soon as possible.
- **E.** When an SSO occurs, the Discharger shall take all feasible steps and necessary remedial actions to: 1) control or limit the volume of untreated or partially treated wastewater discharged, 2) terminate the discharge, and 3) recover as much of the wastewater discharged as possible for proper disposal, including any wash down water.

The Discharger shall implement all remedial actions to the extent they may be applicable to the discharge and not inconsistent with an emergency response plan, including the following:

- 1. Interception and rerouting of untreated or partially treated wastewater flows around the wastewater line failure;
- 2. Vacuum truck recovery of SSOs and wash down water;
- 3. Cleanup of debris at the overflow site;
- 4. System modifications to prevent another SSO at the same location;
- 5. Adequate sampling to determine the nature and impact of the release; and
- 6. Adequate public notification to protect the public from exposure to the SSO.
- **F.** The Discharger shall properly, manage, operate, and maintain all parts of the sanitary sewer system owned or operated by the Discharger, and shall ensure that the system operators (including employees, contractors, or other agents) are adequately trained and possess adequate knowledge, skills, and abilities.
- **G.** The Discharger shall allocate adequate resources for the operation, maintenance, and repair of its sanitary sewer system, by establishing accounting mechanisms, and auditing procedures to ensure an adequate measure of revenues and expenditures. These procedures must be in compliance with applicable laws and regulations and comply with generally acceptable accounting practices.
- **H.** The Discharger shall provide adequate capacity to convey base flows and peak flows, including flows related to wet weather events. Capacity shall meet or exceed the design criteria as defined in the Discharger's System Evaluation and Capacity Assurance Plan for all parts of the sanitary sewer system owned or operated by the Discharger.
- I. The Discharger shall develop (or revise as necessary) and implement a written SSMP and make it available to the State and/or San Diego Water Board upon request. A copy of this document must be publicly available at the Discharger's office and/or available on the Internet.
- J. California Business and Professions Code sections 6735, 7835, and 7835.1 require that engineering and geologic evaluations and judgments be performed by or under the direction of registered professionals. All engineering and geologic evaluations and judgments shall be performed by or under the direction of registered professionals competent and proficient in the fields pertinent to the required activities. Specific elements of the SSMP that require

- professional evaluation and judgments shall be prepared by or under the direction of appropriately qualified professionals and shall bear the professional(s)' signature and stamp.
- **K.** The mandatory elements of the SSMP are specified below. However, if the Discharger believes that any element of this section is not appropriate or applicable to the Discharger's sanitary sewer system, the SSMP program does not need to address that element. The Discharger must justify why that element is not applicable.

# **Sewer System Management Plan (SSMP)**

- 1. **Goal.** The goal of the SSMP is to provide a plan and schedule to properly manage, operate, and maintain all parts of the sanitary sewer system. This will help reduce and prevent SSOs, as well as mitigate any SSOs that do occur.
- 2. **Organization.** The SSMP must identify:
  - a. The name of the responsible or authorized representative as described in section
     V.B of the Standard Provisions (Attachment D of this Order);
  - The names and telephone numbers for management, administrative, and maintenance positions responsible for implementing specific measures in the SSMP program. The SSMP must identify lines of authority through an organization chart or similar document with a narrative explanation; and
  - c. The chain of communication for reporting SSOs, from receipt of a complaint or other information, including the person responsible for reporting SSOs to the State and San Diego Water Board and other agencies if applicable (such as County Health Officer, County Environmental Health Agency, and/or California Emergency Management Agency).
- 3. **Legal Authority.** The Discharger must demonstrate, through sanitary sewer system use ordinances, service agreements, or other legally binding procedures, that it possesses the necessary legal authority to:
  - Prevent illicit discharges into its sanitary sewer system (examples may include inflow and infiltration, stormwater, chemical dumping, unauthorized debris and cut roots, etc.);
  - b. Require that sewers and connections be properly designed and constructed;
  - Ensure access for maintenance, inspection, or repairs for portions of the lateral owned or maintained by the Discharger;
  - Limit the discharge of fats, oils and grease, and other debris that may cause blockages; and
  - e. Enforce any violation of its sewer ordinances.
- 4. **Operation and Maintenance Program.** The SSMP must include those elements listed below that are appropriate and applicable to the Discharger's system:
  - Maintain an up-to-date map of the sanitary sewer system, showing all gravity line segments and manholes, pumping facilities, pressure pipes and valves, and applicable stormwater conveyance facilities;
  - b. Describe routine preventive operation and maintenance activities by staff and contractors, including a system for scheduling regular maintenance and cleaning of the sanitary sewer system with more frequent cleaning and maintenance targeted at

- known problem areas. The Preventative Maintenance (PM) program should have a system to document scheduled and conducted activities, such as work orders;
- deficiencies and implement short-term and long-term rehabilitation actions to address each deficiency. The program should include regular visual and TV inspections of manholes and sewer pipes, and a system for ranking the condition of sewer pipes and scheduling rehabilitation. Rehabilitation and replacement should focus on sewer pipes that are at risk of collapse or prone to more frequent blockages due to pipe defects. Finally, the rehabilitation and replacement plan should include a capital improvement plan (CIP) that addresses proper management and protection of the infrastructure assets. The plan shall include a time schedule for implementing the short- and long-term plans plus a schedule for developing the funds needed for the CIP;
- d. Provide training on a regular basis for staff in sanitary sewer system operations and maintenance, and require contractors to be appropriately trained; and
- e. Provide equipment and replacement part inventories, including identification of critical replacement parts.

# 5. **Design and Performance Provisions.**

- a. Design and construction standards and specifications for the installation of new sanitary sewer systems, pump stations and other appurtenances, and for the rehabilitation and repair of existing sanitary sewer systems; and
- b. Procedures and standards for inspecting and testing the installation of new sewers, pumps, and other appurtenances and for rehabilitation and repair projects.
- 6. Overflow and Emergency Response Plan. Each Discharger shall develop and implement an Overflow and Emergency Response Plan that identifies measures to protect public health and the environment. At a minimum, this plan must include the following:
  - a. Proper notification procedures so that the primary responders and regulatory agencies are informed of all SSOs in a timely manner;
  - b. A program to ensure an appropriate response to all overflows;
  - c. Procedures to ensure prompt notification to appropriate regulatory agencies and other potentially affected entities (e.g. health agencies, San Diego Water Board, water suppliers, etc.) of all SSOs that potentially affect public health or reach the waters of the State in accordance with this attachment, section III. All SSOs shall be reported in accordance with this attachment, section III, the California Water Code, other State law, and other applicable San Diego Water Board WDRs or NPDES permit requirements. The SSMP should identify the officials who will receive immediate notification:
  - d. Procedures to ensure that appropriate staff and contractor personnel are aware of and follow the Overflow and Emergency Response Plan and are appropriately trained;
  - e. Procedures to address emergency operations, such as traffic and crowd control and other necessary response activities; and

- f. A program to ensure that all reasonable steps are taken to contain and prevent the discharge of untreated and partially treated wastewater to waters of the United States and to minimize or correct any adverse impact on the environment resulting from the SSOs, including such accelerated or additional monitoring as may be necessary to determine the nature and impact of the discharge.
- 7. **Fats, Oil, and Grease (FOG) Control Program.** The Discharger shall evaluate its service area to determine whether a FOG control program is needed. If a Discharger determines that a FOG program is not needed, the Discharger must provide justification for why it is not needed. If FOG is found to be a problem (e.g., causes or contributes to SSOs), the Discharger must prepare and implement a FOG source control program to reduce the amount of these substances discharged to the sanitary sewer system. This plan shall include the following as appropriate:
  - a. An implementation plan and schedule for a public education outreach program that promotes proper disposal of FOG;
  - A plan and schedule for the disposal of FOG generated within the sanitary sewer system service area. This may include a list of acceptable disposal facilities and/or additional facilities needed to adequately dispose of FOG generated within a sanitary sewer system service area;
  - c. The legal authority to prohibit discharges to the system and identify measures to prevent SSOs and blockages caused by FOG;
  - d. Requirements to install grease removal devices (e.g., traps or interceptors), design standards for the removal devices, maintenance requirements, best management practices (BMP) requirements, record keeping and reporting requirements;
  - e. Authority to inspect grease producing facilities, enforcement authorities, and whether the Discharger has sufficient staff to inspect and enforce the FOG ordinance:
  - f. An identification of sanitary sewer system sections subject to FOG blockages and establishment of a cleaning maintenance schedule for each section; and
  - g. Development and implementation of source control measures for all sources of FOG discharged to the sanitary sewer system for each section identified in section II.K.7.f above.
- 8. **System Evaluation and Capacity Assurance Plan.** The Discharger shall prepare and implement a CIP that will provide hydraulic capacity of key sanitary sewer system elements for dry weather peak flow conditions, as well as the appropriate design storm or wet weather event. At a minimum, the plan must include:
  - a. Evaluation: Actions needed to evaluate those portions of the sanitary sewer system that are experiencing or contributing to an SSO discharge caused by hydraulic deficiency. The evaluation must provide estimates of peak flows (including flows from SSOs that escape from the system) associated with conditions similar to those causing overflow events, estimates of the capacity of key system components, hydraulic deficiencies (including components of the system with limiting capacity) and the major sources that contribute to the peak flows associated with overflow events;
  - b. **Design Criteria:** Where design criteria do not exist or are deficient, undertake the evaluation identified in section II.K.8.a above to establish appropriate design criteria;

- c. Capacity Enhancement Measures: The steps needed to establish a short- and long-term CIP to address identified hydraulic deficiencies, including prioritization, alternatives analysis, and schedules. The CIP may include increases in pipe size, inflow and infiltration reduction programs, increases and redundancy in pumping capacity, and storage facilities. The CIP shall include an implementation schedule and shall identify sources of funding; and
- d. **Schedule**: The Discharger shall develop a schedule of completion dates for all portions of the CIP developed in sections II.K.8.a through II.K.8.c above. This schedule shall be reviewed and updated consistent with the SSMP review and update requirements as described in section II.L below.
- 9. **Monitoring, Measurement, and Program Modifications.** The Discharger shall:
  - a. Maintain relevant information that can be used to establish and prioritize appropriate SSMP activities;
  - b. Monitor the implementation and, where appropriate, measure the effectiveness of each element of the SSMP;
  - c. Assess the success of the preventative maintenance program;
  - d. Update program elements, as appropriate, based on monitoring or performance evaluations; and
  - e. Identify and illustrate SSO trends, including frequency, location, and volume.
- 10. SSM Program Audits. As part of the SSMP, the Discharger shall conduct periodic internal audits, appropriate to the size of the system and the number of SSOs. At a minimum, these audits must occur every two years and a report must be prepared and kept on file. This audit shall focus on evaluating the effectiveness of the SSMP and the Discharger's compliance with the SSMP requirements, including identification of any deficiencies in the SSMP and steps to correct them.
- 11. **Communication Program.** The Discharger shall communicate on a regular basis with the public on the development, implementation, and performance of its SSMP. The communication system shall provide the public the opportunity to provide input to the Discharger as the program is developed and implemented.
- L. Both the SSMP and the Discharger's program to implement the SSMP must be certified by the Discharger to be in compliance with the requirements set forth above. The Discharger shall certify that the SSMP, and subparts thereof, are in compliance with the requirements of this attachment.

In order to complete this certification, the Discharger's authorized representative must complete the certification portion in the Online SSO Database Questionnaire by checking the appropriate milestone box, printing and signing the automated form, and sending the form to:

State Water Resources Control Board
Division of Water Quality
Attn: SSO Program Manager
P.O. Box 100
Sacramento, CA 95812

The SSMP must be updated every five (5) years and must include any significant program changes. Re-certification by the Discharger is required when significant updates to the SSMP

are made. To complete the re-certification process, the Discharger shall enter the data in the Online SSO Database and mail the form to the State Water Board, as described above.

#### III. SSO REPORTING REQUIREMENTS

# A. Summary of monitoring and reporting requirements

1. The following tables defines the SSO spill categories:

**Table H-1. SSO Spill Categories** 

Categories	Definitions
Category 1	Discharges of untreated or partially treated wastewater of <u>any volume</u> resulting from the Discharger's sanitary sewer system failure or flow condition that:
	Reach surface water and/or reach a drainage channel tributary to a surface water; or
	Reach a Municipal Separate Storm Sewer System (MS4) and are not fully captured and returned to the sanitary sewer system or not otherwise captured and disposed of properly. Any volume of wastewater not recovered from the MS4 is considered to have reached surface water unless the storm drain system discharges to a dedicated storm water or groundwater infiltration basin (e.g., infiltration pit, percolation pond).
Category 2	Discharges of untreated or partially treated wastewater of 1,000 gallons or greater resulting from the Discharger's sanitary sewer system failure or flow condition that do not reach surface water, a drainage channel, or a MS4 unless the entire SSO discharged to the storm drain system is fully recovered and disposed of properly.
Category 3	All other discharges of untreated or partially treated wastewater resulting from the Discharger's sanitary sewer system failure or flow condition.
Private Lateral Sewage Discharge (PLSD)	Discharges of untreated or partially treated wastewater resulting from blockages or other problems within a privately-owned sewer lateral connected to the Discharger's sanitary sewer system or from other private sewer assets. PLSDs that the Discharger becomes aware of shall be reported to the California Integrated Water Quality System (CIWQS) Online SSO Database.

2. The following table summarizes the notification, reporting, monitoring, and record keeping requirements.

Table H-2. SSO Notification, Reporting, Monitoring, and Record Keeping Requirements

Element	Requirement	Method
Notification (see section III.B below)	Within two hours of becoming aware of any Category 1 SSO greater than or equal to 1,000 gallons discharged to surface water or spilled in a location where it probably will be discharged to surface water, notify the California Office of Emergency Services (Cal OES) and obtain a notification control number.	Call Cal OES at: (800) 852-7550
Reporting (see section III.C below)	Category 1 SSO: Submit draft report within three business days of becoming aware of the SSO and certify within 15 calendar days of SSO end date.	Enter data into the CIWQS Online SSO Database (http://ciwqs.waterboards.ca.gov/), certified by Discharger's Legally Responsible Official(s).

Water Quality Monitoring	<ul> <li>Category 2 SSO: Submit draft report within 3 business days of becoming aware of the SSO and certify within 15 calendar days of the SSO end date.</li> <li>Category 3 SSO: Submit certified report within 30 calendar days of the end of month in which SSO the occurred.</li> <li>SSO Technical Report: Submit within 45 calendar days after the end date of any Category 1 SSO in which 50,000 gallons or greater are spilled to surface waters.</li> <li>"No Spill" Certification: Certify that no SSOs occurred within 30 calendar days of the end of the month.</li> <li>Collection System Questionnaire: Update and certify every 12 months.</li> <li>Conduct water quality sampling within 48 hours after initial SSO notification for</li> </ul>	Water quality results are required to be uploaded into CIWQS for
(see section III.D below)	Category 1 SSOs in which 50,000 gallons or greater are spilled to surface waters.	Category 1 SSOs in which 50,000 gallons or greater are spilled to surface waters.
Record Keeping (see section III.E below)	<ul> <li>SSO event records.</li> <li>Records documenting SSMP implementation and changes/updates to the SSMP.</li> <li>Records to document Water Quality Monitoring for SSOs of 50,000 gallons or</li> </ul>	Self-maintained records shall be available during inspections or upon request.
	<ul> <li>greater spilled to surface waters.</li> <li>Collection system telemetry records if relied upon to document and/or estimate SSO volume.</li> </ul>	

# B. <u>Notification Requirements</u>

Although California Regional Water Quality Control Board, San Diego Region (San Diego Water Board) and the State Water Resources Control Board (State Water Board) staff do not have duties as first responders, these monitoring and reporting requirements are an appropriate mechanism to ensure that the agencies that have first responder duties are notified in a timely manner in order to protect public health and beneficial uses.

- 1. For any Category 1 SSO greater than or equal to 1,000 gallons that results in a discharge to a surface water or spilled in a location where it probably will be discharged to surface water, either directly or by way of a drainage channel or MS4, the Discharger shall, as soon as possible, but not later than two (2) hours after (A) the Discharger has knowledge of the discharge, (B) notification is possible, and (C) notification can be provided without substantially impeding cleanup or other emergency measures, notify the Cal OES and obtain a notification control number.
- 2. To satisfy notification requirements for each applicable SSO, the Discharger shall provide the information requested by Cal OES before receiving a control number. Spill information requested by Cal OES may include:

- a. Name of person notifying Cal OES and direct return phone number.
- b. Estimated SSO volume discharged (gallons).
- c. If ongoing, estimated SSO discharge rate (gallons per minute).
- d. SSO Incident Description:
  - Brief narrative.
  - ii. On-scene point of contact for additional information (name and cell phone number).
  - iii. Date and time the Discharger became aware of the SSO.
  - Name of sanitary sewer system agency causing the SSO.
  - v. SSO cause (if known).
- e. Indication of whether the SSO has been contained.
- f. Indication of whether surface water is impacted.
- g. Name of surface water impacted by the SSO, if applicable.
- h. Indication of whether a drinking water supply is or may be impacted by the SSO.
- i. Any other known SSO impacts.
- j. SSO incident location (address, city, state, and zip code).
- Following the initial notification to Cal OES and until such time that the Discharger certifies the SSO report in the CIWQS Online SSO Database, the Discharger shall provide updates to Cal OES regarding substantial changes to the estimated volume of untreated or partially treated sewage discharged and any substantial change(s) to known impact(s).

#### C. Reporting Requirements

- CIWQS Online SSO Database Account: The Discharger shall obtain a CIWQS Online SSO Database account and receive a "Username" and "Password" by registering through CIWQS. These accounts allow controlled and secure entry into the CIWQS Online SSO Database.
- 2. **SSO Mandatory Reporting Information:** For reporting purposes, if one SSO event results in multiple appearance points in a sewer system asset, the Discharger shall complete one SSO report in the CIWQS Online SSO Database which includes the GPS coordinates for the location of the SSO appearance point closest to the failure point, blockage or location of the flow condition that caused the SSO, and provide descriptions of the locations of all other discharge points associated with the SSO event.

#### 3. SSO Categories

- a. **Category 1** Discharges of untreated or partially treated wastewater of any volume resulting from the Discharger's sanitary sewer system failure or flow condition that:
  - Reach surface water and/or reach a drainage channel tributary to a surface water: or
  - ii. Reach a MS4 and are not fully captured and returned to the sanitary sewer system or not otherwise captured and disposed of properly. Any volume of wastewater not recovered from the MS4 is considered to have reached surface

water unless the storm drain system discharges to a dedicated storm water or groundwater infiltration basin (e.g., infiltration pit, percolation pond).

- b. Category 2 Discharges of untreated or partially treated wastewater greater than or equal to 1,000 gallons resulting from the Discharger's sanitary sewer system failure or flow condition that does not reach a surface water, a drainage channel, or the MS4 unless the entire SSO volume discharged to the storm drain system is fully recovered and disposed of properly.
- c. **Category 3** All other discharges of untreated or partially treated wastewater resulting from the Discharger's sanitary sewer system failure or flow condition.

# 4. Sanitary Sewer Overflow Reporting to CIWQS - Timeframes

- a. Category 1 and Category 2 SSOs All SSOs that meet the above criteria for Category 1 or Category 2 SSOs shall be reported to the CIWQS Online SSO Database:
  - i. Draft reports for Category 1 and Category 2 SSOs shall be submitted to the CIWQS Online SSO Database within three (3) business days of the Discharger becoming aware of the SSO. Minimum information that shall be reported in a draft Category 1 SSO report shall include all information identified in section III.C.8.a.i below. Minimum information that shall be reported in a Category 2 SSO draft report shall include all information identified in section III.C.8.a.iii below.
  - ii. A final Category 1 or Category 2 SSO report shall be certified through the CIWQS Online SSO Database within 15 calendar days of the end date of the SSO. Minimum information that shall be certified in the final Category 1 SSO report shall include all information identified in section III.C.8.a.ii below. Minimum information that shall be certified in a final Category 2 SSO report shall include all information identified in section III.C.8.a.iv below.
- b. Category 3 SSOs All SSOs that meet the above criteria for Category 3 SSOs shall be reported to the CIWQS Online SSO Database and certified within 30 calendar days after the end of the calendar month in which the SSO occurs (e.g., all Category 3 SSOs occurring in the month of February shall be entered into the database and certified by March 30). Minimum information that shall be certified in a final Category 3 SSO report shall include all information identified in section III.C.8.a.v below.
- c. "No Spill" Certification If there are no SSOs during the calendar month, the Discharger shall either certify, within 30 calendar days after the end of each calendar month, a "No Spill" certification statement in the CIWQS Online SSO Database certifying that there were no SSOs for the designated month.
  - If there are no SSOs during a calendar month but the Discharger reported a PLSD, the Discharger shall still certify a "No Spill" certification statement for that month.
- d. Amended SSO Reports The Discharger may update or add additional information to a certified SSO report within 120 calendar days after the SSO end date by amending the report or by adding an attachment to the SSO report in the CIWQS Online SSO Database. After 120 days, the Discharger may contact the SSO Program Manager to request to amend an SSO report if the Discharger also submits

justification for why the additional information was not available prior to the end of the 120 days.

### 5. SSO Technical Report

The Discharger shall submit an SSO Technical Report in the CIWQS Online SSO Database within 45 calendar days of the SSO end date for any SSO in which 50,000 gallons or greater are spilled to surface waters. This report, which does not preclude the San Diego Water Board from requiring more detailed analyses if requested, shall include at a minimum, the following:

#### a. Causes and Circumstances of the SSO:

- i. Complete and detailed explanation of how and when the SSO was discovered.
- ii. Diagram showing the SSO failure point, appearance point(s), and final destination(s).
- iii. Detailed description of the methodology employed and available data used to calculate the volume of the SSO and, if applicable, the SSO volume recovered.
- iv. Detailed description of the cause(s) of the SSO.
- v. Copies of original field crew records used to document the SSO.
- vi. Historical maintenance records for the failure location.

### b. Discharger's Response to SSO:

- i. Chronological narrative description of all actions taken by the Discharger to terminate the spill.
- ii. Explanation of how the SSMP Overflow Emergency Response Plan was implemented to respond to and mitigate the SSO.
- iii. Final corrective action(s) completed and/or planned to be completed, including a schedule for actions not yet completed.

#### c. Water Quality Monitoring:

- i. Description of all water quality sampling activities conducted including analytical results and evaluation of the results.
- ii. Detailed location map illustrating all water quality sampling points.

# 6. **PLSDs**

Discharges of untreated or partially treated wastewater resulting from blockages or other problems within a privately-owned sewer lateral connected to the Discharger's sanitary sewer system or from other private sanitary sewer system assets shall be reported to the CIWQS Online SSO Database.

a. The Discharger shall also provide notification to Cal OES per section III.B above when a PLSD greater than or equal to 1,000 gallons has or may result in a discharge to surface water. For any PLSD greater than or equal to 1,000 gallons regardless of the spill destination, the Discharger shall also file a spill report as required by Health and Safety Code section 5410 et. seq. and Water Code section 13271, or notify the responsible party that notification and reporting should be completed as specified above and required by State law. b. In the CIWQS Online SSO Database, the Discharger must identify the sewage discharge as occurring and caused by a private sanitary sewer system asset and should identify a responsible party (other than the Discharger), if known. Certification of PLSD reports by Discharger is not required.

## 7. CIWQS Online SSO Database Unavailability

In the event that the CIWQS Online SSO Database is not available, the Discharger shall send an email to <a href="mailto:SanDiego@waterboards.ca.gov">SanDiego@waterboards.ca.gov</a> in accordance with the time schedules identified herein. In such event, the Discharger must also enter all required information into the CIWQS Online SSO Database when the database becomes available.

## 8. Mandatory Information to be Included in CIWQS Online SSO Reporting

The Discharger shall obtain a CIWQS Online SSO Database account and receive a "Username" and "Password" by registering through CIWQS which can be reached at <a href="CIWQS@waterboards.ca.gov">CIWQS@waterboards.ca.gov</a> or by calling (866) 792-4977, M-F, 8 A.M. to 5 P.M. These accounts will allow controlled and secure entry into the CIWQS Online SSO Database. Additionally, within thirty (30) days of initial enrollment and prior to recording SSOs into the CIWQS Online SSO Database, the Discharger must complete a Collection System Questionnaire (Questionnaire). The Questionnaire shall be updated at least once every 12 months.

### a. SSO Reports

At a minimum, the following mandatory information shall be reported prior to finalizing and certifying an SSO report for each category of SSO:

- i. **Draft Category 1 SSOs**: At a minimum, the following mandatory information shall be reported for a draft Category 1 SSO report:
  - (a) SSO Contact Information: Name and telephone number of the Discharger contact person who can answer specific questions about the SSO being reported.
  - (b) SSO Location Name.
  - (c) Location of the SSO by entering GPS coordinates. If a single overflow event results in multiple appearance points, provide GPS coordinates for the appearance point closest to the failure point and describe each additional appearance point in the SSO appearance point explanation field.
  - (d) Whether or not the SSO reached surface water, a drainage channel, or entered and was discharged from a drainage structure.
  - (e) Whether or not the SSO reached a municipal separate storm drain system.
  - (f) Whether or not the total SSO volume that reached a MS4 was fully recovered.
  - (g) Estimate of the SSO volume, inclusive of all discharge point(s).
  - (h) Estimate of the SSO volume that reached surface water, a drainage channel, or was not recovered from a storm drain.
  - (i) Estimate of the SSO volume recovered (if applicable).

- (j) Number of SSO appearance point(s).
- (k) Description and location of SSO appearance point(s). If a single sanitary sewer system failure results in multiple SSO appearance points, each appearance point must be described.
- (I) SSO start date and time.
- (m) Date and time the Discharger was notified of, or self-discovered, the SSO.
- (n) Estimated operator arrival time.
- (o) For spills greater than or equal to 1,000 gallons, the date and time Cal OES was called.
- (p) For spills greater than or equal to 1,000 gallons, the Cal OES control number.
- ii. **Certified Category 1 SSOs:** At a minimum, the following mandatory information shall be reported for a certified Category 1 SSO report, in addition to all fields in section III.C.8.a.i. above:
  - (a) Description of SSO destination(s).
  - (b) SSO end date and time.
  - (c) SSO causes (e.g., mainline blockage, roots, etc.).
  - (d) SSO failure point (e.g., main, lateral, etc.).
  - (e) Whether or not the spill was associated with a storm event.
  - (f) Description of spill corrective action, including steps planned or taken to reduce, eliminate, and prevent reoccurrence of the overflow; and a schedule of major milestones for those steps.
  - (g) Description of spill response activities.
  - (h) Spill response completion date.
  - (i) Whether or not there is an ongoing investigation, the reasons for the investigation and the expected date of completion.
  - (j) Whether or not a beach closure occurred or may have occurred as a result of the SSO.
  - (k) Whether or not health warnings were posted as a result of the SSO.
  - Name of beach(es) closed and/or impacted. If no beach was impacted, not applicable (NA) shall be selected.
  - (m) Name of surface water(s) impacted.
  - (n) If water quality samples were collected, identify parameters the water quality samples were analyzed for. If no samples were taken, NA shall be selected.
  - (o) If water quality samples were taken, identify which regulatory agencies received sample results (if applicable). If no samples were taken, NA shall be selected.

- (p) Description of methodology(ies) and type of data relied upon for estimations of the SSO volume discharged and recovered.
- (q) SSO Certification: Upon SSO Certification, the CIWQS Online SSO Database will issue a final SSO identification (ID) number.
- iii. **Draft Category 2 SSOs:** At a minimum, the following mandatory information shall be reported for a draft Category 2 SSO report: Items 1-14 in section III.C.8.a.i above for Draft Category 1 SSO.
- iv. **Certified Category 2 SSOs:** At a minimum, the following mandatory information shall be reported for a certified Category 2 SSO report: Items 1-14 in section III.C.8.a.i above for Draft Category 1 SSO and Items 1-9, and 17 in section III.C.8.a.ii above for Certified Category 1 SSO.
- v. **Certified Category 3 SSOs:** At a minimum, the following mandatory information shall be reported for a certified Category 3 SSO report: Items 1-14 in section III.C.8.a.i above for Draft Category 1 SSO and Items 1-5, and 17 in section III.C.8.a.ii above for Certified Category 1 SSO.

### b. Reporting SSOs to Other Regulatory Agencies

These reporting requirements do not preclude the Discharger from reporting SSOs to other regulatory agencies pursuant to State law. In addition, these reporting requirements do not replace other San Diego Water Board notification and reporting requirements for SSOs.

### c. Collection System Questionnaire

The required Questionnaire (see section III.C.8 above) provides the San Diego Water Board with site-specific information related to the Discharger's sanitary sewer system. The Discharger shall complete and certify the Questionnaire at least every 12 months to facilitate program implementation, compliance assessment, and enforcement response.

### d. SSMP Availability

The Discharger shall provide the publicly available internet web site address to the CIWQS Online SSO Database where a downloadable copy of the Discharger's approved SSMP, critical supporting documents referenced in the SSMP, and proof of local governing board approval of the SSMP is posted. If all of the SSMP documentation listed in this subsection is not publicly available on the Internet, the Discharger shall comply with the following procedure:

Upload an electronic copy of the Discharger's approved SSMP, critical supporting documents referenced in the SSMP, and proof of local governing board approval of the SSMP to CIWQS, within 30 days of that approval and within 30 days of any subsequent SSMP re-certifications, to the following mailing address:

State Water Resources Control Board
Division of Water Quality
Attn: SSO Program Manager
1001 I Street, 15th Floor, Sacramento, CA 95814

# D. <u>Water Quality Monitoring Requirements:</u>

To comply with section II.E.5 above, the Discharger shall develop and implement an SSO Water Quality Monitoring Program to assess impacts from SSOs to surface waters in which 50,000 gallons or greater are spilled to surface waters. The SSO Water Quality Monitoring Program, shall, at a minimum:

- 1. Contain protocols for water quality monitoring.
- 2. Account for spill travel time in the surface water and scenarios where monitoring may not be possible (e.g. safety, access restrictions, etc.).
- 3. Require water quality analyses for ammonia and bacterial indicators to be performed by an accredited or certified laboratory.
- Require monitoring instruments and devices used to implement the SSO Water Quality
  Monitoring Program to be properly maintained and calibrated, including any records to
  document maintenance and calibration, as necessary, to ensure their continued
  accuracy.
- 5. Within 48 hours of the Discharger becoming aware of the SSO, require water quality sampling for, at a minimum, the following constituents:
  - a. Ammonia
  - b. Appropriate bacterial indicator(s) per the applicable Basin Plan water quality objective or San Diego Water Board direction which may include total and fecal coliform, enterococcus, and e-coli.

### E. Record Keeping Requirements:

The following records shall be maintained by the Discharger for a minimum of five (5) years and shall be made available for review by the San Diego Water Board during an onsite inspection or through an information request:

- 1. General Records: The Discharger shall maintain records to document compliance with all provisions of this attachment (Attachment H, Sanitary Sewer System Requirements) including any required records generated by the Discharger's sanitary sewer system contractor(s).
- 2. SSO Records: The Discharger shall maintain records for each SSO event, including but not limited to:
  - a. Complaint records documenting how the Discharger responded to all notifications of possible or actual SSOs, both during and after business hours, including complaints that do not result in SSOs. Each complaint record shall, at a minimum, include the following information:
    - i. Date, time, and method of notification.
    - ii. Date and time the complainant or informant first noticed the SSO.
    - iii. Narrative description of the complaint, including any information the caller can provide regarding whether or not the complainant or informant reporting the potential SSO knows if the SSO has reached surface waters, drainage channels, or storm drains.
    - iv. Follow-up return contact information for complainant or informant for each complaint received, if not reported anonymously.

- v. Final resolution of the complaint.
- b. Records documenting steps and/or remedial actions undertaken by the Discharger, using all available information, to comply with section II.E above.
- c. Records documenting how all estimate(s) of volume(s) discharged and, if applicable, volume(s) recovered were calculated.
- 3. Records documenting all changes made to the SSMP since its last certification indicating when a subsection(s) of the SSMP was changed and/or updated and who authorized the change or update. These records shall be attached to the SSMP.
- 4. Electronic monitoring records relied upon for documenting SSO events and/or estimating the SSO volume discharged, including, but not limited to records from:
  - a. Supervisory Control and Data Acquisition (SCADA) systems
  - b. Alarm system(s)
  - c. Flow monitoring device(s) or other instrument(s) used to estimate wastewater levels, flow rates, and/or volumes.

### F. <u>Certification</u>

- All information required to be reported into the CIWQS Online SSO Database shall be certified by a person designated as described in section V of the Standard Provisions (Attachment D of this Order). This designated person is also known as a Legally Responsible Official (LRO). The Discharger may have more than one LRO.
- 2. Any designated person (i.e., an LRO) shall be registered with the State Water Board to certify reports in accordance with the CIWQS protocols for reporting.
- 3. Data Submitter (DS): Any Discharger employee or contractor may enter draft data into the CIWQS Online SSO Database on behalf of the Discharger if authorized by the LRO and registered with the State Water Board. However, only LROs may certify reports in CIWQS.
- 4. The Discharger shall maintain continuous coverage by an LRO. Any change of a registered LRO or DS (e.g., retired staff), including deactivation or a change to the LRO's or DS's contact information, shall be submitted by the Discharger to the State Water Board within 30 days of the change by calling (866) 792-4977 or e-mailing help@ciwgs.waterboards.ca.gov.
- A registered designated person (i.e., an LRO) shall certify all required reports under penalty of perjury laws of the State as stated in the CIWQS Online SSO Database at the time of certification.